

Massachusetts Department of Public Health COVID-19 Dashboard - Thursday, November 19, 2020 Weekly COVID-19 Public Health Report

> The Weekly COVID-19 Public Health Report includes enhanced, more granular information to be updated on a weekly, or biweekly basis, including town-by-town case and testing information, cases and deaths in Long Term Care Facilities, updates on nursing facility audit results, and more.





Massachusetts Department of Public Health COVID-19 Dashboard – Thursday, November 19, 2020 Table of Contents

Count and Rate of Confirmed COVID-19 Cases and Tests Performed in MA by City/Town	3
Count and Rate of Confirmed COVID-19 Cases and Tests Performed in MA by County	28
Map of Average Daily Testing Rate (per 100,000, PCR only) for COVID-19 in MA by City/Town Over Last Two Weeks	29
Map of Percent Positivity (PCR only) among Tests Performed for COVID-19 in MA by City/Town Over Last Two Weeks	30
Map of Rate (per 100,000) of New Confirmed COVID-19 Cases in Past 7 Days by Emergency Medical Services (EMS) Region	31
MA Contact Tracing: Total Cases and Contacts and Percentage Outreach Completed	32
MA Contact Tracing: Case and Contact Outreach Outcomes	33
Massachusetts Residents Quarantined due to COVID-19	34
Massachusetts Residents Isolated due to COVID-19	35
COVID Cluster by Exposure Setting Type	36
Daily and Cumulative COVID-19 Cases Associated with Higher Education Testing	39
Daily and Cumulative Total COVID-19 Molecular Tests Associated with Higher Education Testing	
Percent Positive of Molecular Tests in MA Associated with Higher Education Testing and Percent of Confirmed Cases by Date Associated with High	ner
Education Testing	41
Cases and Case Rate by Age Group for Last Two Weeks	
Cases and Case Rate by Sex for Last Two Weeks	
Hospitalizations & Hospitalization Rate by Age Group for Last Two Weeks	44
New Daily Confirmed COVID-19 Hospital Admissions	45
Deaths and Death Rate by Age Group for Last Two Weeks	
Deaths and Death Rate by County for Last Two Weeks	
Deaths by Sex, Previous Hospitalization, & Underlying Conditions	
Cases, Hospitalizations, & Deaths by Race/Ethnicity	
COVID Cases and Facility-Reported Deaths in Long Term Care Facilities	
Long-Term Care Staff Surveillance Testing	
CMS Infection Control Surveys Conducted at Nursing Homes	
COVID Cases in Assisted Living Residences	
PPE Distribution by Recipient Type and Geography	95



Count and Rate of Confirmed COVID-19 Cases and Tests Performed in MA by City/Town, January 1, 2020 – November 18, 2020

City/Town	Total Case Count	Case Count (Last 14 Days)	Average Daily Incidence Rate per 100,000 (Last 14 days) ¹	Relative Change in Case Counts ²	Total Tests	Total Tests (Last 14 days)	Total Positive Tests (Last 14 days)	Percent Positivity (Last 14 days)	Change in Percent Positivity ³
Abington	418	61	23.9	Higher	10666	1317	69	5.24%	Higher
Acton	263	35	10.5	Higher	15894	1857	37	1.99%	Higher
Acushnet	256	45	30.8	Higher	6786	983	50	5.09%	Higher
Adams	54	6	5.2	Higher	4656	670	6	0.90%	Higher
Agawam	806	110	27.6	Higher	23208	3192	130	4.07%	Higher
Alford	<5	0	0	No Change	113	14	0	0%	No Change
Amesbury	285	41	17.6	Higher	10582	1446	46	3.18%	Higher
Amherst	447	124	22.0	Higher	154178	24967	129	0.52%	Higher
Andover	682	181	35.8	Higher	36385	6665	208	3.12%	Higher
Aquinnah	<5	0	0	No Change	280	36	0	0%	No Change
Arlington	508	68	10.6	Higher	40703	5807	81	1.39%	Higher
Ashburnham	73	17	19.3	Higher	4531	754	18	2.39%	Higher
Ashby	43	16	32.8	Higher	1657	250	16	6.40%	Higher
Ashfield	8	0	0	Lower	992	120	0	0%	Lower
Ashland	474	88	31.9	Higher	14467	2235	98	4.38%	Higher



Count and Rate of Confirmed COVID-19 Cases and Tests Performed in MA by City/Town, January 1, 2020 – November 18, 2020

City/Town	Total Case Count	Case Count (Last 14 Days)	Average Daily Incidence Rate per 100,000 (Last 14 days) ¹	Relative Change in Case Counts ²	Total Tests	Total Tests (Last 14 days)	Total Positive Tests (Last 14 days)	Percent Positivity (Last 14 days)	Change in Percent Positivity ³
Athol	139	17	10.1	Lower	8435	1051	21	2.00%	No Change
Attleboro	1290	230	35.3	Higher	27843	3936	251	6.38%	Higher
Auburn	390	71	30.8	Higher	13129	2060	78	3.79%	Higher
Avon	122	20	32.6	Higher	3081	415	21	5.06%	Higher
Ayer	175	11	9.7	Higher	8606	821	11	1.34%	Higher
Barnstable	712	145	23.1	Higher	24187	2885	156	5.41%	Higher
Barre	84	8	10.3	Higher	3274	379	9	2.37%	Higher
Becket	19	<5	8.0	Higher	905	155	2	1.29%	Higher
Bedford	330	15	7.1	Higher	15668	1384	16	1.16%	Higher
Belchertown	199	29	12.9	Higher	13140	2051	35	1.71%	No Change
Bellingham	265	53	21.0	Higher	9424	1357	59	4.35%	Higher
Belmont	344	36	9.4	Higher	24885	3515	43	1.22%	No Change
Berkley	148	25	26.2	Higher	4284	653	30	4.59%	No Change
Berlin	39	10	22.1	Higher	2316	350	10	2.86%	Higher
Bernardston	17	<5	13.8	Higher	1581	203	4	1.97%	Higher



Count and Rate of Confirmed COVID-19 Cases and Tests Performed in MA by City/Town, January 1, 2020 – November 18, 2020

City/Town	Total Case Count	Case Count (Last 14 Days)	Average Daily Incidence Rate per 100,000 (Last 14 days) ¹	Relative Change in Case Counts ²	Total Tests	Total Tests (Last 14 days)	Total Positive Tests (Last 14 days)	Percent Positivity (Last 14 days)	Change in Percent Positivity ³
Beverly	990	151	26.3	Higher	60241	9874	166	1.68%	Higher
Billerica	971	144	23.6	Higher	28580	3987	161	4.04%	Higher
Blackstone	129	32	25.3	Higher	5076	782	33	4.22%	Higher
Blandford	15	<5	11.8	Lower	544	78	2	2.56%	Lower
Bolton	38	12	17.0	Higher	4029	559	21	3.76%	Higher
Boston	24587	3058	31.5	Higher	1335650	205995	3476	1.69%	Higher
Bourne	278	33	11.2	Lower	14336	1863	38	2.04%	No Change
Boxborough	44	9	12.7	Higher	3300	411	9	2.19%	Higher
Boxford	95	15	14.0	Higher	5722	844	18	2.13%	Higher
Boylston	51	13	20.7	Lower	3458	502	14	2.79%	Lower
Braintree	1158	110	19.8	Higher	31871	4584	122	2.66%	Higher
Brewster	131	<5	1.4	Lower	5570	541	3	0.55%	No Change
Bridgewater	551	55	13.7	Higher	26672	3719	60	1.61%	Higher
Brimfield	33	12	23.0	Higher	2021	261	12	4.60%	Higher
Brockton	5910	454	32.7	Higher	81789	9363	527	5.63%	Higher



Count and Rate of Confirmed COVID-19 Cases and Tests Performed in MA by City/Town, January 1, 2020 – November 18, 2020

City/Town	Total Case Count	Case Count (Last 14 Days)	Average Daily Incidence Rate per 100,000 (Last 14 days) ¹	Relative Change in Case Counts ²	Total Tests	Total Tests (Last 14 days)	Total Positive Tests (Last 14 days)	Percent Positivity (Last 14 days)	Change in Percent Positivity ³
Brookfield	39	11	21.3	Higher	2089	256	11	4.30%	Higher
Brookline	676	99	10.9	Higher	76177	11936	112	0.94%	Higher
Buckland	16	0	0	No Change	162	9	0	0%	No Change
Burlington	455	78	20.0	Higher	17944	2390	85	3.56%	Higher
Cambridge	1679	273	17.4	Higher	312540	50947	295	0.58%	Higher
Canton	488	33	10.2	Higher	21003	2604	35	1.34%	Higher
Carlisle	35	<5	4.5	No Change	3238	412	3	0.73%	No Change
Carver	132	24	14.0	No Change	5963	637	26	4.08%	No Change
Charlemont	<5	0	0	No Change	805	104	0	0%	No Change
Charlton	184	40	20.2	Higher	10232	1383	42	3.04%	Higher
Chatham	49	7	8.6	Lower	3247	323	7	2.17%	Lower
Chelmsford	744	126	25.0	Higher	26489	3344	140	4.19%	Higher
Chelsea	4468	358	69.3	Higher	51191	5902	426	7.22%	Higher
Cheshire	11	6	14.6	Higher	1784	268	6	2.24%	Higher
Chester	6	0	0	No Change	565	76	0	0%	No Change



Count and Rate of Confirmed COVID-19 Cases and Tests Performed in MA by City/Town, January 1, 2020 – November 18, 2020

City/Town	Total Case Count	Case Count (Last 14 Days)	Average Daily Incidence Rate per 100,000 (Last 14 days) ¹	Relative Change in Case Counts ²	Total Tests	Total Tests (Last 14 days)	Total Positive Tests (Last 14 days)	Percent Positivity (Last 14 days)	Change in Percent Positivity ³
Chesterfield	10	0	0	Lower	608	72	0	0%	Lower
Chicopee	1212	311	39.2	Higher	38761	6112	358	5.86%	Higher
Chilmark	5	<5	28.2	Higher	1968	205	3	1.46%	Higher
Clarksburg	14	5	21.3	Higher	699	77	5	6.49%	Higher
Clinton	458	79	40.1	Higher	9901	1225	88	7.18%	Higher
Cohasset	61	13	12.6	No Change	4974	822	13	1.58%	Lower
Colrain	5	0	0	No Change	970	123	0	0%	No Change
Concord	308	92	35.1	Higher	19609	2962	95	3.21%	Higher
Conway	<5	0	0	No Change	1227	141	0	0%	No Change
Cummington	7	<5	9.1	No Change	725	85	1	1.18%	No Change
Dalton	48	18	19.9	Higher	3756	713	19	2.66%	Higher
Danvers	987	100	24.9	Higher	24967	3415	112	3.28%	Higher
Dartmouth	889	224	43.1	Higher	28162	4235	253	5.97%	Higher
Dedham	655	52	13.6	Higher	25623	3132	60	1.92%	Higher
Deerfield	32	8	10.8	Higher	13955	2639	8	0.30%	Higher



Count and Rate of Confirmed COVID-19 Cases and Tests Performed in MA by City/Town, January 1, 2020 – November 18, 2020

City/Town	Total Case Count	Case Count (Last 14 Days)	Average Daily Incidence Rate per 100,000 (Last 14 days) ¹	Relative Change in Case Counts ²	Total Tests	Total Tests (Last 14 days)	Total Positive Tests (Last 14 days)	Percent Positivity (Last 14 days)	Change in Percent Positivity ³
Dennis	135	9	4.9	Higher	6552	805	9	1.12%	No Change
Dighton	158	47	42.3	Higher	4573	703	53	7.54%	Higher
Douglas	125	42	31.6	Higher	5013	751	47	6.26%	Higher
Dover	48	7	9.7	Higher	4694	616	8	1.30%	Higher
Dracut	840	141	31.1	Higher	23924	3045	162	5.32%	Higher
Dudley	207	56	32.1	Higher	23224	3518	59	1.68%	Higher
Dunstable	30	14	30.0	Higher	1844	281	15	5.34%	Higher
Duxbury	216	24	11.3	Higher	10963	1194	24	2.01%	Higher
East Bridgewater	282	20	9.6	Higher	8038	959	24	2.50%	Higher
East Brookfield	20	<5	9.5	Higher	1222	156	3	1.92%	Higher
East									
Longmeadow	503	73	30.7	Higher	13815	2267	89	3.93%	Higher
Eastham	25	<5	6.2	Higher	2031	173	4	2.31%	Higher
Easthampton	211	41	18.1	Higher	21966	3369	43	1.28%	Higher
Easton	478	64	19.3	Higher	43400	6344	68	1.07%	Higher



Count and Rate of Confirmed COVID-19 Cases and Tests Performed in MA by City/Town, January 1, 2020 – November 18, 2020

City/Town	Total Case Count	Case Count (Last 14 Days)	Average Daily Incidence Rate per 100,000 (Last 14 days) ¹	Relative Change in Case Counts ²	Total Tests	Total Tests (Last 14 days)	Total Positive Tests (Last 14 days)	Percent Positivity (Last 14 days)	Change in Percent Positivity ³
Edgartown	55	31	54.2	Higher	5542	683	32	4.69%	Higher
Egremont	8	<5	6.7	Higher	559	84	1	1.19%	Higher
Erving	11	<5	10.1	Higher	1279	155	3	1.94%	Higher
Essex	32	<5	3.8	Lower	1889	239	2	0.84%	Lower
Everett	3252	443	65.2	Higher	45931	6368	531	8.34%	Higher
Fairhaven	493	101	45.1	Higher	13987	2198	125	5.69%	Higher
Fall River	4069	1078	86.2	Higher	73076	11807	1285	10.88%	Higher
Falmouth	339	29	6.6	Higher	23267	2465	34	1.38%	Higher
Fitchburg	1510	329	55.8	Higher	31623	4828	373	7.73%	Higher
Florida	<5	0	0	No Change	280	34	0	0%	No Change
Foxborough	283	61	23.9	Higher	22941	2600	63	2.42%	Higher
Framingham	3054	356	34.2	Higher	63257	9328	407	4.36%	Higher
Franklin	376	106	22.3	Higher	19789	2791	116	4.16%	Higher
Freetown	209	46	36.3	Higher	5291	771	49	6.36%	Higher
Gardner	357	67	24.1	Higher	16518	1759	78	4.43%	Higher



Count and Rate of Confirmed COVID-19 Cases and Tests Performed in MA by City/Town, January 1, 2020 – November 18, 2020

City/Town	Total Case Count	Case Count (Last 14 Days)	Average Daily Incidence Rate per 100,000 (Last 14 days) ¹	Relative Change in Case Counts ²	Total Tests	Total Tests (Last 14 days)	Total Positive Tests (Last 14 days)	Percent Positivity (Last 14 days)	Change in Percent Positivity ³
Georgetown	126	22	17.5	Higher	5563	803	26	3.24%	Higher
Gill	<5	<5	4.3	No Change	2413	413	1	0.24%	No Change
Gloucester	460	38	9.6	Higher	18013	1777	44	2.48%	Higher
Goshen	7	<5	12.4	Higher	333	45	2	4.44%	Higher
Gosnold	5	0	0	No Change	111	1	0	0%	No Change
Grafton	218	61	21.7	Higher	15024	2284	62	2.71%	Higher
Granby	85	11	12.9	Higher	4686	698	12	1.72%	Lower
Granville	22	7	32.3	Higher	899	133	8	6.02%	Higher
Great Barrington	89	<5	3.2	Higher	11428	1793	4	0.22%	Higher
Greenfield	260	13	5.4	Higher	13951	1590	15	0.94%	Higher
Groton	84	16	9.8	Higher	10145	1525	18	1.18%	Higher
Groveland	78	15	15.7	Higher	4316	571	17	2.98%	Higher
Hadley	62	7	8.6	Higher	10307	1470	8	0.54%	Higher
Halifax	99	11	10.3	Higher	4218	489	14	2.86%	Higher
Hamilton	67	9	8.7	Lower	4724	658	11	1.67%	Lower



Count and Rate of Confirmed COVID-19 Cases and Tests Performed in MA by City/Town, January 1, 2020 – November 18, 2020

City/Town	Total Case Count	Case Count (Last 14 Days)	Average Daily Incidence Rate per 100,000 (Last 14 days) ¹	Relative Change in Case Counts ²	Total Tests	Total Tests (Last 14 days)	Total Positive Tests (Last 14 days)	Percent Positivity (Last 14 days)	Change in Percent Positivity ³
Hampden	143	28	40.8	Higher	4016	631	33	5.23%	Higher
Hancock	<5	<5	11.1	Higher	117	12	1	8.33%	Higher
Hanover	213	34	16.9	Lower	8503	1068	35	3.28%	Lower
Hanson	200	29	19.2	Higher	6165	730	32	4.38%	Higher
Hardwick	13	<5	6.4	Higher	1464	181	3	1.66%	Higher
Harvard	34	7	7.2	Higher	3814	465	7	1.51%	Higher
Harwich	188	10	5.7	Higher	6961	737	11	1.49%	Lower
Hatfield	40	18	39.7	Higher	2579	393	19	4.83%	Higher
Haverhill	2189	256	27.7	Higher	56769	7534	296	3.93%	Higher
Hawley	0	0	0	No Change	51	5	0	0%	No Change
Heath	0	0	0	No Change	290	41	0	0%	No Change
Hingham	470	40	11.9	Higher	18125	2115	43	2.03%	Higher
Hinsdale	7	<5	6.7	Higher	1242	176	2	1.14%	Higher
Holbrook	299	25	15.8	Higher	7405	971	27	2.78%	Higher
Holden	285	69	25.9	Higher	16139	2209	75	3.40%	Higher



Count and Rate of Confirmed COVID-19 Cases and Tests Performed in MA by City/Town, January 1, 2020 – November 18, 2020

City/Town	Total Case Count	Case Count (Last 14 Days)	Average Daily Incidence Rate per 100,000 (Last 14 days) ¹	Relative Change in Case Counts ²	Total Tests	Total Tests (Last 14 days)	Total Positive Tests (Last 14 days)	Percent Positivity (Last 14 days)	Change in Percent Positivity ³
Holland	17	<5	5.6	Higher	1352	157	2	1.27%	Higher
Holliston	194	31	16.1	Lower	10611	1387	33	2.38%	No Change
Holyoke	1783	304	53.4	Higher	38044	5745	366	6.37%	Higher
Hopedale	94	24	30.4	Higher	4350	597	24	4.02%	Higher
Hopkinton	206	26	11.3	Higher	12819	1636	26	1.59%	Higher
Hubbardston	27	8	12.2	Higher	2780	368	8	2.17%	Higher
Hudson	433	71	24.1	Higher	13940	1940	75	3.87%	Higher
Hull	114	21	15.3	Higher	5622	705	26	3.69%	Higher
Huntington	31	8	26.0	Higher	1352	188	8	4.26%	Higher
Ipswich	148	33	17.6	Higher	8934	1143	41	3.59%	Higher
Kingston	257	22	11.5	Higher	10171	1314	26	1.98%	Higher
Lakeville	159	29	18.2	Higher	6572	947	31	3.27%	Higher
Lancaster	164	33	27.4	Higher	5065	648	35	5.40%	Higher
Lanesborough	20	8	18.9	Higher	1698	289	8	2.77%	Higher
Lawrence	7773	1328	108.1	Higher	89115	13003	1692	13.01%	Higher



Count and Rate of Confirmed COVID-19 Cases and Tests Performed in MA by City/Town, January 1, 2020 – November 18, 2020

City/Town	Total Case Count	Case Count (Last 14 Days)	Average Daily Incidence Rate per 100,000 (Last 14 days) ¹	Relative Change in Case Counts ²	Total Tests	Total Tests (Last 14 days)	Total Positive Tests (Last 14 days)	Percent Positivity (Last 14 days)	Change in Percent Positivity ³
Lee	47	19	23.3	Higher	3356	597	24	4.02%	Higher
Leicester	269	40	25.4	Higher	8906	1140	43	3.77%	Higher
Lenox	43	12	17.7	Higher	3980	629	16	2.54%	Higher
Leominster	1350	358	63.3	Higher	31543	5015	389	7.76%	Higher
Leverett	9	<5	3.5	Lower	2265	331	1	0.30%	Lower
Lexington	409	25	5.2	Higher	23317	3107	27	0.87%	Higher
Leyden	<5	0	0	No Change	114	14	0	0%	No Change
Lincoln	62	6	4.9	No Change	5031	631	6	0.95%	No Change
Littleton	168	16	11.7	Higher	7138	817	17	2.08%	Higher
Longmeadow	343	49	22.7	Higher	13916	2389	56	2.34%	Higher
Lowell	5430	1044	64.2	Higher	98722	13408	1186	8.85%	Higher
Ludlow	336	99	34.1	Higher	14968	2474	126	5.09%	Higher
Lunenburg	167	68	46.6	Higher	6704	1073	71	6.62%	Higher
Lynn	6666	869	61.6	Higher	86206	11253	1028	9.14%	Higher
Lynnfield	235	49	30.2	Higher	9913	1536	55	3.58%	Higher



Count and Rate of Confirmed COVID-19 Cases and Tests Performed in MA by City/Town, January 1, 2020 – November 18, 2020

City/Town	Total Case Count	Case Count (Last 14 Days)	Average Daily Incidence Rate per 100,000 (Last 14 days) ¹	Relative Change in Case Counts ²	Total Tests	Total Tests (Last 14 days)	Total Positive Tests (Last 14 days)	Percent Positivity (Last 14 days)	Change in Percent Positivity ³
Malden	2210	328	34.6	Higher	57407	7994	366	4.58%	Higher
Manchester	39	8	11.7	No Change	3132	507	8	1.58%	Lower
Mansfield	339	46	13.9	Higher	16011	2241	47	2.10%	Higher
Marblehead	353	46	17.3	Higher	14793	2001	51	2.55%	Higher
Marion	91	50	77.7	Higher	8820	2019	58	2.87%	No Change
Marlborough	1660	140	22.9	Higher	35805	4350	169	3.89%	Higher
Marshfield	356	51	14.1	Higher	14511	1783	59	3.31%	Higher
Mashpee	115	15	6.9	Higher	9043	1022	17	1.66%	Higher
Mattapoisett	92	22	27.4	Lower	3729	549	24	4.37%	Lower
Maynard	144	28	19.2	Higher	7711	1000	30	3.00%	Higher
Medfield	112	35	22.2	Higher	9296	1369	35	2.56%	Higher
Medford	1637	189	22.2	Higher	105008	16428	211	1.28%	Higher
Medway	200	21	11.5	Higher	9059	1211	25	2.06%	Higher
Melrose	507	103	25.4	Higher	28489	3841	114	2.97%	Higher
Mendon	74	20	24.7	Higher	3734	521	22	4.22%	Higher



Count and Rate of Confirmed COVID-19 Cases and Tests Performed in MA by City/Town, January 1, 2020 – November 18, 2020

City/Town	Total Case Count	Case Count (Last 14 Days)	Average Daily Incidence Rate per 100,000 (Last 14 days) ¹	Relative Change in Case Counts ²	Total Tests	Total Tests (Last 14 days)	Total Positive Tests (Last 14 days)	Percent Positivity (Last 14 days)	Change in Percent Positivity ³
Merrimac	70	18	20.2	Higher	4210	557	22	3.95%	Higher
Methuen	2151	387	51.3	Higher	44217	6625	466	7.03%	Higher
Middleborough	451	56	14.6	Higher	15271	2001	62	3.10%	Higher
Middlefield	0	0	0	No Change	127	24	0	0%	No Change
Middleton	402	19	13.0	Higher	7811	947	27	2.85%	Higher
Milford	1038	157	38.2	Higher	20893	2542	174	6.85%	Higher
Millbury	339	49	25.6	Higher	9117	1307	53	4.06%	Higher
Millis	94	18	16.3	Higher	5181	699	19	2.72%	Higher
Millville	46	9	17.9	Higher	1659	250	10	4.00%	Higher
Milton	571	74	18.4	Higher	39147	5483	83	1.51%	Higher
Monroe	<5	0	0	No Change	43	4	0	0%	No Change
Monson	110	24	20.4	Higher	5193	796	26	3.27%	Higher
Montague	44	9	7.6	No Change	5807	621	9	1.45%	Higher
Monterey	<5	0	0	No Change	578	66	0	0%	No Change
Montgomery	8	<5	8.1	No Change	149	22	1	4.55%	Lower



Count and Rate of Confirmed COVID-19 Cases and Tests Performed in MA by City/Town, January 1, 2020 – November 18, 2020

City/Town	Total Case Count	Case Count (Last 14 Days)	Average Daily Incidence Rate per 100,000 (Last 14 days) ¹	Relative Change in Case Counts ²	Total Tests	Total Tests (Last 14 days)	Total Positive Tests (Last 14 days)	Percent Positivity (Last 14 days)	Change in Percent Positivity ³
Mount									
Washington	0	0	0	No Change	35	4	0	0%	No Change
Nahant	83	17	37.6	Higher	2907	464	18	3.88%	Higher
Nantucket	262	76	47.6	Higher	9896	1491	79	5.30%	Higher
Natick	615	47	9.3	Higher	29799	4294	60	1.40%	Higher
Needham	482	31	7.6	Lower	30468	4238	37	0.87%	Lower
New Ashford	<5	0	0	Lower	76	6	0	0%	Lower
New Bedford	3941	548	39.2	Higher	67909	8811	644	7.31%	Higher
New Braintree	5	<5	6.7	Higher	505	52	2	3.85%	Higher
New									
Marlborough	9	0	0	No Change	549	77	0	0%	No Change
New Salem	6	<5	14.6	No Change	630	68	2	2.94%	Lower
Newbury	52	18	19.5	Higher	5533	883	21	2.38%	Higher
Newburyport	271	68	27.4	Higher	15773	2307	79	3.42%	Higher
Newton	1283	117	9.1	Higher	161080	26065	130	0.50%	Higher



Count and Rate of Confirmed COVID-19 Cases and Tests Performed in MA by City/Town, January 1, 2020 – November 18, 2020

City/Town	Total Case Count	Case Count (Last 14 Days)	Average Daily Incidence Rate per 100,000 (Last 14 days) ¹	Relative Change in Case Counts ²	Total Tests	Total Tests (Last 14 days)	Total Positive Tests (Last 14 days)	Percent Positivity (Last 14 days)	Change in Percent Positivity ³
Norfolk	336	204	116.6	Lower	9450	2077	208	10.01%	Lower
North Adams	85	12	6.7	Higher	11571	1405	12	0.85%	Higher
North Andover	844	123	29.0	Higher	68087	10529	137	1.30%	Higher
North									
Attleborough	505	76	17.9	Higher	16768	2390	81	3.39%	Higher
North Brookfield	42	8	12.3	Higher	2580	306	8	2.61%	Higher
North Reading	332	55	23.6	Higher	12939	2241	62	2.77%	Higher
Northampton	406	45	11.0	Higher	35860	5002	50	1.00%	Higher
Northborough	339	45	23.7	Higher	12786	1895	55	2.90%	Higher
Northbridge	485	102	40.0	Higher	11788	2054	110	5.36%	Higher
Northfield	8	<5	2.4	Higher	2288	273	1	0.37%	Higher
Norton	321	67	24.0	Higher	39612	5533	71	1.28%	Higher
Norwell	178	18	12.0	Higher	7755	1108	18	1.62%	Higher
Norwood	887	95	22.4	Higher	25004	3530	114	3.23%	Higher
Oak Bluffs	35	19	26.1	Higher	3620	459	19	4.14%	Higher



Count and Rate of Confirmed COVID-19 Cases and Tests Performed in MA by City/Town, January 1, 2020 – November 18, 2020

City/Town	Total Case Count	Case Count (Last 14 Days)	Average Daily Incidence Rate per 100,000 (Last 14 days) ¹	Relative Change in Case Counts ²	Total Tests	Total Tests (Last 14 days)	Total Positive Tests (Last 14 days)	Percent Positivity (Last 14 days)	Change in Percent Positivity ³
Oakham	15	<5	6.7	Higher	1064	135	2	1.48%	Higher
Orange	61	8	7.0	Higher	5147	641	8	1.25%	Higher
Orleans	24	<5	1.3	Higher	2525	232	1	0.43%	Higher
Otis	9	<5	11.4	No Change	672	89	3	3.37%	Lower
Oxford	194	46	23.9	Higher	8152	1099	50	4.55%	Higher
Palmer	151	31	18.7	Higher	7534	1145	39	3.41%	No Change
Paxton	87	20	28.8	Higher	12688	1342	21	1.56%	Higher
Peabody	1753	289	36.9	Higher	43253	6740	325	4.82%	Higher
Pelham	<5	<5	11.6	Higher	554	64	2	3.13%	Higher
Pembroke	215	21	8.0	Higher	9843	1214	26	2.14%	Higher
Pepperell	105	15	8.7	Higher	6051	800	16	2.00%	Higher
Peru	<5	<5	8.6	Higher	225	28	1	3.57%	Higher
Petersham	14	<5	11.3	Lower	758	106	2	1.89%	Lower
Phillipston	19	0	0	No Change	774	92	0	0%	No Change
Pittsfield	485	204	33.2	Higher	28690	4807	209	4.35%	Higher



Count and Rate of Confirmed COVID-19 Cases and Tests Performed in MA by City/Town, January 1, 2020 – November 18, 2020

City/Town	Total Case Count	Case Count (Last 14 Days)	Average Daily Incidence Rate per 100,000 (Last 14 days) ¹	Relative Change in Case Counts ²	Total Tests	Total Tests (Last 14 days)	Total Positive Tests (Last 14 days)	Percent Positivity (Last 14 days)	Change in Percent Positivity ³
Plainfield	<5	<5	22.8	Higher	350	52	2	3.85%	Higher
Plainville	141	23	17.8	Lower	5804	866	27	3.12%	Lower
Plymouth	1089	110	12.5	Higher	37546	4641	122	2.63%	Lower
Plympton	23	6	14.3	Higher	1469	193	6	3.11%	Higher
Princeton	19	6	13.3	Higher	2674	364	6	1.65%	Higher
Provincetown	32	0	0	Lower	2262	141	0	0%	Lower
Quincy	1931	182	12.8	Higher	74069	10147	206	2.03%	Higher
Randolph	1360	130	27.0	Higher	28616	3676	152	4.13%	Higher
Raynham	362	33	15.6	Lower	9844	1301	34	2.61%	Lower
Reading	475	78	20.1	Higher	20297	3172	84	2.65%	Higher
Rehoboth	181	50	28.1	Higher	5952	952	52	5.46%	Higher
Revere	3878	484	56.8	Higher	61400	8660	629	7.26%	Higher
Richmond	12	<5	5.5	Lower	745	89	3	3.37%	Lower
Rochester	71	10	12.6	Higher	3004	427	14	3.28%	Higher
Rockland	481	53	20.9	Higher	10377	1206	63	5.22%	Higher



Count and Rate of Confirmed COVID-19 Cases and Tests Performed in MA by City/Town, January 1, 2020 – November 18, 2020

City/Town	Total Case Count	Case Count (Last 14 Days)	Average Daily Incidence Rate per 100,000 (Last 14 days) ¹	Relative Change in Case Counts ²	Total Tests	Total Tests (Last 14 days)	Total Positive Tests (Last 14 days)	Percent Positivity (Last 14 days)	Change in Percent Positivity ³
Rockport	105	8	8.8	Higher	3901	417	9	2.16%	Higher
Rowe	<5	0	0	No Change	219	23	0	0%	No Change
Rowley	91	8	9.2	Lower	4258	513	11	2.14%	Lower
Royalston	5	0	0	No Change	711	109	0	0%	No Change
Russell	33	<5	15.1	No Change	979	154	4	2.60%	No Change
Rutland	101	18	14.1	Higher	6423	893	19	2.13%	Higher
Salem	1271	262	41.6	Higher	44077	7387	302	4.09%	Higher
Salisbury	126	28	22.6	Higher	5075	740	32	4.32%	Higher
Sandisfield	8	0	0	No Change	750	78	0	0%	No Change
Sandwich	168	24	8.1	Higher	10602	1273	27	2.12%	Lower
Saugus	1102	176	44.1	Higher	25292	3706	205	5.53%	Higher
Savoy	<5	0	0	No Change	289	43	0	0%	No Change
Scituate	309	37	14.6	Higher	11526	1358	37	2.72%	Higher
Seekonk	280	67	34.2	Higher	7077	1102	78	7.08%	Higher
Sharon	254	35	13.7	Higher	13616	1662	36	2.17%	Higher



Count and Rate of Confirmed COVID-19 Cases and Tests Performed in MA by City/Town, January 1, 2020 – November 18, 2020

City/Town	Total Case Count	Case Count (Last 14 Days)	Average Daily Incidence Rate per 100,000 (Last 14 days) ¹	Relative Change in Case Counts ²	Total Tests	Total Tests (Last 14 days)	Total Positive Tests (Last 14 days)	Percent Positivity (Last 14 days)	Change in Percent Positivity ³
Sheffield	27	<5	4.7	Lower	5412	1035	2	0.19%	Lower
Shelburne	15	<5	3.9	Lower	2379	285	4	1.40%	Lower
Sherborn	32	<5	5.7	Higher	3081	419	3	0.72%	Higher
Shirley	287	85	71.2	Higher	6483	817	92	11.26%	Higher
Shrewsbury	640	111	20.1	Higher	30071	4126	121	2.93%	Higher
Shutesbury	<5	<5	4.1	Higher	1482	204	1	0.49%	Higher
Somerset	530	152	58.6	Higher	13032	1938	166	8.57%	Higher
Somerville	1814	281	26.5	Higher	173468	27311	323	1.18%	Higher
South Hadley	274	30	11.9	Higher	17291	2514	36	1.43%	Higher
Southampton	61	11	13.1	Lower	3991	578	14	2.42%	Lower
Southborough	100	7	5.2	Lower	11918	1916	7	0.37%	No Change
Southbridge	359	82	34.9	Higher	10948	1345	87	6.47%	Higher
Southwick	140	44	32.1	Higher	5554	794	45	5.67%	Higher
Spencer	159	33	20.6	Higher	7727	967	34	3.52%	Higher
Springfield	5824	1117	51.1	Higher	128779	19188	1353	7.05%	Higher



Count and Rate of Confirmed COVID-19 Cases and Tests Performed in MA by City/Town, January 1, 2020 – November 18, 2020

City/Town	Total Case Count	Case Count (Last 14 Days)	Average Daily Incidence Rate per 100,000 (Last 14 days) ¹	Relative Change in Case Counts ²	Total Tests	Total Tests (Last 14 days)	Total Positive Tests (Last 14 days)	Percent Positivity (Last 14 days)	Change in Percent Positivity ³
Sterling	187	44	40.0	Higher	7217	879	47	5.35%	Higher
Stockbridge	18	<5	12.6	Higher	1261	197	3	1.52%	Higher
Stoneham	608	88	28.2	Higher	20755	3119	104	3.33%	Higher
Stoughton	843	87	22.5	Higher	20214	2649	97	3.66%	Higher
Stow	60	16	15.8	Higher	5263	714	19	2.66%	Higher
Sturbridge	96	20	13.5	Higher	5827	774	21	2.71%	Higher
Sudbury	274	20	8.0	Higher	14020	1735	22	1.27%	Higher
Sunderland	41	11	21.1	Higher	10413	1635	11	0.67%	Higher
Sutton	130	33	26.3	Higher	6140	912	34	3.73%	Higher
Swampscott	234	29	15.2	Higher	13244	2071	36	1.74%	Higher
Swansea	411	147	65.8	Higher	10492	1893	168	8.87%	Higher
Taunton	1568	191	23.7	Higher	41239	5037	220	4.37%	Higher
Templeton	170	26	20.6	Higher	5457	701	29	4.14%	Higher
Tewksbury	917	141	32.7	Higher	29705	4280	149	3.48%	Higher
Tisbury	77	49	83.9	Higher	7026	984	52	5.28%	Higher



Count and Rate of Confirmed COVID-19 Cases and Tests Performed in MA by City/Town, January 1, 2020 – November 18, 2020

City/Town	Total Case Count	Case Count (Last 14 Days)	Average Daily Incidence Rate per 100,000 (Last 14 days) ¹	Relative Change in Case Counts ²	Total Tests	Total Tests (Last 14 days)	Total Positive Tests (Last 14 days)	Percent Positivity (Last 14 days)	Change in Percent Positivity ³
Tolland	<5	<5	17.2	Higher	83	9	1	11.11%	Higher
Topsfield	141	6	7.4	No Change	5701	704	6	0.85%	No Change
Townsend	104	37	29.0	Higher	5249	708	40	5.65%	Higher
Truro	14	0	0	Lower	1020	86	0	0%	Lower
Tyngsborough	248	55	32.8	Higher	7802	1080	65	6.02%	Higher
Tyringham	<5	0	0	No Change	179	20	0	0%	No Change
Upton	64	16	12.4	Higher	4527	610	16	2.62%	Higher
Uxbridge	230	76	34.8	Lower	8511	1236	80	6.47%	Lower
Wakefield	558	79	20.8	Higher	23204	3172	101	3.18%	Higher
Wales	10	<5	7.5	No Change	841	111	3	2.70%	Higher
Walpole	434	64	17.5	Higher	19428	2550	78	3.06%	Higher
Waltham	1982	204	21.9	Higher	128164	20170	234	1.16%	Higher
Ware	91	25	17.6	Higher	6472	940	26	2.77%	Higher
Wareham	364	51	15.1	Higher	11177	1266	61	4.82%	Higher
Warren	44	9	11.8	Higher	2409	280	9	3.21%	Higher



Count and Rate of Confirmed COVID-19 Cases and Tests Performed in MA by City/Town, January 1, 2020 – November 18, 2020

City/Town	Total Case Count	Case Count (Last 14 Days)	Average Daily Incidence Rate per 100,000 (Last 14 days) ¹	Relative Change in Case Counts ²	Total Tests	Total Tests (Last 14 days)	Total Positive Tests (Last 14 days)	Percent Positivity (Last 14 days)	Change in Percent Positivity ³
Warwick	<5	0	0	Lower	364	37	0	0%	Lower
Washington	<5	0	0	No Change	205	31	0	0%	No Change
Watertown	638	89	19.2	Higher	33153	4875	97	1.99%	Higher
Wayland	163	17	9.2	No Change	11547	1736	24	1.38%	No Change
Webster	459	63	26.2	Higher	14575	1924	76	3.95%	Higher
Wellesley	387	57	13.7	Higher	73325	10772	62	0.58%	Higher
Wellfleet	13	<5	10.4	No Change	1412	128	5	3.91%	Higher
Wendell	0	0	0	No Change	618	73	0	0%	No Change
Wenham	51	9	12.4	Higher	5041	521	9	1.73%	Higher
West Boylston	105	14	12.8	Higher	5516	727	14	1.93%	Higher
West									
Bridgewater	192	11	10.8	Higher	6340	860	13	1.51%	Higher
West Brookfield	40	10	19.3	Higher	3160	285	10	3.51%	Higher
West Newbury	34	7	12.4	Higher	2921	371	8	2.16%	Higher
West Springfield	780	165	40.2	Higher	18872	2930	190	6.48%	Higher



Count and Rate of Confirmed COVID-19 Cases and Tests Performed in MA by City/Town, January 1, 2020 – November 18, 2020

City/Town	Total Case Count	Case Count (Last 14 Days)	Average Daily Incidence Rate per 100,000 (Last 14 days) ¹	Relative Change in Case Counts ²	Total Tests	Total Tests (Last 14 days)	Total Positive Tests (Last 14 days)	Percent Positivity (Last 14 days)	Change in Percent Positivity ³
West									
Stockbridge	10	<5	12.2	Higher	846	118	2	1.69%	Higher
West Tisbury	23	<5	5.0	Lower	2526	302	2	0.66%	Lower
Westborough	494	39	14.9	Higher	15914	2272	43	1.89%	Higher
Westfield	902	151	26.1	Higher	25719	3685	166	4.50%	No Change
Westford	304	51	15.8	Higher	15403	1801	55	3.05%	Higher
Westhampton	14	<5	16.7	Higher	613	97	4	4.12%	Higher
Westminster	85	20	19.5	Lower	5076	723	23	3.18%	No Change
Weston	183	26	16.9	Higher	12471	1623	28	1.73%	Higher
Westport	363	108	46.0	Higher	9902	1434	134	9.34%	Higher
Westwood	244	36	17.5	Higher	12309	1614	40	2.48%	Higher
Weymouth	1174	113	14.4	Higher	35218	4327	137	3.17%	Higher
Whately	11	<5	9.8	Higher	670	103	2	1.94%	Higher
Whitman	327	32	14.7	Lower	8972	1171	44	3.76%	Lower
Wilbraham	377	55	27.0	Higher	18970	3018	64	2.12%	Higher



Count and Rate of Confirmed COVID-19 Cases and Tests Performed in MA by City/Town, January 1, 2020 – November 18, 2020

City/Town	Total Case Count	Case Count (Last 14 Days)	Average Daily Incidence Rate per 100,000 (Last 14 days) ¹	Relative Change in Case Counts ²	Total Tests	Total Tests (Last 14 days)	Total Positive Tests (Last 14 days)	Percent Positivity (Last 14 days)	Change in Percent Positivity ³
Williamsburg	21	<5	8.7	Higher	2728	364	3	0.82%	Higher
Williamstown	106	<5	3.0	No Change	37766	6792	3	0.04%	No Change
Wilmington	532	72	21.0	Higher	15813	2263	82	3.62%	Higher
Winchendon	153	42	27.9	Higher	6042	843	46	5.46%	Higher
Winchester	261	42	13.5	No Change	21131	3131	45	1.44%	No Change
Windsor	<5	<5	8.5	Higher	381	41	1	2.44%	Higher
Winthrop	766	148	56.0	Lower	26986	4658	230	4.94%	No Change
Woburn	1199	238	40.9	Higher	32047	4945	262	5.30%	Higher
Worcester	8445	1014	37.8	Higher	318534	46820	1107	2.36%	Higher
Worthington	6	<5	27.3	Higher	706	93	4	4.30%	Higher
Wrentham	342	41	26.0	Higher	11148	1523	48	3.15%	Higher
Yarmouth	204	46	13.7	Higher	12429	1497	53	3.54%	Higher
Unknown⁴	504	158	*	*	145645	16051	160	*	*
State	189518	28660	29.4	Higher	7484835	1088489	32865	3.05%	Higher

⁴Address information for these cases is currently being obtained.



Massachusetts Department of Public Health COVID-19 Dashboard - Thursday, November 19, 2020 Average Daily Incidence Rate per 100,000 Color Calculations

		Population			
Group	Under 10K	10K-50K	Over 50K		
Grey	Less than or equal to 10 total cases	Less than or equal to 10 total cases	Less than or equal to 15 total cases		
Green	Less than or equal to 15 total cases	<10 avg cases/100k AND >10 total cases	<10 avg cases/100k AND >15 total cases		
Yellow	Less than or equal to 25 total cases	≥10 avg cases/100k OR ≥5% pos rate	≥10 avg cases/100k OR ≥ 4% pos rate		
Red	More than 25 total cases	≥10 avg cases/100k AND ≥5% pos rate	≥10 avg cases/100k AND ≥4% pos rate		

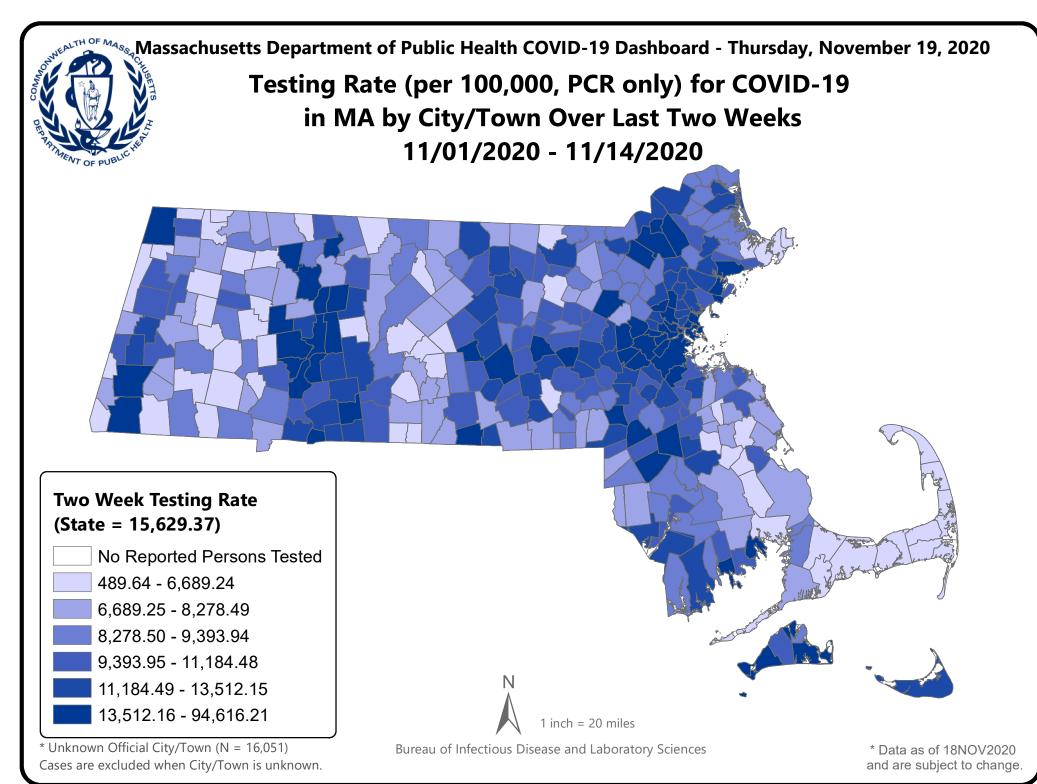
As of 11/5, DPH is using 2019 population estimates derived from a method developed by the University of Massachusetts Donahue Institute. The 2019 estimates are the most currently available data.

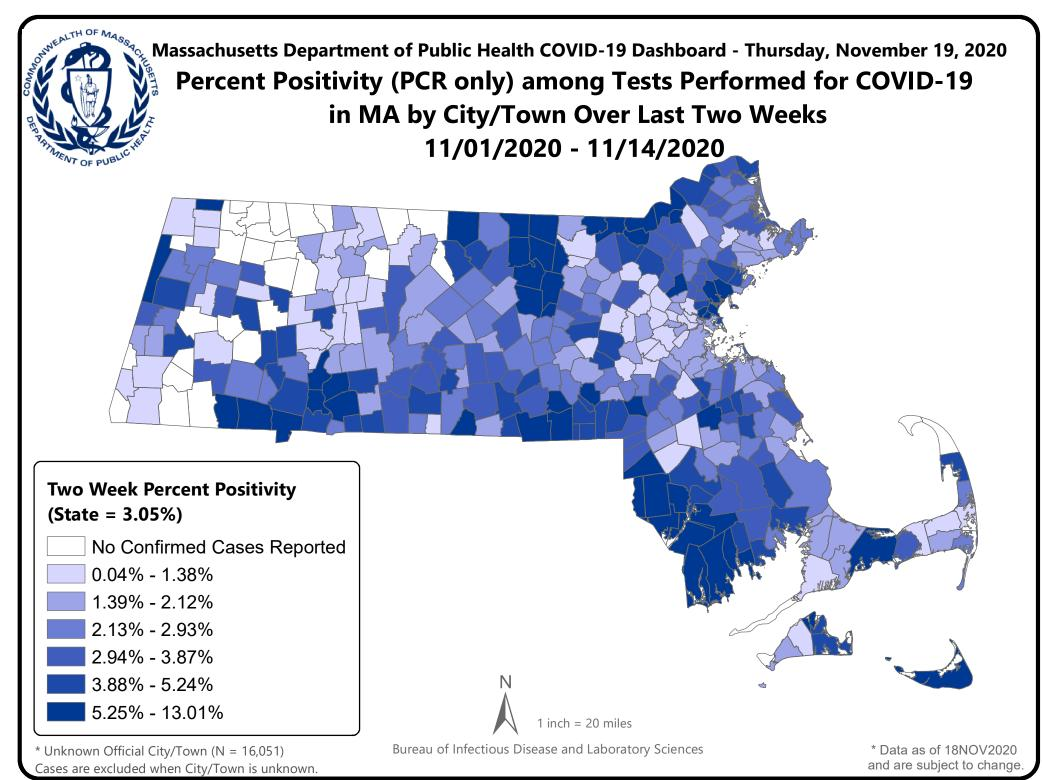
Count and Rate of Confirmed COVID-19 Cases and Tests Performed in MA by County, January 1,

2020 – November 18, 2020

County	Total Case Count	Case Count (Last 14 Days)	Average Daily Incidence Rate per 100,000 (Last 14 days)	Relative Change in Case Counts ¹	Total Tests	Total Tests (Last 14 days)	Total Positive Tests (Last 14 days)	Percent Positivity (Last 14 days)	Change in Percent Positivity ²
Barnstable County	2427	329	10.8	Higher	125444	14171	365	2.58%	Higher
Berkshire County	1151	315	17.8	Higher	124803	20437	333	1.63%	Higher
Bristol County	16791	3345	41.8	Higher	445240	64262	3859	6.01%	Higher
Dukes and Nantucket Counties	465	180	44.6	Higher	30969	4161	187	4.49%	Higher
Essex County	29986	4635	41.5	Higher	742565	108751	5534	5.09%	Higher
Franklin County	562	65	6.5	Higher	70115	9855	70	0.71%	Higher
Hampden County	13558	2592	39.3	Higher	364782	55367	3074	5.55%	Higher
Hampshire County	1979	367	16.0	Higher	278566	43066	398	0.92%	Higher
Middlesex County	39667	5827	25.6	Higher	1873604	277879	6580	2.37%	Higher
Norfolk County	14223	1825	18.2	Higher	648334	90221	2040	2.26%	Higher
Plymouth County	13260	1352	18.3	Higher	353807	44353	1544	3.48%	Higher
Suffolk County	33699	4048	35.7	Higher	1475227	225215	4761	2.11%	Higher
Worcester County	21246	3622	30.8	Higher	805734	114700	3960	3.45%	Higher
Unknown ³	504	158	*	*	145645	16051	160	*	*
State	189518	28660	29.4	Higher	7484835	1088489	32865	3.05%	Higher

Data are current as of 8am on 11/18/2020; ¹Number of new cases occurring over the current two-week period (11/01/2020 – 11/14/2020) compared to the previous two-week period (10/25/2020 – 11/07/2020). **Higher**=number of new cases in the current two-week period higher than the number of new cases during the last two-week period. **Lower**=number of new cases in the current two-week period. No change=number of new cases in current two-week period is equal to the number of new cases during the last two-week period. ²Change in percent positivity compared to the previous week's (11/12/2020) report. No Change= <0.10% difference in the percent positivity. ³Address information for these cases is currently being obtained. DPH calculates rates per 100,000 population using denominators estimated by the University of Massachusetts Donahue Institute using a modified Hamilton-Perry model (Strate S, et al. Small Area Population Estimates for 2011 through 2020, report, Oct 2016.) Please note: Data for these tables are based on information available in the DPH surveillance database at a single point in time. Case counts for specific cities and towns change throughout the day as data cleaning occurs (removal of duplicate reports within the system) and new demographic information (assigning cases to their city or town of residence) is obtained.

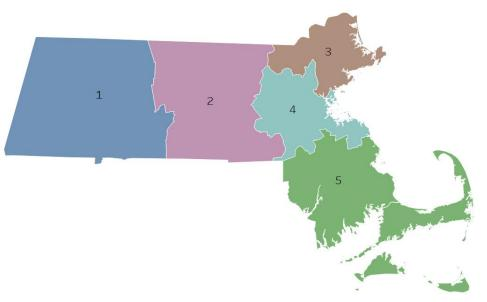




Rate (per 100,000) of New Confirmed COVID-19 Cases in Past 7 Days by Emergency Medical Services (EMS) Region

7 Day Total of New Cases Through November 9, 2020

EMS Region	New Cases Per 100,000
1	199
2	205
3	277
4	158
5	184



Notes

(1) Massachusetts is divided into five geographical EMS regions. For more information, please see https://www.mass.gov/service-details/ems-regions-in-massachusetts.

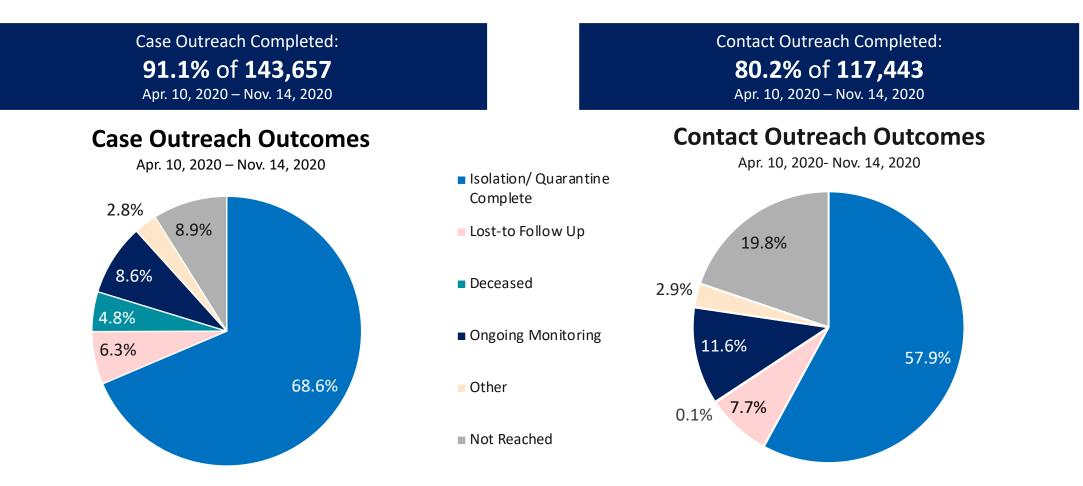
(2) Cases per 100,000 for each EMS region are calculated as the number of new cases within a region divided by that region's population multiplied by 100,000.

(3) Data source: MAVEN and Umass Donahue Institute Population Estimates.

(4) Congregate care testing surveillance guidance requires facilities to take different action if their regional transmission is above or below 40 new cases per 100,000 residents.



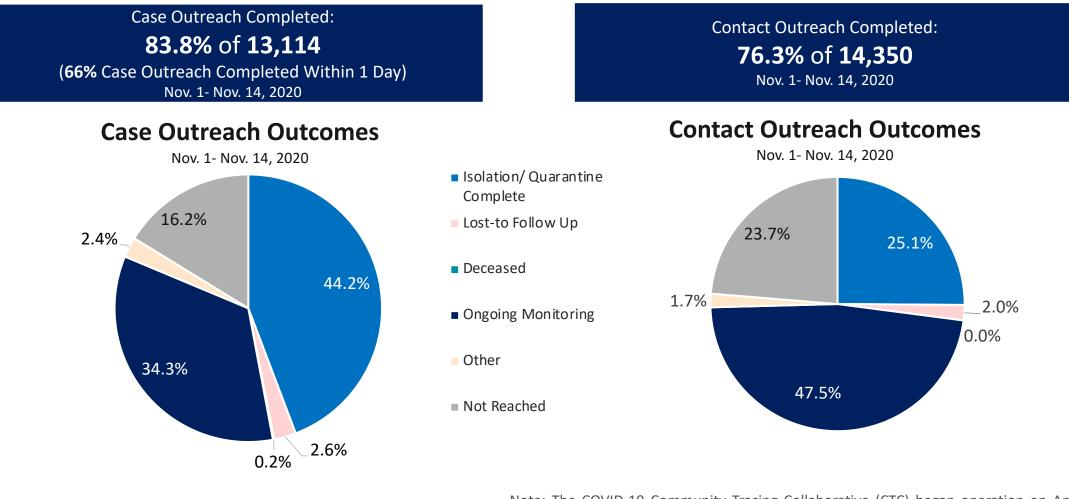
Massachusetts Department of Public Health COVID-19 Dashboard – Thursday, November 19, 2020 MA Contact Tracing: Case and Contact Outreach Outcomes



<u>Note</u>: The COVID-19 Community Tracing Collaborative (CTC) began operation on April 10, 2020. Data in this dashboard reflect the combined contact tracing conducted by Local Health Departments, Massachusetts Department of Public Health (MDPH) and the CTC since that date. Prior to April 10, 2020, all COVID-19 contact tracing in Massachusetts was conducted by Local Health Departments.



Massachusetts Department of Public Health COVID-19 Dashboard – Thursday, November 19, 2020 MA Contact Tracing: Case and Contact Outreach Outcomes for Last Two Weeks



<u>Note</u>: The COVID-19 Community Tracing Collaborative (CTC) began operation on April 10, 2020. Data in this dashboard reflect the combined contact tracing conducted by Local Health Departments, Massachusetts Department of Public Health (MDPH) and the CTC since that date. Prior to April 10, 2020, all COVID-19 contact tracing in Massachusetts was conducted by Local Health Departments.

Total Workforce (Nov. 16, 2020)

2,026



Massachusetts Department of Public Health COVID-19 Dashboard - Thursday, November 19, 2020 Massachusetts Residents Quarantined due to COVID-19

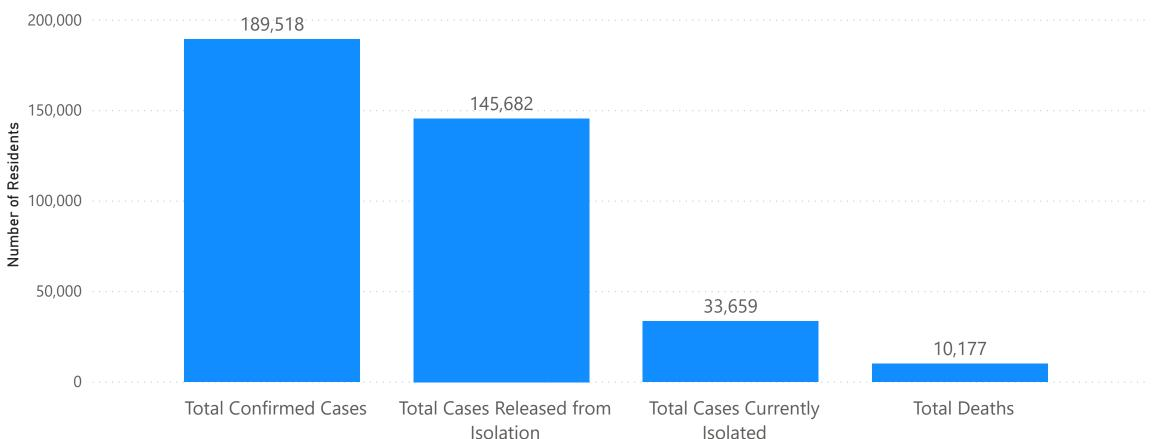
Data are accurate as of 11/17/2020 at 5p.m.

Massachusetts Residents Subject to COVID-19 Quarantine by Current Status as of November 18, 2020	Number of Residents
Total of Individuals who have Completed Monitoring (no longer in Quarantine)	112,228
Total of Individuals Currently Undergoing Monitoring/Under Quarantine	8,187
Total of Individuals Subject to Quarantine	120,415

Learn more about <u>quarantine or self monitoring</u>.



Massachusetts Department of Public Health COVID-19 Dashboard - Thursday, November 19, 2020 **Massachusetts Residents Isolated due to COVID-19**



Status of all Confirmed COVID-19 Cases as of November 18, 2020

NOTE: Individuals who had a confirmed case of COVID-19 and are no longer in isolation are considered for purposes of this report to be recovered. As part of this definition, DPH is counting people as released from isolation after 21 days of illness or 21 days past the date of their test in all settings including nursing homes and state facilities. 35



Massachusetts Department of Public Health COVID-19 Dashboard - Thursday, November 19, 2020 COVID-19 Cluster Categories

Exposure Setting	Includes
24/7 Congregate Settings	Group homes, congregate housing, disabled community housing, halfway houses, sober homes, residential treatment centers, lodging and rooming houses
Child Care	
Colleges and Universities	
Corrections	Jails, prisons, houses of corrections, correctional treatment centers
Hospitals	All hospitals, including inpatient psychiatric, inpatient addiction treatment, chronic disease and rehabilitation
Household	Shared residence – not associated with another cluster
Industrial Settings	Industrial settings including construction and non-food manufacturers, warehouses and distribution centers
K-12 Schools	Boarding schools, public schools, private schools, special education schools
Long Term Care Facilities	
Organized Athletics and Camps	Sports teams, tournaments, and clubs; children's camps
Other	
Other Food Establishments	Food distributors, manufacturers, warehouses, processors, farms, and food pantries
Other Healthcare	Ambulatory mental health services, community health centers, home health, dental, ambulatory care settings, hospice, addiction treatment (non-residential or outpatient), emergency medical services
Other Workplaces	Offices, work-related events, first responders
Places of Worship	
Recreation/Cultural	Gyms, fitness centers, swimming pools, beaches, movie theaters, golfing, boating, casinos
Restaurants and Food Courts	
Retail and Services	Grocery stores, hair salons, barbers, other retail stores
Senior Living	Assisted living facilities, retirement communities, senior housing, rest homes
Shelters	
Social Gatherings	Parties, group gatherings, weddings, funerals, private clubs, yacht clubs
Travel and Lodging	Domestic or international travel, hotels, cruise ships



Massachusetts Department of Public Health COVID-19 Dashboard - Thursday, November 19, 2020 Active COVID-19 Cluster Explanation

Clusters Within Long-Term Care Facilities

- -A confirmed case is defined as a staff or resident with a new positive COVID-19 test result.
- -Confirmed cases are reported by each facility in aggregate, at least once a week, and are assigned to the week in which the data are submitted.
- -A "new" cluster is defined as two or more confirmed cases in a facility that has not reported a confirmed case in the prior 4 weeks.
- -A cluster is deemed closed when a facility has gone two incubation periods (28 days) without reporting a confirmed case among staff or residents.

Household Clusters

- -A household "cluster" is defined as two or more confirmed Massachusetts cases, who reside at the same address with COVID-19 infection within 28 days of each other, and who are not associated with another cluster.
- -The date assigned to each confirmed case's event is that of the first positive lab date.
- -A cluster is deemed closed once two incubation periods (28 days) have passed from the last confirmed case.

All Other Clusters

- -All other "clusters" are defined as two or more confirmed Massachusetts cases with a common exposure.
- -The date assigned to each confirmed case's event is that of the first positive lab date.
- -The date assigned to each contact is that of the date they were linked to the cluster.
- -A cluster is deemed closed once two incubation periods (28 days) have passed from the last confirmed case.



Massachusetts Department of Public Health COVID-19 Dashboard - Thursday, November 19, 2020

Active COVID Clusters by Exposure Setting Type

Exposure	New Clus	sters (Identified 10/	 18 – 11/14)		Clusters (Cluster Id at Not Meeting Crite			Total	
Setting	Clusters	Confirmed Cases	Contacts	Clusters	Confirmed Cases	Contacts	Clusters	Confirmed Cases	Contacts
24/7 Congregate Settings	35	136	66	18	54	18	53	190	84
Child Care	66	159	315	49	23	156	115	182	471
Colleges & Universities	24	116	45	13	15	78	37	131	123
Corrections	6	379	7	6	22	3	12	401	10
Hospitals	9	81	77	16	29	131	25	110	208
Household	6,334	15,980		1,993	1,050		8,327	17,030	
Industrial Settings	28	129	71	35	66	40	63	195	111
K-12 Schools	30	99	192	26	17	66	56	116	258
Long Term Care Facilities	96	639		110	836		206	1,475	
Offices	8	32	9	6	2	0	14	34	9
Organized Athletics/Camps	12	33	158	30	7	75	42	40	233
Other	5	15	11	5	3	16	10	18	27
Other Food Establishments	4	14	3	5	11	16	9	25	19
Other Healthcare	15	76	12	8	4	0	23	80	12
Other Workplaces	8	30	0	8	40	6	16	70	6
Places of Worship	7	104	30	8	0	29	15	104	59
Recreation/Cultural	3	19	32	6	1	4	9	20	36
Restaurants & Food Courts	27	116	64	25	35	21	52	151	85
Retail & Services	10	33	9	13	11	2	23	44	11
Senior Living	16	128	28	23	16	6	39	144	34
Shelters	2	13	25	1	0	0	3	13	25
Social Gatherings	26	134	65	35	28	40	61	162	105
Travel & Lodging	3	15	4	1	0	0	4	15	4
Total	6,774	18,480	1,223	2,440	2,270	707	9,214	20,750	1,930

New Clusters: Clusters with the first case (indicated by the first positive lab result) identified during the four week period 10/18 - 11/14/2020

Ongoing Clusters: Clusters with the first case identified prior to 9/27 that has not met criteria to be closed. Confirmed cases included in ongoing clusters occurred between 10/18 and 11/14 but are associated with a cluster that began prior to 10/18. Close contacts included in ongoing clusters occurred between 10/18 and 11/14 but are associated with a cluster that began prior to 10/18.

Closed Clusters: A cluster is closed after 28 days have passed since the last confirmed case; 16,605 clusters are closed, 80,012 cases are associated with closed clusters

Source of data: Massachusetts Department of Public Health, Bureau of Infectious Disease and Laboratory Sciences. Long Term Care Facility Data from the National Healthcare Safety Network beginning 5/31/2020. All other data from MAVEN and are subject to change. Only clusters consisting of two or more confirmed Massachusetts cases with a common exposure have been included.

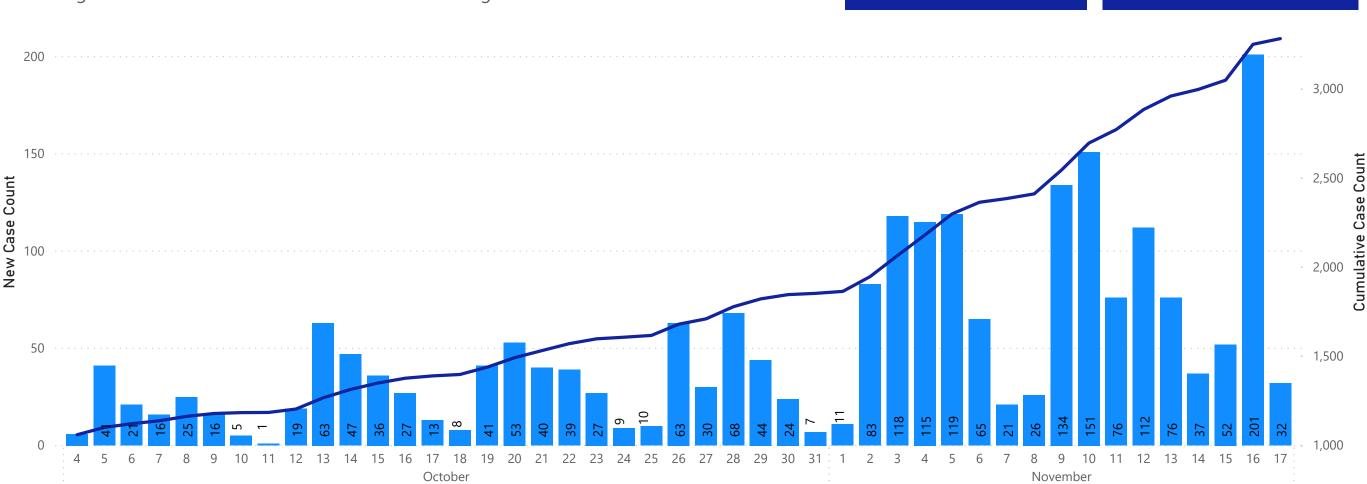


Massachusetts Department of Public Health COVID-19 Dashboard - Thursday, November 19, 2020 Daily and Cumulative COVID-19 Cases Associated with Higher Education Testing (8/15/2020 to 11/17/2020) Mew Confirmed COVID-19 Cases Associated with Higher Education Testing Since Last Week

772

Confirmed COVID-19 Cases Associated with Higher Education Testing by Date Individual Tested

• New Higher Education Confirmed Cases • Cumulative Higher Education Confirmed Cases



Data Sources: COVID-19 Data provided by the Bureau of Infectious Disease and Laboratory Sciences; Tables and Figures created by the Office of Population Health. Note: all data are current as of 8:00am on 11/18/20. Other colleges and universities may also be coordinating or conducting laboratory testing for their students, faculty and staff but not identifying that in the laboratory reports they send to DPH.

3,283



Massachusetts Department of Public Health COVID-19 Dashboard - Thursday, November 19, 2020 Daily and Cumulative Total COVID-19 Molecular Tests Associated with Higher Education Testing Total Molecular Tests New Molecular Tests Associated

(8/15/2020 to 11/17/2020)

Total Molecular Tests
Associated with Higher
Education TestingTotal Positive Molecular Tests
Associated with Higher
Education Testing

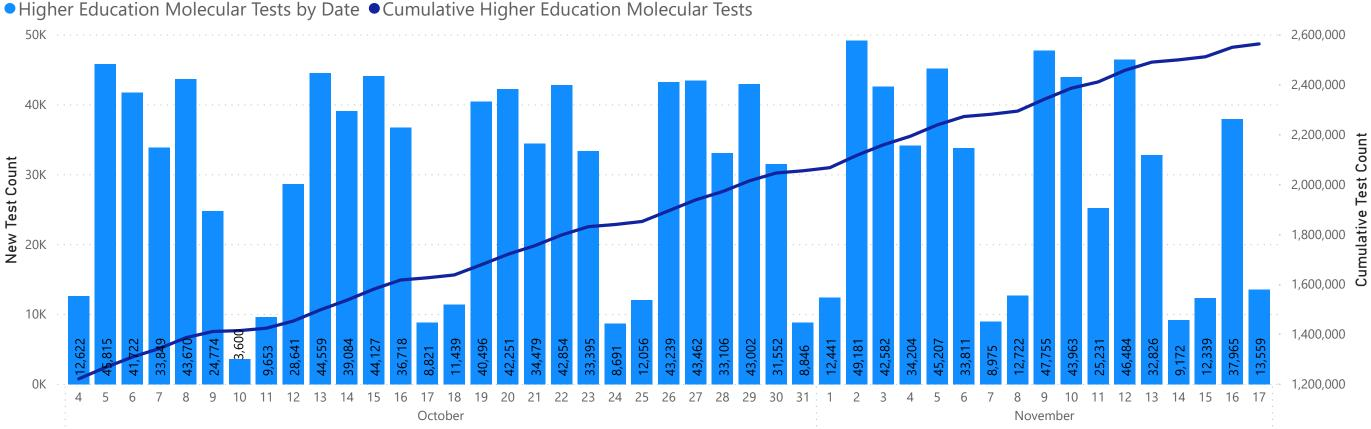
2,564,459

New Molecular Tests Associated with Higher Education Settings Since Last Week

228,926

3,418

Total Molecular COVID-19 Tests Associated with Higher Education Testing by Date of Test



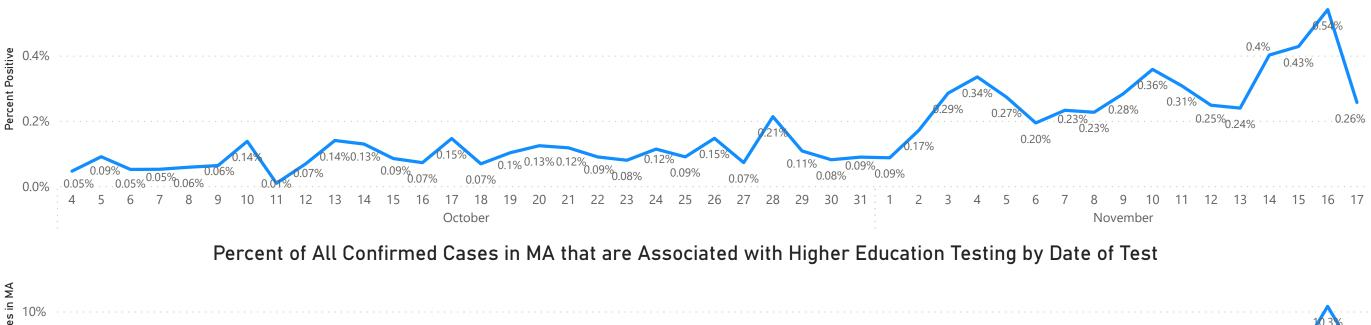
Data Sources: COVID-19 Data provided by the Bureau of Infectious Disease and Laboratory Sciences; Tables and Figures created by the Office of Population Health. Note: all data are current as of 8:00am on 11/18/20. Other colleges and universities may also be coordinating or conducting laboratory testing for their students, faculty and staff but not identifying that in the laboratory reports they send to DPH.

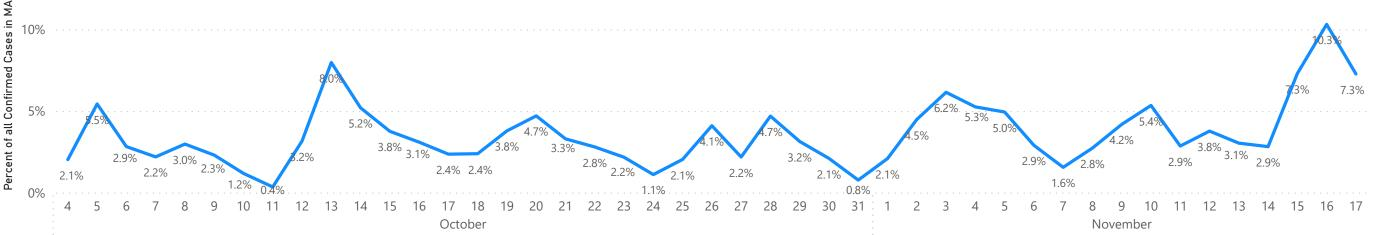


0.6%

Massachusetts Department of Public Health COVID-19 Dashboard - Thursday, November 19, 2020 Percent Positive of Molecular Tests in MA Associated with Higher Education Testing and Percent of Confirmed Cases by Date Associated with Higher Education Testing (8/15/2020 to 11/17/2020)

Percent of Molecular Tests Associated with Higher Education Testing that are Positive by Date of Test





Data Sources: COVID-19 Data provided by the Bureau of Infectious Disease and Laboratory Sciences; Tables and Figures created by the Office of Population Health. Note: all data are current as of 8:00am on 11/18/20 Please refer to previous page for the daily counts of the new molecular tests associated with higher education settings by date of test. Other colleges and universities may also be coordinating or conducting laboratory testing for their students, faculty and staff but not identifying that in the laboratory reports they send to DPH.

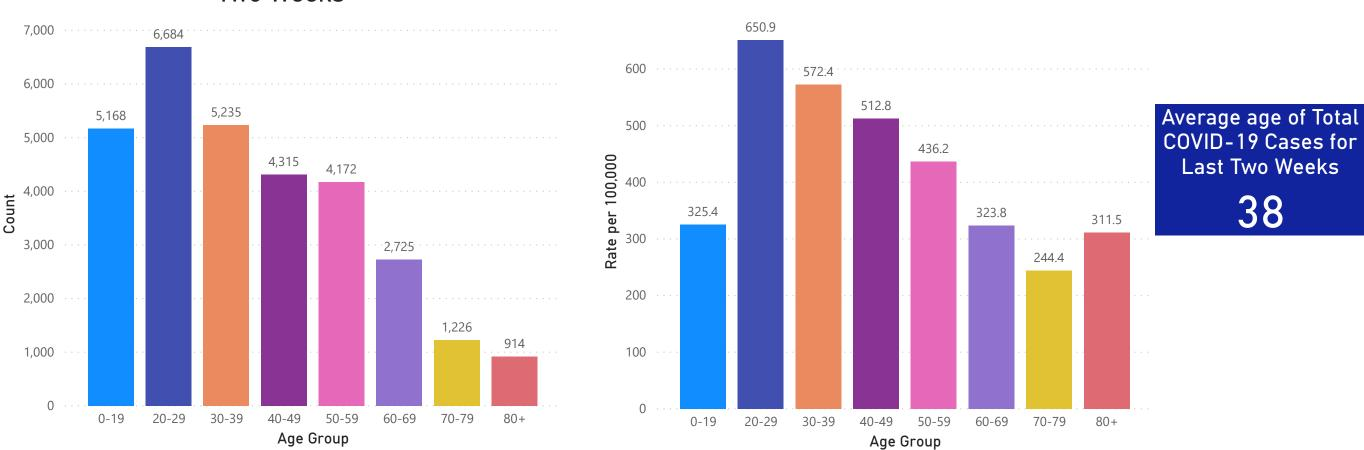


Massachusetts Department of Public Health COVID-19 Dashboard - Thursday, November 19, 2020 Cases and Case Rate by Age Group for Last Two Weeks

Rate (per 100,000) of Total COVID-19 Cases by

Age Group for Last Two Weeks

This data covers 11/1/2020 to 11/14/2020



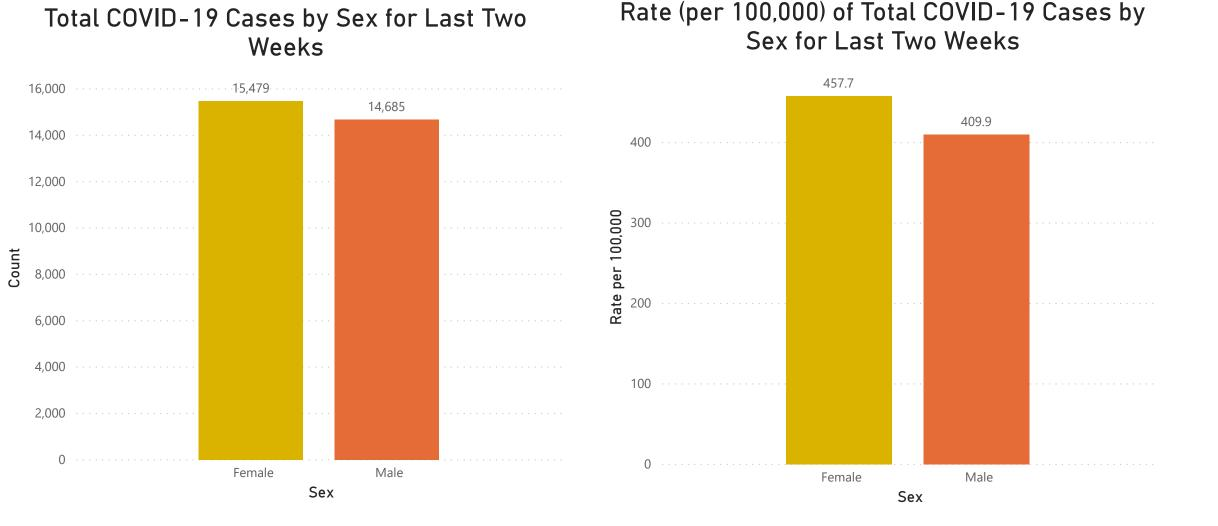
Total COVID-19 Cases by Age Group for Last Two Weeks

Data Sources: COVID-19 Data provided by the Bureau of Infectious Disease and Laboratory Sciences, Population Estimates 2011-2019: Small Area Population Estimates 2011-2020, version 2019; Tables and Figures created by the Office of Population Health. Note: all data are current as of 8:00am on 11/18/20. Includes both probable and confirmed cases.



Massachusetts Department of Public Health COVID-19 Dashboard - Thursday, November 19, 2020 Cases and Case Rate by Sex for Last Two Weeks

This data covers 11/1/2020 to 11/14/2020



Data Sources: COVID-19 Data provided by the Bureau of Infectious Disease and Laboratory Sciences, Population Estimates 2011-2019: Small Area Population Estimates 2011-2020, version 2019; Tables and Figures created by the Office of Population Health. Note: all data are current as of 8:00am on 11/18/20. Includes both probable and confirmed cases.

Massachusetts Department of Public Health COVID-19 Dashboard - Thursday, November 19, 2020

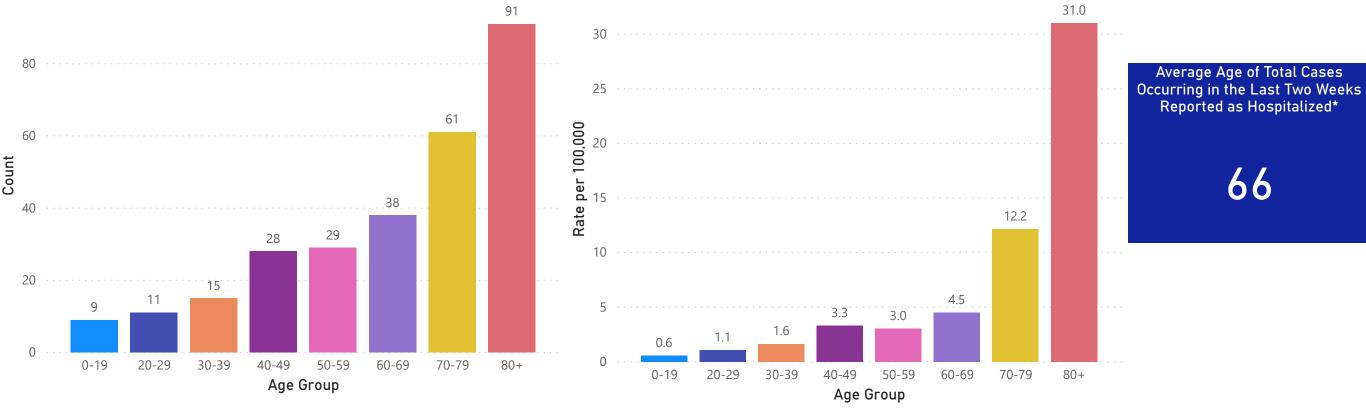


Hospitalizations & Hospitalization Rate by Age Group

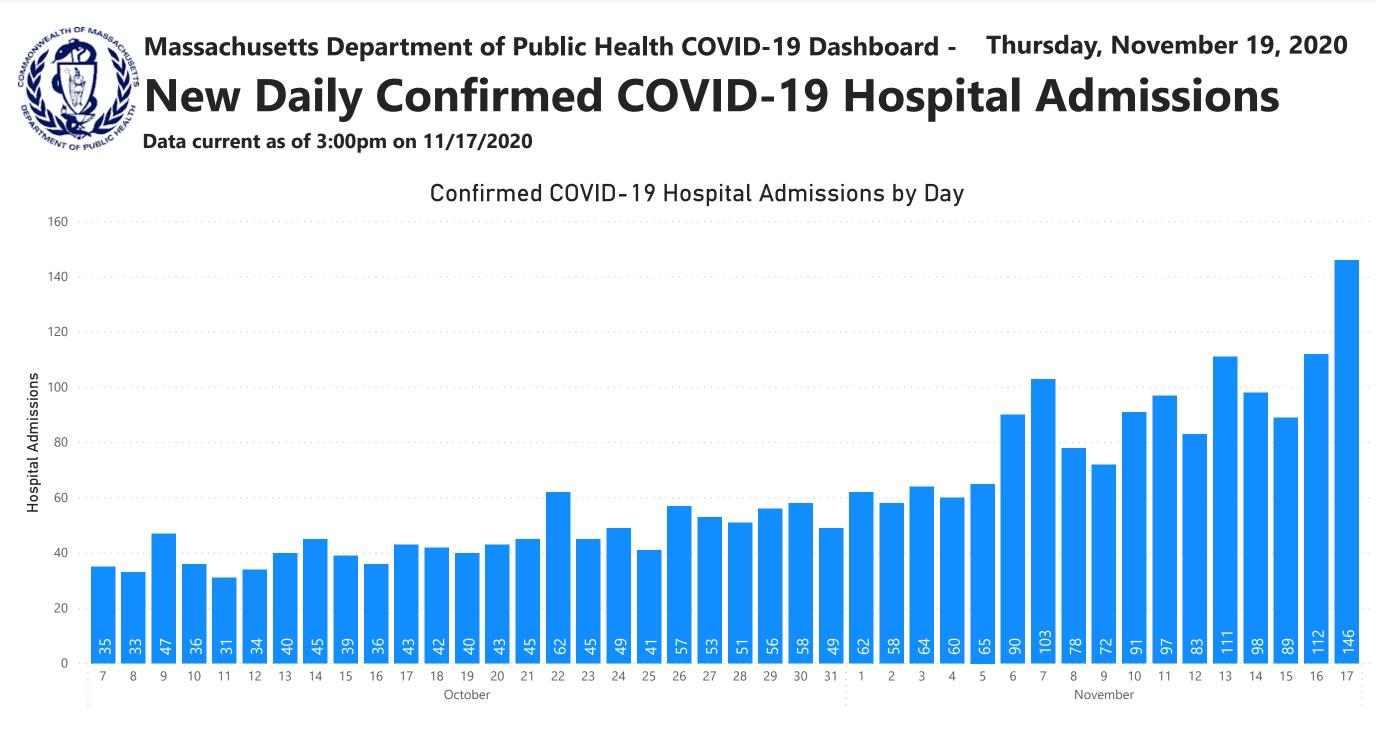
for Last Two Weeks

Total COVID-19 Cases Occurring in the Last Two Weeks who were Reported as Hospitalized* by Age Group This data covers 11/1/2020 to 11/14/2020

Rate (per 100,000) of Total COVID-19 Cases Occurring in the Last Two Weeks who were Reported as Hospitalized* by Age Group



Data Sources: COVID-19 Data provided by the Bureau of Infectious Disease and Laboratory Sciences; Population Estimates 2011-2019: Small Area Population Estimates 2011-2020, version 2019; Tables and Figures created by the Office of Population Health. Notes: all data are current as of 8:00am on 11/18/20; *Hospitalization refers to status at any point in time, not necessarily the current status of the patient, demographic data on hospitalized patients collected retrospectively; analysis does not include all hospitalized patients and may not add up to data totals from hospital surveys. Includes both probable and confirmed cases.



Data Sources: COVID-19 Data provided by the MDPH survey of hospitals (hospital survey data are self-reported); Tables and Figures created by the Office of Population Health. Notes: for purposes of this reporting, "confirmed" are cases with a PCR test.

of the second se

Massachusetts Department of Public Health COVID-19 Dashboard - Thursday, November 19, 2020

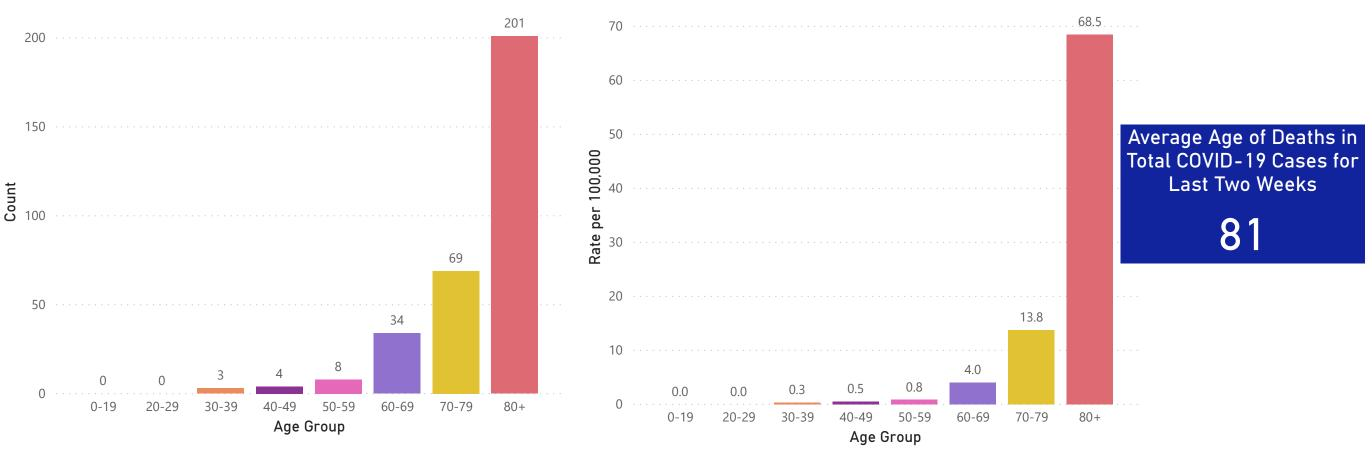
Deaths and Death Rate by Age Group for Last Two

This data covers 11/1/2020 to 11/14/2020

Deaths by Age Group in Total COVID-19 for Last Two Weeks

Weeks

Rate (per 100,000) of Total COVID-19 Deaths by Age Group for Last Two Weeks

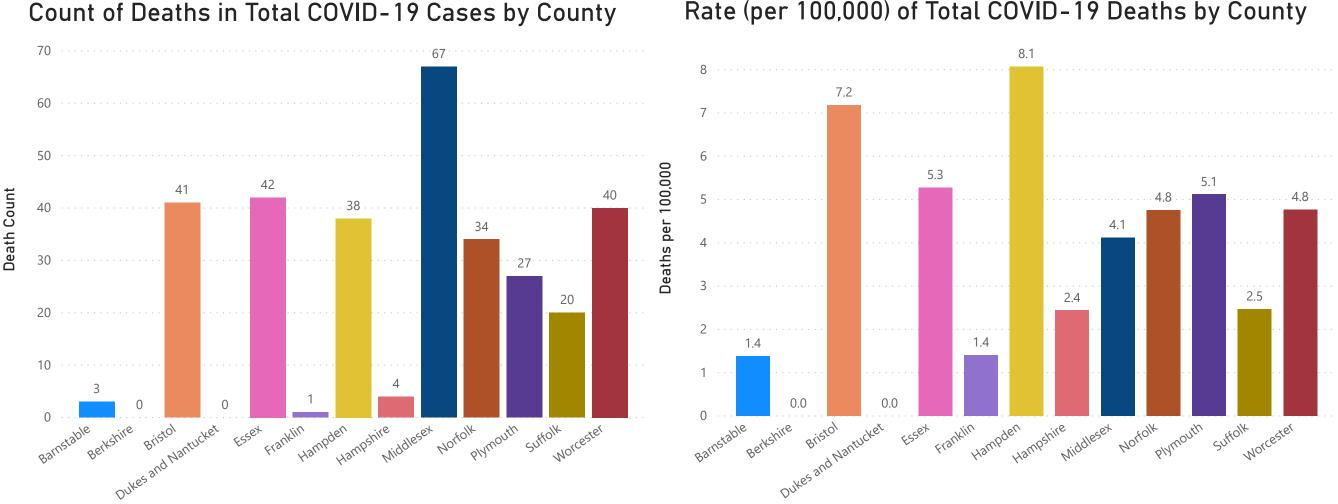


Data Sources: COVID-19 Data provided by the Bureau of Infectious Disease and Laboratory Sciences and the Registry of Vital Records and Statistics; Population Estimates 2011-2018: Small Area Population Estimates 2011-2020, version 2018; Tables and Figures created by the Office of Population Health. Note: all data are current as of 8:00am on 11/18/20. Includes both probable and confirmed cases.



Massachusetts Department of Public Health COVID-19 Dashboard - Thursday, November 19, 2020 **Deaths and Death Rate by County for Last Two Weeks**

This data covers 11/1/2020 to 11/14/2020

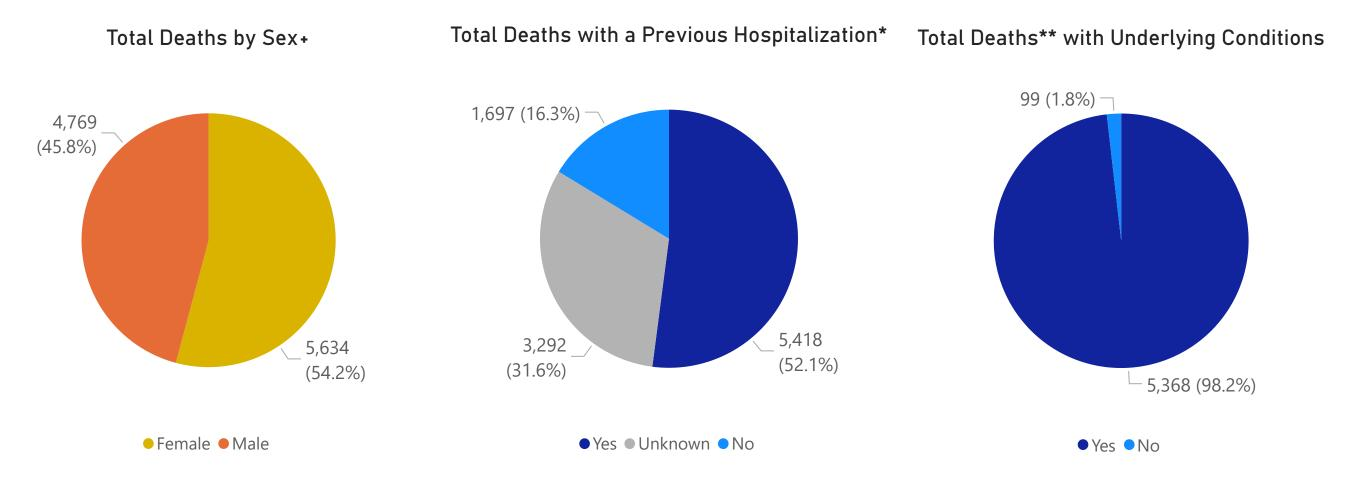


Rate (per 100,000) of Total COVID-19 Deaths by County

Data Sources: COVID-19 Data provided by the Bureau of Infectious Disease and Laboratory Sciences; County Population Estimates 2011-2018: Small Area Population Estimates 2011-2020, version 2018, Massachusetts Department of Public Health, Bureau of Environmental Health; Tables and Figures created by the Office of Population Health. Note: all data are current as of 8:00am on 11/18/20. Includes both probable and confirmed cases.



Massachusetts Department of Public Health COVID-19 Dashboard - Thursday, November 19, 2020 Deaths by Sex, Previous Hospitalization, & Underlying Conditions



Data Sources: COVID-19 Data provided by the Bureau of Infectious Disease and Laboratory Sciences and the Registry of Vital Records and Statistics; Demographic data on hospitalized patients collected retrospectively; analysis does not include all hospitalized patients and may not add up to data totals from hospital survey; Tables and Figures created by the Office of Population Health. Note: all data are current as of 8:00 on 11/18/20. *Hospitalized at any point in time, not necessarily the current status; **Only includes data from deaths following completed investigation, figures are updates as additional investigations are completed; + Excludes unknown values. Includes both probable and confirmed cases.



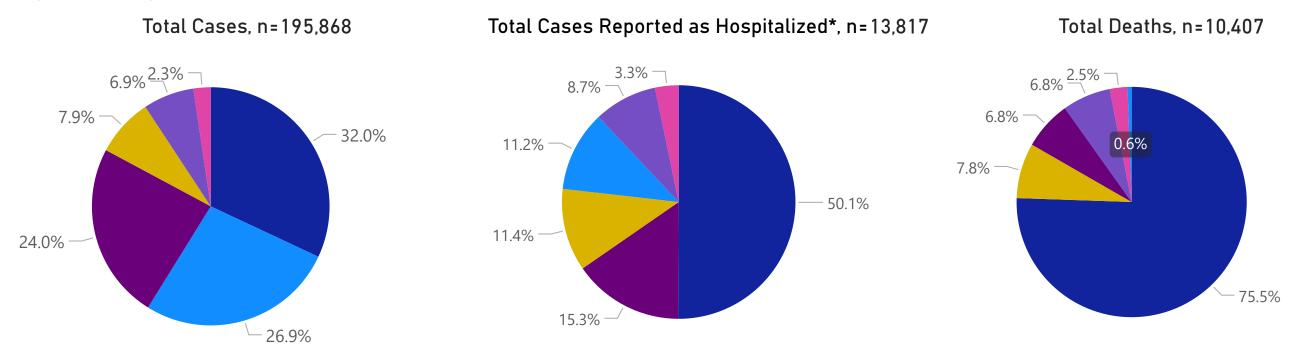
Massachusetts Department of Public Health COVID-19 Dashboard - Thursday, November 19, 2020 Cases, Hospitalizations, & Deaths by Race/Ethnicity

Data current as of 8:00am on 11/18/2020

The following caveats apply to these data:

1. Information on race and ethnicity is collected and reported by laboratories, healthcare providers and local boards of health and may or may not reflect self-report by the individual case. 2. If no information is provided by any reporter on a case's race or ethnicity, DPH classifies it as missing. 3. A classification of unknown indicates the reporter did not know the race and ethnicity of the individual, the individual refused to provide information, or that the originating system does not capture the information. 4. Other indicates multiple races or that the originating system does not capture the information.

Note: COVID-19 testing is currently conducted by dozens of private labs, hospitals, and other partners and the Department of Public Health is working with these organizations to improve data reporting by race and ethnicity, to better understand where, and on whom, the burden of illness is falling so the Commonwealth can respond more effectively. On 4/8, the Commissioner of Public Health issued an Order related to collecting complete demographic information for all confirmed and suspected COVID-19 patients.



● Asian Non-Hispanic ● Black/African American Non-Hispanic ● Hispanic ● Other Non-Hispanic ● Unknown/Missing ● White Non-Hispanic

Data Sources: COVID-19 Data provided by the Bureau of Infectious Disease and Laboratory Sciences and the Registry of Vital Records and Statistics; Tables and Figures created by the Office of Population Health. Note: all data are current as of 8:00 on 11/18/20. *Hospitalization refers to status at any point in time, not necessarily the current status of the patient/demographic data on hospitalized patients collected retrospectively; analysis does not include all hospitalized patients and may not add up to data totals from hospital surveys. Includes both probable and confirmed cases.



Massachusetts Department of Public Health COVID-19 Dashboard - Thursday, November 19, 2020 **COVID Cases and Facility-Reported Deaths in Long Term Care Facilities (1/8)** Cumulative data collected as of 11/17/2020

Facility	County	Total licensed beds	Number of Cases*	COVID-19 Deaths**	Facility	County	Total licensed beds	Number of Cases*	COVID- 19 Deaths**
		120	20	10			1.40	20	15
16 ACRES HEALTHCARE CENTER	HAMPDEN	120	> 30	16	BEAR MOUNTAIN AT SUDBURY	MIDDLESEX	142	> 30	15
ABERJONA NURSING CENTER INC	MIDDLESEX	123	> 30	6	BEAR MOUNTAIN AT WEST SPRINGFIELD	HAMPDEN	168	> 30	16
ACADEMYMANOR	ESSEX	174	> 30	25	BEAR MOUNTAIN AT WORCESTER	WORCESTER	173	> 30	14
ADVINIA CARE AT PROVINCETOWN	BARNSTABLE	41	1-10	0	BEAUMONT AT UNIVERSITY CAMPUS	WORCESTER	164	> 30	35
ADVINIA CARE AT WILMINGTON	MIDDLESEX	142	> 30	31	BEAUMONT REHAB & SKILLED NURSING CTR - NATICK	MIDDLESEX	53	> 30	10
ADVOCATE HEALTHCARE OF EAST BOSTON LLC	SUFFOLK	190	> 30	17	BEAUMONT REHAB & SKILLED NURSING CTR - NORTHBORO	WORCESTER	96	> 30	32
AGAWAM HEALTHCARE	HAMPDEN	176	> 30	27	BEAUMONT REHAB & SKILLED NURSING CTR - NORTHBRIDGE	WORCESTER	154	> 30	39
ALDEN COURT NURSING CARE & REHABILITATION CENTER	BRISTOL	142	> 30	9	BEAUMONT REHAB & SKILLED NURSING CTR - WESTBORO	WORCESTER	152	>30	31
ALLIANCE HEALTH AT ABBOTT	ESSEX	55	11-30	1-4	BEAVEN KELLY HOME	HAMPDEN	57	0	0
ALLIANCE HEALTH AT BALDWINVILLE	WORCESTER	94	> 30	15	BELMONT MANOR NURSING HOME IN	MIDDLESEX	156	> 30	56
ALLIANCE HEALTH AT BRAINTREE	NORFOLK	101	> 30	23	BELVIDERE HEALTHCARE CENTER	MIDDLESEX	115	> 30	12
ALLIANCE HEALTH AT DEVEREUX	ESSEX	64	> 30	18	BENCHMARK SNR LIVING AT THE COMMONS IN LINCOLN SNF	MIDDLESEX	32	11-30	0
ALLIANCE HEALTH AT MARIE ESTHER	MIDDLESEX	78	1-10	0	BENJAMIN HEALTHCARE CENTER	SUFFOLK	205	> 30	20
ALLIANCE HEALTH AT MARINA BAY	NORFOLK	167	> 30	33	BERKELEY RETIREMENT HOMETHE	ESSEX	44	0	0
ALLIANCE HEALTH AT ROSEWOOD	ESSEX	135	> 30	23	BERKSHIRE PLACE	BERKSHIRE	54	0	0
ALLIANCE HEALTH AT WEST ACRES	PLYMOUTH	130	> 30	37	BERKSHIRE REHABILITATION & SKILLED CARE CENTER	BERKSHIRE	57	1-10	0
ANN'S REST HOME	SUFFOLK	13	0	0	BETHANY SKILLED NURSING FACILITY	MIDDLESEX	169	> 30	19
APPLE VALLEY CENTER	MIDDLESEX	123	> 30	1-4	BLAIRE HOUSE OF MILFORD	WORCESTER	73	>30	17
APPLEWOOD-A HOME FOR ELDERS	WORCESTER	32	0	0	BLAIRE HOUSE OF TEWKSBURY	MIDDLESEX	131	> 30	23
ARMENIAN NURSING & REHABILITATION CENTER	SUFFOLK	83	> 30	30	BLAIRE HOUSE OF WORCESTER	WORCESTER	75	> 30	27
ARNOLD HOUSE INC	MIDDLESEX	22	11-30	0	BLUE HILLS HEALTH AND REHABILITATION CENTER	NORFOLK	92	> 30	15
ATTLEBORO HEALTHCARE	BRISTOL	120	> 30	15	BLUEBERRY HILL REHABILITATION AND HEALTHCARE CTR	ESSEX	132	> 30	24
BAKER-KATZ SKILLED NURSING AND REHABILITATION CTR	ESSEX	77	> 30	14	BOSTON HOME INC (THE)	SUFFOLK	96	> 30	1-4
BAYPATH AT DUXBURY NURSING & REHABILITATION CTR	PLYMOUTH	120	> 30	18	BOSTONIAN NURSING CARE & REHABILITATION CTR THE	SUFFOLK	121	11-30	10
BAYPOINTE REHAB CENTER	PLYMOUTH	169	> 30	42	BOURNE MANOR EXTENDED CARE FACILITY	BARNSTABLE	142	1-10	0
BEAR HILL HEALTHCARE AND REHABILITATION CENTER	MIDDLESEX	169	> 30	27	BRAINTREE MANOR HEALTHCARE	NORFOLK	177	> 30	14
BEAR MOUNTAIN AT ANDOVER	ESSEX	135	> 30	13	BRANDON WOODS OF DARTMOUTH	BRISTOL	118	> 30	22
BEAR MOUNTAIN AT READING	MIDDLESEX	123	> 30	32	BRANDON WOODS OF NEW BEDFORD	BRISTOL	135	>30	7



Massachusetts Department of Public Health COVID-19 Dashboard - Thursday, November 19, 2020

COVID Cases and Facility-Reported Deaths in Long Term Care Facilities (2/8)

Cumulative data collected as of 11/17/2020

Facility	County	Total licensed	Number of	COVID-19 Deaths**	Facility	County	Total licensed	Number of	COVID- 19
		beds	Cases*				beds	Cases*	Deaths**
BRENTWOOD REHABILITATION AND HEALTHCARE CTR (THE)	ESSEX	159	> 30	25	CARE ONE AT NEW BEDFORD	BRISTOL	154	> 30	34
BRIARWOOD REHABILITATION & HEALTHCARE CENTER	NORFOLK	120	> 30	31	CARE ONE AT NEWTON	MIDDLESEX	202	>30	34
BRIDGEWATER NURSING HOME	PLYMOUTH	43	0	0	CARE ONE AT NORTHAMPTON	HAMPSHIRE	125	> 30	22
BRIGHAM HEALTH AND REHABILITATION CENTER	ESSEX	64	1-10	0	CARE ONE AT PEABODY	ESSEX	150	>30	27
BRIGHTON HOUSE REHABILITATION & NURSING CENTER	SUFFOLK	78	> 30	18	CARE ONE AT RANDOLPH	NORFOLK	168	>30	41
BROCKTON HEALTH CENTER	PLYMOUTH	123	> 30	21	CARE ONE AT REDSTONE	HAMPDEN	254	>30	15
BROOK HAVEN ASSISTED LIVING LLC	WORCESTER	34	0	0	CARE ONE AT WEYMOUTH	NORFOLK	154	>30	28
BROOKHAVEN AT LEXINGTON	MIDDLESEX	49	11-30	1-4	CARE ONE AT WILMINGTON	MIDDLESEX	132	>30	36
BROOKHOUSE HOME FOR AGED WOMEN IN S	ESSEX	36	1-10	0	CARLETON-WILLARD VILLAGE RETIREMENT & NURSING CTR	MIDDLESEX	179	>30	14
BROOKSIDE REHABILITATION AND HEALTHCARE CENTER	WORCESTER	81	1-10	0	CARLYLE HOUSE	MIDDLESEX	55	>30	14
BRUSH HILL CARE CENTER	NORFOLK	160	> 30	5	CARVALHO GROVE HEALTH AND REHABILITATION CENTER	BRISTOL	112	>30	16
BUCKLEY-GREENFIELD HEALTHCARE CENTER	FRANKLIN	120	> 30	26	CASA DE RAMANA REHABILITATION CENTER	MIDDLESEX	124	>30	9
BURGOYNE REST HOME	SUFFOLK	11	0	0	CATHOLIC MEMORIAL HOME	BRISTOL	300	>30	1-4
CALDWELL HOME - EXTENDED CARE	WORCESTER	28	0	0	CEDAR VIEW REHABILITATION AND HEALTHCARE CENTER	ESSEX	106	>30	25
CAMBRIDGE REHABILITATION & NURSING CENTER	MIDDLESEX	83	> 30	21	CEDARWOOD GARDENS	NORFOLK	82	1-10	1-4
CAMPION HEALTH & WELLNESS INC	MIDDLESEX	70	11-30	0	CENTER FOR EXTENDED CARE AT AMHERST	HAMPSHIRE	134	>30	24
CAPE HERITAGE REHABILITATION & HEALTH CARE CENTER	BARNSTABLE	123	1-10	0	CHAPIN CENTER	HAMPDEN	160	>30	28
CAPE REGENCY REHABILITATION & HEALTH CARE CENTER	BARNSTABLE	120	> 30	17	CHARLENE MANOR EXTENDED CARE FACILITY	FRANKLIN	123	>30	13
CAPE WINDS REST HOME OF HYANNIS	BARNSTABLE	37	0	0	CHARLTON MANOR REST HOME	WORCESTER	32	0	0
CAPE WINDS REST HOME OF SANDWICH	BARNSTABLE	20	0	0	CHESTNUT HILL OF EAST LONGMEADOW	HAMPDEN	135	1-10	0
CARDIGAN NURSING & REHABILITATION CENTER	PLYMOUTH	65	11-30	10	CHESTNUT WOODS REHABILITATION AND HEALTHCARE CTR	ESSEX	88	>30	19
CARE ONE AT BROOKLINE	NORFOLK	120	> 30	28	CHETWYNDE HEALTHCARE	MIDDLESEX	75	>30	17
CARE ONE AT CONCORD	MIDDLESEX	135	> 30	26	CHICOPEE REHABILITATION AND NURSING CENTER	HAMPDEN	68	>30	7
CARE ONE AT ESSEX PARK	ESSEX	202	>30	33	CHILTON HOUSE REST HOME (THE)	PLYMOUTH	36	0	0
CARE ONE AT HOLYOKE	HAMPDEN	164	> 30	20	CHRISTOPHER HOUSE OF WORCESTER	WORCESTER	156	>30	23
CARE ONE AT LEXINGTON	MIDDLESEX	211	> 30	24	CLIFTON REHABILITATION NURSING CENTER	BRISTOL	142	> 30	7
CARE ONE AT LOWELL	MIDDLESEX	160	>30	20	COLEMAN HOUSE	WORCESTER	45	>30	17
CARE ONE AT MILLBURY	WORCESTER	154	> 30	28	COLONY CENTER FOR HEALTH & REHABILITATION	PLYMOUTH	92	> 30	22



Massachusetts Department of Public Health COVID-19 Dashboard - Thursday, November 19, 2020 COVID Cases and Facility-Reported Deaths in Long Term Care Facilities (3/8)

Cumulative data co	llected as of 11/17/2020
--------------------	--------------------------

Facility	County	Total licensed beds	Number of Cases*	COVID-19 Deaths**	Facility	County	Total licensed beds	Number of Cases*	COVID- 19 Deaths**
COMMONS RESIDENCE AT ORCHARD COVE	NORFOLK	45	> 30	12	ELIZABETH CATHERINE REST HOME	NORFOLK	26	0	0
CONTINUING CARE AT BROOKSBY VILLAGE	ESSEX	88	1-10	0	ELIZABETH SETON	NORFOLK	84	> 30	17
COPLEY AT STOUGHTON - BAYSTATE CONSOLIDATED PROPER	NORFOLK	123	> 30	15	ELLEN RICE REST HOME INC.	HAMPDEN	12	0	0
COUNTRY CENTER FOR HEALTH & REHABILITATION	ESSEX	111	11-30	0	ELLIS NURSING HOME (THE)	NORFOLK	191	> 30	35
COUNTRY GARDENS HEALTH AND REHABILITATION CENTER	BRISTOL	86	> 30	1-4	ELMHURST HEALTHCARE (THE)	MIDDLESEX	45	11-30	1-4
COUNTRYSIDE HEALTH CARE OF MILFORD	WORCESTER	109	> 30	9	EMERSON REHABILITATION & TRANSITIONAL CARE UNIT	MIDDLESEX	20	1-10	0
COURTYARD NURSING CARE CENTER	MIDDLESEX	224	> 30	72	FAIRHAVEN HEALTHCARE CENTER	MIDDLESEX	169	> 30	25
CRANEVILLE PLACE REHABILITATION & SKILLED CARE CT	BERKSHIRE	89	1-10	0	FAIRMOUNT REST HOME INC.	SUFFOLK	32	11-30	0
CRESCENT MANOR REST HOME INC	WORCESTER	58	1-10	0	FAIRVIEW COMMONS NURSING & REHABILITATION CENTER	BERKSHIRE	146	1-10	1-4
CUSHING MANOR COMM SUPPORT FACILITY	SUFFOLK	36	0	0	FALL RIVER HEALTHCARE	BRISTOL	176	> 30	13
DAGGETT-CRANDALL NEWCOMB HOME	BRISTOL	30	0	0	FALL RIVER JEWISH HOME INC	BRISTOL	62	1-10	0
DALTON REST HOME	WORCESTER	34	1-10	0	FARREN CARE CENTER	FRANKLIN	122	0	0
DARTMOUTH MANOR REST HOME	BRISTOL	25	0	0	FITCH HOME INC. (THE)	MIDDLESEX	26	11-30	0
DAVENPORT MEMORIAL HOME	MIDDLESEX	18	0	0	FITCHBURG HEALTHCARE	WORCESTER	160	> 30	23
DAY BROOK VILLAGE SENIOR LIVING	HAMPDEN	92	> 30	27	FITCHBURG REHABILITATION AND NURSING CENTER	WORCESTER	36	1-10	0
DEDHAM HEALTHCARE	NORFOLK	145	> 30	18	FULLER HOUSE OF STONEHAM REST HOME	MIDDLESEX	13	1-10	0
DEN-MAR HEALTH AND REHABILITATION CENTER	ESSEX	76	> 30	13	GARDEN PLACE HEALTHCARE	BRISTOL	133	> 30	16
DEXTER HOUSE HEALTHCARE	MIDDLESEX	130	>30	20	GARDNER REHABILITATION AND NURSING CENTER	WORCESTER	124	1-10	0
DODGE PARK REST HOME INC.	WORCESTER	60	11-30	1-4	GERMAN CENTER FOR EXTENDED CARE	SUFFOLK	133	> 30	22
DONNA KAY REST HOME	WORCESTER	60	1-10	0	GERMAN HOME THE	ESSEX	31	0	0
DOOLITTLE HOME THE	NORFOLK	32	0	0	GLEN RIDGE NURSING CARE CENTER	MIDDLESEX	164	> 30	26
DWYER HOME	NORFOLK	50	11-30	1-4	GLOUCESTER HEALTHCARE	ESSEX	101	> 30	16
D'YOUVILLE CENTER FOR ADVANCE THERAPY	MIDDLESEX	33	11-30	1-4	GOVERNORS CENTER	HAMPDEN	100	> 30	15
D'YOUVILLE SENIOR CARE	MIDDLESEX	208	> 30	14	GREENWOOD NURSING & REHABILITATION CENTER	MIDDLESEX	36	11-30	5
EAST LONGMEADOW SKILLED NURSING CENTER	HAMPDEN	119	> 30	24	GUARDIAN CENTER (THE)	PLYMOUTH	123	>30	19
EASTPOINTE REHAB CENTER	SUFFOLK	195	> 30	64	HALCYON HOUSE	ESSEX	20	1-10	0
ELAINE CENTER AT HADLEY	HAMPSHIRE	154	> 30	8	HALE HOUSE	SUFFOLK	60	0	0
ELIOT CENTER FOR HEALTH & REHABILITATION	MIDDLESEX	114	>30	9	HANCOCK PARK REHABILITATION AND NURSING CENTER	NORFOLK	142	>30	21



Massachusetts Department of Public Health COVID-19 Dashboard - Thursday, November 19, 2020 COVID Cases and Facility-Reported Deaths in Long Term Care Facilities (4/8) Cumulative data collected as of 11/17/2020

Facility	County	Total licensed beds	Number of Cases*	COVID-19 Deaths**	Facility	County	Total licensed beds	Number of Cases*	COVID- 19 Deaths**
A HANNAH B G SHAW HOME FOR THE AGED	PLYMOUTH	107	1-10	0	JOHN ADAMS HEALTHCARE CENTER	NORFOLK	71	1-10	0
HANNAH DUSTON HEALTHCARE CENTER	ESSEX	128	> 30	25	JOHN SCOTT HOUSE NURSING & REHABILITATION CENTER	NORFOLK	138	> 30	28
HARBOR HOUSE NURSING & REHABILITATION CENTER	PLYMOUTH	142	> 30	30	JULIAN J LEVITT FAMILY NURSING HOME	HAMPDEN	200	> 30	66
HATHAWAY MANOR EXTENDED CARE	BRISTOL	142	> 30	33	KATZMAN FAMILY CENTER FOR LIVING	SUFFOLK	120	> 30	56
HATHORNE HILL	ESSEX	120	> 30	7	KEYSTONE CENTER	WORCESTER	106	> 30	9
HAVENWOOD REST HOME	BRISTOL	41	0	0	KIMBALL FARMS NURSING CARE CENTER	BERKSHIRE	74	11-30	0
HEATHWOOD HEALTHCARE	MIDDLESEX	73	> 30	12	KNOLLWOOD NURSING CENTER	WORCESTER	82	11-30	1-4
HELLENIC NURSING & REHABILITATION CENTER	NORFOLK	154	> 30	31	LABELLE'S REST HOME	FRANKLIN	24	0	0
HERITAGE HALL EAST	HAMPDEN	123	> 30	15	LAFAYETTE REHABILITATION & SKILLED NURSING FACILIT	ESSEX	65	> 30	14
HERITAGE HALL NORTH	HAMPDEN	124	> 30	7	LAKEVIEW HOUSE SKLD NRSG AND RESIDENTIAL CARE FAC	ESSEX	91	> 30	6
HERITAGE HALL SOUTH	HAMPDEN	122	> 30	5	LANESSA EXTENDED CARE	WORCESTER	96	11-30	0
HERITAGE HALL WEST	HAMPDEN	164	> 30	23	LASELL HOUSE	MIDDLESEX	44	11-30	0
HERMITAGE HEALTHCARE (THE)	WORCESTER	101	> 30	12	LATHROP HOME	HAMPSHIRE	39	0	0
HIGHLANDS THE	WORCESTER	168	> 30	31	LAUREL RIDGE REHAB AND SKILLED CARE CENTER	SUFFOLK	120	> 30	18
HIGHVIEW OF NORTHAMPTON	HAMPSHIRE	120	> 30	14	LEDGEWOOD REHABILITATION & SKILLED NURSING CENTER	ESSEX	123	> 30	11
HILLCREST COMMONS NURSING & REHABILITATION CENTER	BERKSHIRE	265	0	0	LEE HEALTHCARE	BERKSHIRE	88	0	0
HILLSIDE REST HOME	ESSEX	28	0	0	LEONARD FLORENCE CENTER FOR LIVING	SUFFOLK	100	> 30	1-4
HOLDEN REHABILITATION & NURSING CENTER	WORCESTER	123	11-30	9	LIBERTY COMMONS	BARNSTABLE	132	1-10	0
HOLY TRINITY EASTERN ORTHODOX N & R CENTER	WORCESTER	113	> 30	15	LIFE CARE CENTER OF ACTON	MIDDLESEX	155	> 30	17
HOLYOKE HEALTHCARE CENTER	HAMPDEN	102	> 30	16	LIFE CARE CENTER OF ATTLEBORO	BRISTOL	123	> 30	20
HOMESTEAD HALL	WORCESTER	32	0	0	LIFE CARE CENTER OF AUBURN	WORCESTER	154	> 30	34
HUNT NURSING & REHAB CENTER	ESSEX	120	> 30	28	LIFE CARE CENTER OF LEOMINSTER	WORCESTER	133	> 30	29
IVY HILL COURT	ESSEX	30	0	0	LIFE CARE CENTER OF MERRIMACK VALLEY	MIDDLESEX	124	> 30	28
JEANNE JUGAN RESIDENCE	MIDDLESEX	84	> 30	12	LIFE CARE CENTER OF NASHOBA VALLEY	MIDDLESEX	120	> 30	27
JEFFREY & SUSAN BRUDNICK CENTER FOR LIVING	ESSEX	180	> 30	46	LIFE CARE CENTER OF PLYMOUTH	PLYMOUTH	150	> 30	27
JESMOND NURSING HOME	ESSEX	57	11-30	5	LIFE CARE CENTER OF RAYNHAM	BRISTOL	154	> 30	37
JEWISH HEALTHCARE CENTER	WORCESTER	141	> 30	27	LIFE CARE CENTER OF STONEHAM	MIDDLESEX	94	> 30	16
JML CARE CENTER INC	BARNSTABLE	132	11-30	5	LIFE CARE CENTER OF THE NORTH SHORE	ESSEX	123	> 30	27



Massachusetts Department of Public Health COVID-19 Dashboard - Thursday, November 19, 2020

COVID Cases and Facility-Reported Deaths in Long Term Care Facilities (5/8)

Cumulative data collected as of 11/17/2020

Facility	County	Total licensed beds	Number of Cases*	COVID-19 Deaths**	Facility	County	Total licensed beds	Number of Cases*	COVID- 19 Deaths**
LIFE CARE CENTER OF THE SOUTH SHORE	PLYMOUTH	117	> 30	21	MEADOWS OF CENTRAL MASSACHUSETTS (THE)	WORCESTER	135	> 30	12
LIFE CARE CENTER OF WEST BRIDGEWATER	PLYMOUTH	150	> 30	7	MEADOWS THE	ESSEX	60	11-30	5
LIFE CARE CENTER OF WILBRAHAM	HAMPDEN	123	> 30	15	MEDFORD REHABILITATION AND NURSING CENTER	MIDDLESEX	142	> 30	14
LIGHTHOUSE NURSING CARE CENTER	SUFFOLK	123	> 30	31	MEDWAY COUNTRY MANOR SKILLED NURSING & REHABILITAT	NORFOLK	123	> 30	12
LINCOLN HILL MANOR	WORCESTER	30	0	0	MELROSE HEALTHCARE	MIDDLESEX	106	> 30	12
LINDA MANOR EXTENDED CARE FACILITY	HAMPSHIRE	123	11-30	1-4	MERRIMACK VALLEY HEALTH CENTER	ESSEX	203	> 30	20
LINDEN PONDS	PLYMOUTH	132	> 30	6	MILFORD CENTER	WORCESTER	135	> 30	11
LONGMEADOW OF TAUNTON	BRISTOL	100	> 30	11	MILL POND REST HOME	MIDDLESEX	27	0	0
LOOMIS LAKESIDE AT REEDS LANDING	HAMPDEN	42	> 30	7	MONT MARIE REHABILITATION & HEALTHCARE CENTER	HAMPDEN	84	> 30	15
LUTHERAN REHABILITATION & SKILLED CARE CENTER	WORCESTER	150	> 30	22	MOUNT CARMEL CARE CENTER	BERKSHIRE	69	1-10	0
LYDIA TAFT HOUSE	WORCESTER	53	> 30	6	MOUNT SAINT VINCENT CARE CENTER	HAMPDEN	125	>30	13
LYNN HOME FOR ELDERLY PERSONS	ESSEX	37	1-10	0	MT GREYLOCK EXTENDED CARE FACILITY	BERKSHIRE	100	1-10	0
LYNN SHORE REST HOME	ESSEX	34	1-10	0	MT. IDA REST HOME INC.	MIDDLESEX	18	1-10	0
M I NURSING & RESTORATIVE CENTER	ESSEX	250	> 30	62	MT. PLEASANT HOME	SUFFOLK	60	1-10	0
MADONNA MANOR NURSING HOME	BRISTOL	129	> 30	25	NEMASKET HEALTHCARE CENTER	PLYMOUTH	102	>30	16
MAPLES REHABILITATION & NURSING CENTER	NORFOLK	144	> 30	16	NEVILLE CENTER AT FRESH POND FOR NURSING & REHAB	MIDDLESEX	112	>30	31
MAPLEWOOD REHAB AND NURSING	ESSEX	120	11-30	0	NEVINS NURSING & REHABILITATION CENTER	ESSEX	153	>30	17
MARIAN MANOR	SUFFOLK	355	> 30	26	NEW BEDFORD JEWISH CONVALESCENT HOME INC	BRISTOL	80	1-10	0
MARIAN MANOR OF TAUNTON	BRISTOL	116	> 30	5	NEW ENGLAND HOMES FOR THE DEAF INC	ESSEX	81	>30	5
MARILLAC RESIDENCE	NORFOLK	76	1-10	0	NEW ENGLAND PEDIATRIC CARE	MIDDLESEX	80	1-10	0
MARISTHILL NURSING & REHABILITATION CENTER	MIDDLESEX	123	> 30	18	NEW ENGLAND SINAI HOSPITAL TRANSITIONAL CARE UNIT	NORFOLK	42	11-30	0
MARLBOROUGH HILLS REHABILITATION & HLTH CARE CTR	MIDDLESEX	196	> 30	29	NEWBRIDGE ON THE CHARLES SKILLED NURSING FACILITY	NORFOLK	48	>30	1-4
MARY ANN MORSE NURSING & REHABILITATION	MIDDLESEX	124	> 30	29	NEWBURYPORT SOCIETY - OF AGED MEN	ESSEX	9	0	0
MARY'S MEADOW AT PROVIDENCE PLACE	HAMPDEN	40	1-10	0	NEWFIELD HOUSE CONVALESCENT HOME	PLYMOUTH	100	11-30	7
MASCONOMET HEALTHCARE CENTER	ESSEX	123	> 30	29	NEWTON WELLESLEY CENTER FOR ALZHEIMER'S CARE	NORFOLK	110	>30	21
MATTAPAN HEALTH & REHABILITATION CENTER	SUFFOLK	85	> 30	8	NORTH ADAMS COMMONS NURSING & REHABILITATION CENTE	BERKSHIRE	119	1-10	0
MAYFLOWER PLACE NURSING & REHABILITATION CENTER	BARNSTABLE	72	1-10	1-4	NORTH END REHABILITATION AND HEALTHCARE CENTER	SUFFOLK	100	1-10	1-4
MEADOW GREEN NURSING AND REHABILITATION CENTER	MIDDLESEX	123	> 30	22	NORTHWOOD REHABILITATION & HEALTHCARE CENTER	MIDDLESEX	123	>30	36



Massachusetts Department of Public Health COVID-19 Dashboard - Thursday, November 19, 2020 COVID Cases and Facility-Reported Deaths in Long Term Care Facilities (6/8) Cumulative data collected as of 11/17/2020

Facility	County	Total licensed	Number of	COVID-19 Deaths**	Facility	County	Total licensed	Number of	COVID- 19
		beds	Cases*	Deaths			beds	Cases*	Deaths**
		170	2.2	21				11.22	
NORWOOD HEALTHCARE	NORFOLK	170	> 30	31	PLEASANT STREET REST HOME INC.	BRISTOL	60	11-30	1-4
NOTRE DAME LONG TERM CARE CENTER	WORCESTER	123	> 30	34	PLYMOUTH HARBORSIDE HEALTHCARE	PLYMOUTH	101	> 30	17
OAK KNOLL HEALTHCARE CENTER	MIDDLESEX	123	> 30	22	PLYMOUTH REHABILITATION & HEALTH CARE CENTER	PLYMOUTH	186	1-10	0
OAKDALE REHABILITATION & SKILLED NURSING CENTER	WORCESTER	92	1-10	0	POET'S SEAT HEALTH CARE CENTER	FRANKLIN	63	>30	19
OAKHILL HEALTHCARE	PLYMOUTH	123	> 30	7	POND HOME	NORFOLK	43	11-30	0
OAKS THE	BRISTOL	122	1-10	0	POPE NURSING HOME	NORFOLK	49	>30	20
OASIS AT DODGE PARK	WORCESTER	82	1-10	0	PORT HEALTHCARE CENTER	ESSEX	123	11-30	1-4
ODD FELLOWS HOME OF MASSACHUSETTS	WORCESTER	100	> 30	16	PRESCOTT HOUSE	ESSEX	126	>30	1-4
OOSTERMAN'S MELROSE REST HOME INC	MIDDLESEX	25	0	0	PRESENTATION REHAB AND SKILLED CARE CENTER	SUFFOLK	122	> 30	25
OUR ISLAND HOME	NANTUCKET	45	0	0	QUABBIN VALLEY HEALTHCARE	WORCESTER	142	1-10	0
OUR LADYS HAVEN OF FAIRHAVEN INC	BRISTOL	117	> 30	26	QUABOAG REHABILITATION & SKILLED CARE FACILITY	WORCESTER	166	>30	0
OVERLOOK MASONIC HEALTH CENTER	WORCESTER	181	11-30	0	QUEEN ANNE NURSING HOME INC	PLYMOUTH	106	> 30	22
OXFORD REHABILITATION & HEALTH CARE CENTER THE	ESSEX	120	> 30	8	QUINCY HEALTH AND REHABILITATION CENTER LLC	NORFOLK	126	>30	42
PALM SKILLED NRSING CR & CTR FOR REHAB EXCELLENCE	MIDDLESEX	124	> 30	31	RECUPERATIVE SERVICES UNIT-HEBREW REHAB CENTER	SUFFOLK	50	> 30	0
PALMER HEALTHCARE CENTER	HAMPDEN	61	0	0	REHABILITATION & NURSING CENTER AT EVERETT (THE)	MIDDLESEX	183	> 30	18
PARK AVENUE HEALTH CENTER	MIDDLESEX	89	> 30	17	RENAISSANCE MANOR ON CABOT	HAMPDEN	61	1-10	0
PARK PLACE REHABILITATION & SKILLED CARE CENTER	SUFFOLK	53	> 30	7	RESERVOIR CENTER FOR HEALTH & REHABILITATION THE	MIDDLESEX	144	> 30	17
PARKWAY HEALTH AND REHABILITATION CENTER	SUFFOLK	141	> 30	13	REVOLUTION CHARLWELL	NORFOLK	124	>30	22
PARSONS HILL REHABILITATION & HEALTH CARE CENTER	WORCESTER	162	> 30	7	REVOLUTION KIMWELL	BRISTOL	124	> 30	12
PAVILION THE	BARNSTABLE	82	1-10	0	RIVER TERRACE REHABILITATION AND HEALTHCARE CTR	WORCESTER	82	>30	22
PENACOOK PLACE INC	ESSEX	160	> 30	15	RIVER VALLEY REST HOME	HAMPSHIRE	25	0	0
PENNYLANE	WORCESTER	26	11-30	0	RIVERBEND OF SOUTH NATICK	MIDDLESEX	55	1-10	1-4
PETTEE HOUSE	MIDDLESEX	24	0	0	RIVERCREST LONG TERM CARE	MIDDLESEX	42	11-30	12
PHILLIPS MANOR NURSING HOME	ESSEX	29	11-30	8	ROCKRIDGE AT LAUREL PARK	HAMPSHIRE	61	0	0
PILGRIM REHABILITATION & SKILLED NURSING CENTER	ESSEX	152	> 30	16	ROSEWOOD MANOR REST HOME	BARNSTABLE	33	1-10	0
PINE KNOLL NURSING CENTER	MIDDLESEX	81	> 30	18	ROYAL AT WAYLAND REHABILITATION & NURSING CENTER	MIDDLESEX	40	> 30	11
PLEASANT ACRES REST HOME LLC	WORCESTER	14	0	0	ROYAL BRAINTREE NURSING AND REHABILITATION CENTER	NORFOLK	204	> 30	33
PLEASANT BAY OF BREWSTER REHAB CENTER	BARNSTABLE	135 • ***Ee cility is close	> 30	19	ROYAL CAPE COD NURSING & REHABILITATION CENTER	BARNSTABLE	99	> 30	20



Massachusetts Department of Public Health COVID-19 Dashboard - Thursday, November 19, 2020 COVID Cases and Facility-Reported Deaths in Long Term Care Facilities (7/8) Cumulative data collected as of 11/17/2020

OFF6	-				-				
Facility	County	Total licensed beds	Number of Cases*	COVID-19 Deaths**	Facility	County	Total licensed beds	Number of Cases*	COVID- 19 Deaths**
	MIDDLESEX	113	> 30	13	SOUTHBRIDGE REHABILITATION & HEALTH CARE CENTER	WORCESTER	144	> 30	12
ROYAL MEGANSETT NURSING & REHABILITATION	BARNSTABLE	90	11-30	0	SOUTHEAST HEALTH CARE CENTER	BRISTOL	171	> 30	22
ROYAL NORWELL NURSING & REHABILITATION CENTER LLC	PLYMOUTH	86	> 30	17	SOUTHPOINTE REHAB CENTER	BRISTOL	152	> 30	20
ROYAL NURSING CENTER LLC	BARNSTABLE	121	> 30	9	SOUTHSHORE HEALTH CARE CENTER	PLYMOUTH	96	> 30	15
ROYAL OF COTUIT	BARNSTABLE	120	1-10	0	SOUTHWOOD AT NORWELL NURSING CTR	PLYMOUTH	142	> 30	24
ROYAL OF FAIRHAVEN NURSING CENTER	BRISTOL	107	11-30	0	SPAULDING NURSING & THERAPY CENTER - BRIGHTON	SUFFOLK	123	11-30	1-4
ROYAL WOOD MILL CENTER	ESSEX	94	> 30	18	SPRINGSIDE REHABILITATION AND SKILLED CARE CENTER	BERKSHIRE	115	1-10	0
SACHEM CENTER FOR HEALTH & REHABILITATION	PLYMOUTH	111	> 30	20	ST CAMILLUS HEALTH CENTER	WORCESTER	123	> 30	20
SACRED HEART NURSING HOME	BRISTOL	217	> 30	24	ST FRANCIS REHABILITATION & NURSING CENTER	WORCESTER	137	> 30	26
SALEM REHAB CENTER	ESSEX	123	> 30	23	ST JOSEPH MANOR HEALTH CARE INC	PLYMOUTH	118	> 30	32
SANCTA MARIA NURSING FACILITY	MIDDLESEX	141	> 30	19	ST JOSEPH REHAB & NURSING CARE CENTER	SUFFOLK	123	> 30	27
SARAH BRAYTON NURSING CARE CTR	BRISTOL	183	> 30	22	ST LUKE'S HOME	HAMPDEN	89	0	0
SAUGUS REHAB AND NURSING	ESSEX	80	> 30	6	ST MARY HEALTH CARE CENTER	WORCESTER	172	> 30	38
SAVOY NURSING & REHAB CTR	BRISTOL	39	> 30	1-4	ST PATRICK'S MANOR	MIDDLESEX	333	> 30	51
SEA VIEW CONVALESCENT AND NURSING HOME	ESSEX	62	11-30	1-4	STERLING VILLAGE	WORCESTER	143	> 30	12
SEACOAST NURSING & REHABILITATION CENTER INC	ESSEX	142	1-10	0	STONE REHABILITATION AND SENIOR LIVING	MIDDLESEX	82	> 30	15
SERENITY HILL NURSING CENTER	NORFOLK	44	> 30	1-4	STONEHEDGE HEALTH CARE CENTER	SUFFOLK	79	> 30	10
SERENITY REST HOME LLC	PLYMOUTH	24	1-10	0	SUDBURY PINES EXTENDED CARE	MIDDLESEX	92	> 30	13
SETH MANN 2ND HME FOR AGED/INFI WOM	NORFOLK	5	0	0	SUNNY ACRES NURSING HOME	MIDDLESEX	93	> 30	18
SEVEN HILLS PEDIATRIC CENTER	MIDDLESEX	83	1-10	0	SUTTON HILL CENTER	ESSEX	142	> 30	15
SHERRILL HOUSE	SUFFOLK	196	> 30	32	SWEET BROOK OF WILLIAMSTOWN REHABILITATION & N CTR***	BERKSHIRE	146	0	0
SHREWSBURY NURSING & REHABILITATION CENTER	WORCESTER	99	> 30	20	TERRACES ORLEANS (THE)	BARNSTABLE	50	0	0
SIPPICAN HEALTHCARE CENTER	PLYMOUTH	123	> 30	1-4	THE LELAND HOME	MIDDLESEX	40	1-10	0
SKILLED NURSING FACILITY AT NORTH HILL (THE)	NORFOLK	72	> 30	10	THOMAS UPHAM HOUSE	NORFOLK	42	1-10	0
SOMERSET RIDGE CENTER	BRISTOL	135	> 30	14	TIMBERLYN HEIGHTS NURSING AND REHABILITATION	BERKSHIRE	71	1-10	0
SOPHIA SNOW HOUSE	SUFFOLK	36	0	0	TIMOTHY DANIELS HOUSE	MIDDLESEX	40	11-30	1-4
SOUTH COVE MANOR NURSING & REHABILITATION CENTER	NORFOLK	141	1-10	0	TOWN AND COUNTRY HEALTH CARE CENTER	MIDDLESEX	80	> 30	11
SOUTH DENNIS HEALTHCARE	BARNSTABLE	128	> 30	11	TREMONT HEALTH CARE CENTER	PLYMOUTH	104	> 30	15



WHITTIER WESTBOROUGH TRANSITIONAL CARE UNIT

Massachusetts Department of Public Health COVID-19 Dashboard - Thursday, November 19, 2020 COVID Cases and Facility-Reported Deaths in Long Term Care Facilities (8/8) Cumulative data collected as of 11/17/2020

Facility	County	Total licensed	Number of	COVID-19 Deaths**	Facility	County	Total licensed	Number of	COVID- 19
		beds	Cases*		▲		beds	Cases*	Deaths**
TWIN OAKS REHAB AND NURSING	ESSEX	101	> 30	11	WILLIAMSTOWN COMMONS NURSING & REHAB	BERKSHIRE	180	> 30	24
VERO HEALTH & REHAB OF HAMPDEN	HAMPDEN	100	> 30	17	WILLIMANSETT CENTER EAST	HAMPDEN	85	1-10	0
VERO HEALTH & REHAB OF SOUTH HADLEY	HAMPSHIRE	132	> 30	27	WILLIMANSETT CENTER WEST	HAMPDEN	103	0	0
VERO HEALTH & REHAB OF WILBRAHAM	HAMPDEN	135	> 30	22	WILLOW MANOR	MIDDLESEX	90	> 30	9
VICTORIA HAVEN NURSING FACILITY	NORFOLK	31	1-10	0	WILLOWBROOK MANOR REST HOME	NORFOLK	36	0	0
VILLAGE REST HOME	BRISTOL	14	1-10	0	WILLOWS AT WORCESTER (THE)	WORCESTER	28	1-10	0
VILLAGE REST HOME	WORCESTER	25	1-10	0	WINCHESTER NURSING CENTER INC	MIDDLESEX	121	> 30	1-4
VILLAGE REST HOME II OF BROCKTON	PLYMOUTH	16	0	0	WINDEMERE NURSING & REHAB CTR ON MARTHAS VINEYARD	DUKES	106	0	0
WACHUSETT MANOR	WORCESTER	96	> 30	9	WINDSOR NURSING & RETIREMENT HOME	BARNSTABLE	120	11-30	1-4
WAKEFIELD CENTER	MIDDLESEX	149	> 30	13	WINGATE AT CHESTNUT HILL	NORFOLK	135	>30	13
WALPOLE HEALTHCARE	NORFOLK	90	> 30	11	WINGATE AT HARWICH	BARNSTABLE	135	> 30	21
WAREHAM HEALTHCARE	PLYMOUTH	175	1-10	0	WINGATE AT HAVERHILL	ESSEX	146	> 30	21
WATERTOWN HEALTH CENTER	MIDDLESEX	163	> 30	20	WINGATE AT NEEDHAM	NORFOLK	142	> 30	23
WATERVIEW LODGE LLC REHABILITATION & HEALTHCARE	MIDDLESEX	103	> 30	12	WINGATE AT NORTON	BRISTOL	106	1-10	0
WEBSTER MANOR REHABILITATION & HEALTH CARE CENTER	WORCESTER	135	> 30	14	WINGATE AT SHARON	NORFOLK	66	> 30	9
WEBSTER PARK REHABILITATION AND HEALTHCARE CENTER	PLYMOUTH	110	> 30	15	WINGATE AT SILVER LAKE	PLYMOUTH	164	> 30	18
WEDGEMERE HEALTHCARE	BRISTOL	94	> 30	9	WINGATE AT WESTON***	MIDDLESEX	160	> 30	22
WEST NEWTON HEALTHCARE	MIDDLESEX	123	> 30	13	WINTER HILL REST HOME	WORCESTER	15	0	0
WEST REVERE HEALTH CENTER	SUFFOLK	119	> 30	8	WOBURN NURSING CENTER INC	MIDDLESEX	140	>30	21
WEST ROXBURY HEALTH & REHABILITATION CENTER	SUFFOLK	76	> 30	9	WORCESTER HEALTH CENTER	WORCESTER	160	> 30	8
WEST SIDE HOUSE LTC FACILITY	WORCESTER	91	> 30	10	WORCESTER REHABILITATION & HEALTH CARE CENTER	WORCESTER	160	> 30	12
WESTBOROUGH HEALTHCARE	WORCESTER	117	> 30	23					
WESTFIELD CENTER	HAMPDEN	98	1-10	0					
WESTFIELD GARDENS NURSING AND REHAB	HAMPDEN	80	>30	11					
WESTFORD HOUSE	MIDDLESEX	123	>30	6					
WESTVIEW REST HOME	PLYMOUTH	20	1-10	0					
WHITTIER BRADFORD TRANSITIONAL CARE UNIT	ESSEX	20	1-10	0					

*Staff and residents; **Cumulative COVID-19 deaths –includes residents only. ***Facility is closed. Data will continue to be included for completeness but will not change except for the result of data cleaning.PLEASE NOTE: This list includes nursing homes, rest homes, and skilled nursing facilities; reported COVID-19 cases to date represent both staff and residents. The number of cases for a facility relies on the amount of testing conducted; facilities not included on this list may have COVID-19 cases that have not yet been identified. As of May 25th 344 nursing homes reported that at least 90% of staff and 90% of residents had been tested. ALSO: Data on deaths is self-reported by each facility. In accordance with long-term care regulations, nursing homes and rest homes must report deaths due to any cause in any resident, either confirmed COVID-19 positive, or suspected to have COVID-19, even if the individual was never tested. When the number of deaths is between 1-4 residents, the number is suppressed and reported as 1-4, to protect possible resident identification. The Department of Public Health performs routine data quality reviews of the data it receives. This includes removing duplicate results and updating counts if needed. Also, occasional negative tests from nursing home residents result after being reported first as presumptive and are removed. As a result of this, the total of self-reported deaths may decrease to ensure accuracy. Sources: MAVEN for confirmed cases; Individual facilities reported resident deaths to DPH Bureau of Health Care Safety and Quality's Health Care Facility Reporting System.

1 - 10

19

WORCESTER



Massachusetts Department of Public Health COVID-19 Dashboard

Long-Term Care Staff Surveillance Testing

- On June 30, the Commonwealth issued an evidence-based surveillance testing policy for long-term care facilities to further support the safe care of vulnerable residents in these settings. This testing policy has been updated to align with federal policy and as more is learned about COVID-19
- Nursing facilities and rest homes are required to comply with the surveillance testing regimen, and may be subject to financial sanctions for non-compliance
- Nursing facilities and rest homes were required to perform baseline testing of at least 90% of staff by July 19
- Facilities are required to adhere to a surveillance testing regimen based on the results of the baseline testing and adapt such regimen based on the presence of new cases and regional positivity rates; specifically:
 - If there are new COVID+ cases, the facility must test all staff weekly until there are no new cases for two weeks
 - If there are no new COVID+ cases, the facility must either test all staff, or 50% of staff, bi-weekly, depending on the 14-day positivity rates in the facility's county (included in this report)
- This report includes information on what staff surveillance testing regimen each facility is required to adhere to, and the percentage of staff tested during the latest complete testing period
- The state is supporting surveillance testing costs for nursing facilities and rest homes

	Total facilities required to submit testing data	427
	In Compliance (Total facilities attesting to achieving testing threshold)	323
Testing Results	Not in Compliance (Total facilities not achieving testing threshold)	15
(Through 11/12)	Not in Compliance Incomplete Reporting (Total facilities that did not submit complete testing data)	40
	In progress (Total facilities that are currently in week 1 of a biweekly testing period)	49



Facility Name	City/Town	Facility Type	Test Regimen	Testing Period	Percent of Staff Tested	Current Staff Testing Compliance
ABERJONA NURSING CENTER, INC.	WINCHESTER	Nursing Facility	Biweekly, 50%	10/29 - 11/12	61%	In Compliance
ACADEMY MANOR	ANDOVER	Nursing Facility	Weekly, 90%	11/05 - 11/12	100%	In Compliance
ADVINIA CARE AT PROVINCETOWN	PROVINCETOWN	Nursing Facility	Biweekly, 50%	10/29 - 11/12	100%	In Compliance
ADVOCATE HEALTHCARE OF EAST BOSTON	BOSTON	Nursing Facility	Not In Compliance (Incomplete Reporting)	Not In Compliance (Incomplete Reporting)	N/A	Not In Compliance (Incomplete Reporting)
AGAWAM HEALTHCARE	AGAWAM	Nursing Facility	Biweekly, 50%	10/29 - 11/12	73%	In Compliance
ALDEN COURT NURSING CARE & REHAB CTR	FAIRHAVEN	Nursing Facility	Weekly, 90%	11/05 - 11/12	94%	In Compliance
ALLIANCE HEALTH AT ABBOTT	LYNN	Nursing Facility	Biweekly, 50%	10/29 - 11/12	62%	In Compliance
ALLIANCE HEALTH AT BALDWINVILLE	TEMPLETON	Nursing Facility	Biweekly, 50%	10/29 - 11/12	63%	In Compliance
ALLIANCE HEALTH AT BRAINTREE	BRAINTREE	Nursing Facility	Biweekly, 50%	10/29 - 11/12	61%	In Compliance
ALLIANCE HEALTH AT DEVEREUX	MARBLEHEAD	Nursing Facility	Biweekly, 50%	10/29 - 11/12	70%	In Compliance
ALLIANCE HEALTH AT MARIE ESTHER	MARLBOROUGH	Nursing Facility and Rest Home	In Progress	In Progress	NULL	In Progress
ALLIANCE HEALTH AT MARINA BAY	QUINCY	Nursing Facility	Biweekly, 50%	10/29 - 11/12	68%	In Compliance
ALLIANCE HEALTH AT ROSEWOOD	PEABODY	Nursing Facility	Biweekly, 50%	10/29 - 11/12	90%	In Compliance
ALLIANCE HEALTH AT WEST ACRES	BROCKTON	Nursing Facility	In Progress	In Progress	NULL	In Progress
ANN'S REST HOME	DORCHESTER	Rest Home	In Progress	In Progress	NULL	In Progress
APPLE VALLEY CENTER	AYER	Nursing Facility	Biweekly, 50%	10/29 - 11/12	98%	In Compliance
APPLEWOOD A HOME FOR ELDERS	ATHOL	Rest Home	Biweekly, 50%	10/29 - 11/12	100%	In Compliance
ARMENIAN NURSING & REHAB. CTR.	BOSTON	Nursing Facility	Biweekly, 50%	10/29 - 11/12	100%	In Compliance
ATTLEBORO HEALTHCARE	ATTLEBORO	Nursing Facility	Weekly, 90%	11/05 - 11/12	100%	In Compliance
BAKER KATZ SKILLED NURSING & REHAB CTR	HAVERHILL	Nursing Facility	Biweekly, 50%	10/29 - 11/12	100%	In Compliance
BAYPATH AT DUXBURY NURSING & REHAB	DUXBURY	Nursing Facility	In Progress	In Progress	33%	In Progress
BAYPOINTE REHAB CENTER	BROCKTON	Nursing Facility	Biweekly, 50%	10/29 - 11/12	47%	Not In Compliance
BEAR HILL HEALTHCARE AND REHABILITATION CENTER	STONEHAM	Nursing Facility	Weekly, 90%	11/05 - 11/12	100%	In Compliance
BEAR MOUNTAIN AT ANDOVER	ANDOVER	Nursing Facility	Weekly, 90%	11/05 - 11/12	100%	In Compliance
BEAR MOUNTAIN AT READING	READING	Nursing Facility	Weekly, 90%	11/05 - 11/12	94%	In Compliance
BEAR MOUNTAIN AT SUDBURY	SUDBURY	Nursing Facility	Biweekly, 50%	10/29 - 11/12	65%	In Compliance



Facility Name	City/Town	Facility Type	Test Regimen	Testing Period	Percent of Staff Tested	Current Staff Testing Compliance
BEAR MOUNTAIN AT WEST SPRINGFIELD	WEST SPRINGFIELD	Nursing Facility	Weekly, 90%	11/05 - 11/12	100%	In Compliance
BEAR MOUNTAIN AT WORCESTER	WORCESTER	Nursing Facility	Biweekly, 50%	10/29 - 11/12	65%	In Compliance
BEAUMONT AT UNIVERSITY CAMPUS	WORCESTER	Nursing Facility	Weekly, 90%	11/05 - 11/12	89%	Not In Compliance
BEAUMONT REHAB & SKD NATICK	NATICK	Nursing Facility	Biweekly, 50%	10/29 - 11/12	99%	In Compliance
BEAUMONT REHAB & SKD NORTHBOROUGH	NORTHBOROUGH	Nursing Facility	In Progress	In Progress	NULL	In Progress
BEAUMONT REHAB & SKD NORTHBRIDGE	NORTHBRIDGE	Nursing Facility	Weekly, 90%	11/05 - 11/12	95%	In Compliance
BEAUMONT REHAB & SKD WESTBOROUGH	WESTBOROUGH	Nursing Facility	Weekly, 90%	11/05 - 11/12	99%	In Compliance
BEAVEN KELLY HOME	HOLYOKE	Rest Home	Biweekly, 50%	10/29 - 11/12	50%	In Compliance
BELMONT MANOR NURSING HOME	BELMONT	Nursing Facility	Weekly, 90%	11/05 - 11/12	100%	In Compliance
BELVIDERE HEALTHCARE CENTER	LOWELL	Nursing Facility	Weekly, 90%	11/05 - 11/12	92%	In Compliance
BENJAMIN HEALTHCARE CENTER	BOSTON	Nursing Facility	Not In Compliance (Incomplete Reporting)	Not In Compliance (Incomplete Reporting)	N/A	Not In Compliance (Incomplete Reporting)
BERKELEY RETIREMENT HOME	LAWRENCE	Nursing Facility and Rest Home	Biweekly, 50%	10/29 - 11/12	92%	In Compliance
BERKSHIRE REHABILITATION & SKILLED CARE CENTER	SANDISFIELD	Nursing Facility	Biweekly, 50%	10/29 - 11/12	61%	In Compliance
BETHANY SKILLED NURSING FACILITY	FRAMINGHAM	Nursing Facility and Rest Home	Weekly, 90%	11/05 - 11/12	99%	In Compliance
BLAIRE HOUSE LTCF MILFORD	MILFORD	Nursing Facility	Not In Compliance (Incomplete Reporting)	Not In Compliance (Incomplete Reporting)	N/A	Not In Compliance (Incomplete Reporting)
BLAIRE HOUSE LTCF TEWKSBURY	TEWKSBURY	Nursing Facility	Weekly, 90%	11/05 - 11/12	100%	In Compliance
BLAIRE HOUSE LTCF WORCESTER	WORCESTER	Nursing Facility	Biweekly, 50%	10/29 - 11/12	50%	In Compliance
BLUE HILLS HEALTH & REHAB	STOUGHTON	Nursing Facility	Weekly, 90%	11/05 - 11/12	100%	In Compliance
BLUEBERRY HILL REHAB & HEALTHCARE CTR	BEVERLY	Nursing Facility	Biweekly, 50%	10/29 - 11/12	100%	In Compliance
BOSTON HOME	BOSTON	Nursing Facility	Weekly, 90%	10/29 - 11/12	94%	In Compliance
BOSTONIAN NURSING CARE & REHABILITATION CTR, THE	BOSTON	Nursing Facility	Weekly, 90%	11/05 - 11/12	100%	In Compliance
BOURNE MANOR EXT CARE FACILITY	BOURNE	Nursing Facility	In Progress	In Progress	97%	In Progress



Facility Name	City/Town	Facility Type	Test Regimen	Testing Period	Percent of Staff Tested	Current Staff Testing Compliance
BRAINTREE MANOR HEALTHCARE	BRAINTREE	Nursing Facility	Weekly, 90%	11/05 - 11/12	90%	In Compliance
BRANDON WOODS OF DARTMOUTH	DARTMOUTH	Nursing Facility	Weekly, 90%	11/05 - 11/12	100%	In Compliance
BRANDON WOODS OF NEW BEDFORD	NEW BEDFORD	Nursing Facility	Biweekly, 50%	10/29 - 11/12	55%	In Compliance
BRENTWOOD REHAB & HEALTHCARE CTR	DANVERS	Nursing Facility	In Progress	In Progress	NULL	In Progress
BRIARWOOD REHAB & HEALTHCARE CTR	NEEDHAM	Nursing Facility	Biweekly, 50%	10/29 - 11/12	100%	In Compliance
BRIDGEWATER NURSING HOME	BRIDGEWATER	Nursing Facility	Biweekly, 50%	10/29 - 11/12	51%	In Compliance
BRIGHAM HEALTH & REHAB CENTER LLC	NEWBURYPORT	Nursing Facility	Weekly, 90%	11/05 - 11/12	100%	In Compliance
BRIGHTON HOUSE REHAB & NURSING CTR	BOSTON	Nursing Facility	Biweekly, 50%	10/29 - 11/12	92%	In Compliance
BROCKTON HEALTH CENTER	BROCKTON	Nursing Facility	Biweekly, 50%	10/29 - 11/12	57%	In Compliance
BROOK HAVEN ASSISTED CARE, INC.	WEST BROOKFIELD	Rest Home	Not In Compliance (Incomplete Reporting)	Not In Compliance (Incomplete Reporting)	N/A	Not In Compliance (Incomplete Reporting)
BROOKSIDE REHAB & HEALTHCARE CENTER	WEBSTER	Nursing Facility	Biweekly, 50%	10/29 - 11/12	84%	In Compliance
BRUSH HILL CARE CENTER	MILTON	Nursing Facility	In Progress	In Progress	NULL	In Progress
BUCKLEY-GREENFIELD HEALTHCARE CTR	GREENFIELD	Nursing Facility	Biweekly, 50%	10/29 - 11/12	78%	In Compliance
BURGOYNE REST HOME	BOSTON	Rest Home	In Progress	In Progress	NULL	In Progress
CALDWELL HOME - EXTENDED CARE	FITCHBURG	Rest Home	Biweekly, 50%	10/29 - 11/12	33%	Not In Compliance
CAMBRIDGE REHAB & NURSING CTR	CAMBRIDGE	Nursing Facility	In Progress	In Progress	NULL	In Progress
CAMPION HEALTH & WELLNESS, INC	WESTON	Nursing Facility and Rest Home	Biweekly, 50%	10/29 - 11/12	93%	In Compliance
CAPE HERITAGE REHAB & HLTH CARE CTR	SANDWICH	Nursing Facility	Biweekly, 50%	10/29 - 11/12	60%	In Compliance
CAPE REGENCY REHAB & HLTH CARE CTR	BARNSTABLE	Nursing Facility	In Progress	In Progress	NULL	In Progress
CAPE WINDS REST HOME OF SANDWICH	SANDWICH	Rest Home	Biweekly, 50%	10/29 - 11/12	50%	In Compliance
CAPE WINDS RH OF HYANNIS	BARNSTABLE	Rest Home	In Progress	In Progress	NULL	In Progress
CARDIGAN NURSING & REHABILITATION CTR	SCITUATE	Nursing Facility	Biweekly, 50%	10/29 - 11/12	62%	In Compliance
CARE ONE AT BROOKLINE	BROOKLINE	Nursing Facility	Biweekly, 50%	10/29 - 11/12	59%	In Compliance
CARE ONE AT CONCORD	CONCORD	Nursing Facility	Biweekly, 50%	10/29 - 11/12	57%	In Compliance
CARE ONE AT ESSEX PARK	BEVERLY	Nursing Facility	Biweekly, 50%	10/29 - 11/12	100%	In Compliance
CARE ONE AT HOLYOKE	HOLYOKE	Nursing Facility	Biweekly, 50%	10/29 - 11/12	97%	In Compliance



Facility Name	City/Town	Facility Type	Test Regimen	Testing Period	Percent of Staff Tested	Current Staff Testing Compliance
CARE ONE AT LEXINGTON	LEXINGTON	Nursing Facility	Biweekly, 50%	10/29 - 11/12	68%	In Compliance
CARE ONE AT LOWELL	LOWELL	Nursing Facility	Weekly, 90%	11/05 - 11/12	100%	In Compliance
CARE ONE AT MILLBURY	MILLBURY	Nursing Facility	Not In Compliance (Incomplete Reporting)	Not In Compliance (Incomplete Reporting)	N/A	Not In Compliance (Incomplete Reporting)
CARE ONE AT NEW BEDFORD	NEW BEDFORD	Nursing Facility	In Progress	In Progress	NULL	In Progress
CARE ONE AT NEWTON	NEWTON	Nursing Facility	Weekly, 90%	11/05 - 11/12	100%	In Compliance
CARE ONE AT NORTHAMPTON	NORTHAMPTON	Nursing Facility	Biweekly, 50%	10/29 - 11/12	52%	In Compliance
CARE ONE AT PEABODY	PEABODY	Nursing Facility	In Progress	In Progress	NULL	In Progress
CARE ONE AT RANDOLPH	RANDOLPH	Nursing Facility	Biweekly, 50%	10/29 - 11/12	100%	In Compliance
CARE ONE AT REDSTONE	EAST LONGMEADOW	Nursing Facility	Weekly, 90%	11/05 - 11/12	100%	In Compliance
CARE ONE AT WEYMOUTH	WEYMOUTH	Nursing Facility	Weekly, 90%	11/05 - 11/12	100%	In Compliance
CARE ONE AT WILMINGTON	WILMINGTON	Nursing Facility	Biweekly, 50%	10/29 - 11/12	100%	In Compliance
CARLETON-WILLARD VILLAGE RETIREMENT & NURSING CTR	BEDFORD	Nursing Facility and Rest Home	Biweekly, 50%	10/29 - 11/12	100%	In Compliance
CARLYLE HOUSE	FRAMINGHAM	Nursing Facility	Weekly, 90%	11/05 - 11/12	100%	In Compliance
CARVALHO GROVE HEALTH AND REHABILITATION CENTER	FALL RIVER	Nursing Facility	Weekly, 90%	11/05 - 11/12	100%	In Compliance
CASA DE RAMANA REHABILITATION CENTER	FRAMINGHAM	Nursing Facility	In Progress	In Progress	NULL	In Progress
CATHOLIC MEMORIAL HOME	FALL RIVER	Nursing Facility	Weekly, 90%	11/05 - 11/12	93%	In Compliance
CEDAR VIEW REHAB & HEALTHCARE CTR	METHUEN	Nursing Facility	In Progress	In Progress	51%	In Progress
CEDARWOOD GARDENS	FRANKLIN	Nursing Facility	Biweekly, 50%	10/29 - 11/12	71%	In Compliance
CENTER FOR EXTENDED CARE AT AMHERST	AMHERST	Nursing Facility	Weekly, 90%	11/05 - 11/12	100%	In Compliance
CHAPIN CENTER	SPRINGFIELD	Nursing Facility	Weekly, 90%	11/05 - 11/12	100%	In Compliance
CHARLENE MANOR EXT. CARE FAC.	GREENFIELD	Nursing Facility	In Progress	In Progress	NULL	In Progress
CHARLTON MANOR RH, INC.	CHARLTON	Rest Home	Biweekly, 50%	10/29 - 11/12	54%	In Compliance
CHESTNUT HILL OF EAST LONGMEADOW	EAST LONGMEADOW	Nursing Facility	Weekly, 90%	11/05 - 11/12	100%	In Compliance



Facility Name	City/Town	Facility Type	Test Regimen	Testing Period	Percent of Staff Tested	Current Staff Testing Compliance
CHESTNUT WOODS REHAB & HEALTHCARE CTR	SAUGUS	Nursing Facility	Weekly, 90%	11/05 - 11/12	100%	In Compliance
CHETWYNDE HEALTHCARE	NEWTON	Nursing Facility	Biweekly, 50%	10/29 - 11/12	50%	In Compliance
CHICOPEE REHABILITATION AND NURSING CENTER	CHICOPEE	Nursing Facility	Weekly, 90%	11/05 - 11/12	96%	In Compliance
CHILTON HOUSE REST HOME	PLYMOUTH	Rest Home	Biweekly, 50%	10/29 - 11/12	50%	In Compliance
CHRISTOPHER HOUSE OF WORCESTER	WORCESTER	Nursing Facility	Weekly, 90%	11/05 - 11/12	93%	In Compliance
CLIFTON REHABILITATIVE NURG. CTR	SOMERSET	Nursing Facility	Weekly, 90%	11/05 - 11/12	100%	In Compliance
COLEMAN HOUSE	NORTHBOROUGH	Nursing Facility	Weekly, 90%	11/05 - 11/12	91%	In Compliance
COLONY CENTER HEALTH & REHAB	ABINGTON	Nursing Facility	Biweekly, 50%	10/29 - 11/12	98%	In Compliance
CONTINUING CARE II AT BROOKSBY VILLAGE	PEABODY	Nursing Facility	Weekly, 90%	11/05 - 11/12	100%	In Compliance
COPLEY AT STOUGHTON NURG.CARE CTR	STOUGHTON	Nursing Facility	Biweekly, 50%	10/29 - 11/12	51%	In Compliance
COUNTRY CENTER FOR HEALTH & REHAB	NEWBURYPORT	Nursing Facility	Biweekly, 50%	10/29 - 11/12	93%	In Compliance
COUNTRY GARDENS HEALTH & REHAB CENTER	SWANSEA	Nursing Facility	Weekly, 90%	11/05 - 11/12	100%	In Compliance
COUNTRYSIDE HEALTH CARE OF MILFORD	MILFORD	Nursing Facility	Weekly, 90%	11/05 - 11/12	96%	In Compliance
COURTYARD NURSING CARE CENTER	MEDFORD	Nursing Facility	Biweekly, 50%	10/29 - 11/12	73%	In Compliance
CRANEVILLE PLACE AT DALTON	DALTON	Nursing Facility	Biweekly, 50%	10/29 - 11/12	56%	In Compliance
CRESCENT MANOR REST HOME	GRAFTON	Rest Home	Biweekly, 50%	10/29 - 11/12	59%	In Compliance
CUSHING MANOR COMM.SUPP.FAC.,INC.	BOSTON	Rest Home	Biweekly, 50%	10/29 - 11/12	100%	In Compliance
DAGGETT-CRANDALL NEWCOMB HOME	NORTON	Rest Home	Weekly, 90%	11/05 - 11/12	93%	In Compliance
DALTON REST HOME	WORCESTER	Rest Home	Not In Compliance (Incomplete Reporting)	Not In Compliance (Incomplete Reporting)	N/A	Not In Compliance (Incomplete Reporting)
DARTMOUTH MANOR REST HOME	DARTMOUTH	Rest Home	Biweekly, 50%	10/29 - 11/12	50%	In Compliance
DAUGHTERS OF ST. PAUL RESIDENTIAL CARE FACILITY	JAMAICA PLAIN	Rest Home	Weekly, 90%	11/05 - 11/12	95%	In Compliance
DAVENPORT MEMORIAL HOME	MALDEN	Rest Home	Biweekly, 50%	10/29 - 11/12	52%	In Compliance
DAY BROOK VILLAGE SENIOR LIVING	HOLYOKE	Nursing Facility	Weekly, 90%	11/05 - 11/12	94%	In Compliance
DEDHAM HEALTHCARE	DEDHAM	Nursing Facility	Biweekly, 50%	10/29 - 11/12	60%	In Compliance



Facility Name	City/Town	Facility Type	Test Regimen	Testing Period	Percent of Staff Tested	Current Staff Testing Compliance
DEN-MAR HEALTH AND REHABILITATION CENTER	ROCKPORT	Nursing Facility	Biweekly, 50%	10/29 - 11/12	70%	In Compliance
DEXTER HOUSE HEALTHCARE	MALDEN	Nursing Facility	Biweekly, 50%	10/29 - 11/12	100%	In Compliance
DODGE PARK REST HOME	WORCESTER	Rest Home	In Progress	In Progress	NULL	In Progress
DONNA KAY REST HOME	WORCESTER	Rest Home	Not In Compliance (Incomplete Reporting)	Not In Compliance (Incomplete Reporting)	N/A	Not In Compliance (Incomplete Reporting)
DWYER HOME	WEYMOUTH	Nursing Facility	Biweekly, 50%	10/29 - 11/12	53%	In Compliance
D'YOUVILLE SENIOR CARE	LOWELL	Nursing Facility	Weekly, 90%	11/05 - 11/12	99%	In Compliance
EAST LONGMEADOW SKILLED NURSING CENTER	EAST LONGMEADOW	Nursing Facility	Biweekly, 50%	10/29 - 11/12	78%	In Compliance
EASTPOINTE REHAB CENTER	CHELSEA	Nursing Facility	Not In Compliance (Incomplete Reporting)	Not In Compliance (Incomplete Reporting)	N/A	Not In Compliance (Incomplete Reporting)
ELAINE CENTER AT HADLEY	HADLEY	Nursing Facility	In Progress	In Progress	NULL	In Progress
ELIOT CENTER FOR HEALTH & REHABILITATION	NATICK	Nursing Facility	Weekly, 90%	11/05 - 11/12	100%	In Compliance
ELIZABETH CATHERINE REST HOME	WEYMOUTH	Rest Home	Biweekly, 50%	10/29 - 11/12	54%	In Compliance
ELIZABETH SETON	WELLESLEY	Nursing Facility	Not In Compliance (Incomplete Reporting)	Not In Compliance (Incomplete Reporting)	N/A	Not In Compliance (Incomplete Reporting)
ELLEN RICE REST HOME	SPRINGFIELD	Rest Home	Not In Compliance (Incomplete Reporting)	Not In Compliance (Incomplete Reporting)	N/A	Not In Compliance (Incomplete Reporting)
ELLIS NURSING HOME (THE)	NORWOOD	Nursing Facility	Weekly, 90%	11/05 - 11/12	100%	In Compliance
FAIRHAVEN HEALTHCARE CENTER	LOWELL	Nursing Facility	In Progress	In Progress	55%	In Progress
FAIRMOUNT REST HOME	HYDE PARK	Rest Home	Biweekly, 50%	10/29 - 11/12	100%	In Compliance
FAIRVIEW COMMONS NURSING & REHABILITATION CENTER	GREAT BARRINGTON	Nursing Facility	Biweekly, 50%	10/29 - 11/12	100%	In Compliance
FALL RIVER HEALTHCARE	FALL RIVER	Nursing Facility	Weekly, 90%	11/05 - 11/12	100%	In Compliance
FALL RIVER JEWISH HOME, INC	FALL RIVER	Nursing Facility	Weekly, 90%	11/05 - 11/12	91%	In Compliance
FARREN CARE CENTER	MONTAGUE	Nursing Facility	Biweekly, 50%	10/29 - 11/12	87%	In Compliance
FITCH HOME, INC. (THE)	MELROSE	Rest Home	Biweekly, 50%	10/29 - 11/12	53%	In Compliance



Facility Name	City/Town	Facility Type	Test Regimen	Testing Period	Percent of Staff Tested	Current Staff Testing Compliance
FITCHBURG HEALTHCARE	FITCHBURG	Nursing Facility	Biweekly, 50%	10/29 - 11/12	100%	In Compliance
FITCHBURG REHABILITATION AND NURSING CENTER	FITCHBURG	Nursing Facility	Weekly, 90%	11/05 - 11/12	100%	In Compliance
FULLER HOUSE OF STONEHAM REST HOME	STONEHAM	Rest Home	Biweekly, 50%	10/29 - 11/12	92%	In Compliance
GARDEN PLACE HEALTHCARE	ATTLEBORO	Nursing Facility	Weekly, 90%	11/05 - 11/12	90%	In Compliance
GARDNER REHABILITATION AND NURSING CENTER	GARDNER	Nursing Facility	In Progress	In Progress	NULL	In Progress
GERMAN CENTER FOR EXTENDED CARE	BOSTON	Nursing Facility	Biweekly, 50%	10/29 - 11/12	100%	In Compliance
GLEN RIDGE NURSING CARE CENTER	MEDFORD	Nursing Facility	Weekly, 90%	11/05 - 11/12	98%	In Compliance
GLOUCESTER HEALTHCARE	GLOUCESTER	Nursing Facility	Not In Compliance (Incomplete Reporting)	Not In Compliance (Incomplete Reporting)	N/A	Not In Compliance (Incomplete Reporting)
GOVERNORS CENTER	WESTFIELD	Nursing Facility	Biweekly, 50%	10/29 - 11/12	65%	In Compliance
GREENWOOD NURSING & REHABILITATION CENTER	WAKEFIELD	Nursing Facility	Not In Compliance (Incomplete Reporting)	Not In Compliance (Incomplete Reporting)	N/A	Not In Compliance (Incomplete Reporting)
GUARDIAN CENTER (THE)	BROCKTON	Nursing Facility	In Progress	In Progress	NULL	In Progress
HALCYON HOUSE	METHUEN	Rest Home	Biweekly, 50%	10/29 - 11/12	50%	In Compliance
HALE-BARNARD CORPORATION	BOSTON	Rest Home	Biweekly, 50%	10/29 - 11/12	100%	In Compliance
HANCOCK PARK REHABILITATION AND NURSING CENTER	QUINCY	Nursing Facility	Weekly, 90%	11/05 - 11/12	94%	In Compliance
HANNAH B G SHAW HOME FOR THE AGED	MIDDLEBOROUGH	Nursing Facility and Rest Home	Weekly, 90%	11/05 - 11/12	100%	In Compliance
HANNAH DUSTON HEALTHCARE CENTER	HAVERHILL	Nursing Facility	Biweekly, 50%	10/29 - 11/12	63%	In Compliance
HARBOR HOUSE NURSING & REHABILITATION CENTER	HINGHAM	Nursing Facility	In Progress	In Progress	NULL	In Progress
HATHAWAY MANOR EXTENDED CARE	NEW BEDFORD	Nursing Facility	Weekly, 90%	11/05 - 11/12	100%	In Compliance
HATHORNE HILL	DANVERS	Nursing Facility	Weekly, 90%	11/05 - 11/12	100%	In Compliance
HAVENWOOD REST HOME	NEW BEDFORD	Rest Home	Weekly, 90%	11/05 - 11/12	50%	Not In Compliance
HEATHWOOD HEALTHCARE	NEWTON	Nursing Facility	Biweekly, 50%	10/29 - 11/12	93%	In Compliance



Facility Name	City/Town	Facility Type	Test Regimen	Testing Period	Percent of Staff Tested	Current Staff Testing Compliance
HELLENIC NURSING & REHABILITATION CENTER	CANTON	Nursing Facility	Biweekly, 50%	10/29 - 11/12	100%	In Compliance
HERITAGE HALL EAST	AGAWAM	Nursing Facility	Weekly, 90%	11/05 - 11/12	100%	In Compliance
HERITAGE HALL NORTH	AGAWAM	Nursing Facility	Weekly, 90%	11/05 - 11/12	100%	In Compliance
HERITAGE HALL SOUTH	AGAWAM	Nursing Facility	Weekly, 90%	11/05 - 11/12	97%	In Compliance
HERITAGE HALL WEST	AGAWAM	Nursing Facility	Weekly, 90%	11/05 - 11/12	100%	In Compliance
HERMITAGE HEALTHCARE (THE)	WORCESTER	Nursing Facility	Biweekly, 50%	10/29 - 11/12	77%	In Compliance
HIGHLANDS, THE	FITCHBURG	Nursing Facility	Biweekly, 50%	10/29 - 11/12	67%	In Compliance
HIGHVIEW OF NORTHAMPTON	NORTHAMPTON	Nursing Facility	Biweekly, 50%	10/29 - 11/12	100%	In Compliance
HILLCREST COMMONS NURSING & REHABILITATION CENTER	PITTSFIELD	Nursing Facility	Biweekly, 50%	10/29 - 11/12	99%	In Compliance
HILLSIDE REST HOME	AMESBURY	Rest Home	Biweekly, 50%	10/29 - 11/12	53%	In Compliance
HOLDEN REHABILITATION & NURSING CENTER	HOLDEN	Nursing Facility	In Progress	In Progress	30%	In Progress
HOLY TRINITY EASTERN ORTHODOX N & R CENTER	WORCESTER	Nursing Facility	Not In Compliance (Incomplete Reporting)	Not In Compliance (Incomplete Reporting)	N/A	Not In Compliance (Incomplete Reporting)
HOLYOKE HEALTHCARE CENTER	HOLYOKE	Nursing Facility	Biweekly, 50%	10/29 - 11/12	87%	In Compliance
HOME FOR AGED WOMEN-BROOKHOUSE	SALEM	Rest Home	In Progress	In Progress	54%	In Progress
HOMESTEAD HALL	WORCESTER	Rest Home	Biweekly, 50%	10/29 - 11/12	56%	In Compliance
HUNT NURSING & REHAB CENTER	DANVERS	Nursing Facility	Biweekly, 50%	10/29 - 11/12	97%	In Compliance
IVY HILL COURT, INC	HAVERHILL	Rest Home	Not In Compliance (Incomplete Reporting)	Not In Compliance (Incomplete Reporting)	N/A	Not In Compliance (Incomplete Reporting)
JEANNE JUGAN RESIDENCE	SOMERVILLE	Nursing Facility and Rest Home	Not In Compliance (Incomplete Reporting)	Not In Compliance (Incomplete Reporting)	N/A	Not In Compliance (Incomplete Reporting)
JEFFREY & SUSAN BRUDNICK CENTER FOR LIVING	PEABODY	Nursing Facility	In Progress	In Progress	NULL	In Progress
JESMOND NURSING HOME	NAHANT	Nursing Facility	Weekly, 90%	11/05 - 11/12	100%	In Compliance
JEWISH HEALTHCARE CENTER	WORCESTER	Nursing Facility	Weekly, 90%	11/05 - 11/12	99%	In Compliance
JML CARE CENTER INC	FALMOUTH	Nursing Facility	In Progress	In Progress	NULL	In Progress



Facility Name	City/Town	Facility Type	Test Regimen	Testing Period	Percent of Staff Tested	Current Staff Testing Compliance
JOHN ADAMS HEALTHCARE CENTER	QUINCY	Nursing Facility	Biweekly, 50%	10/29 - 11/12	75%	In Compliance
JOHN SCOTT HOUSE NURSING & REHABILITATION CENTER	BRAINTREE	Nursing Facility	Biweekly, 50%	10/29 - 11/12	55%	In Compliance
JULIAN J LEVITT FAMILY NURSING HOME	LONGMEADOW	Nursing Facility	Weekly, 90%	11/05 - 11/12	99%	In Compliance
KATZMAN FAMILY CENTER FOR LIVING	CHELSEA	Nursing Facility	Weekly, 90%	11/05 - 11/12	100%	In Compliance
KEYSTONE CENTER	LEOMINSTER	Nursing Facility	Weekly, 90%	11/05 - 11/12	98%	In Compliance
KIMBALL FARMS NURSING CARE CENTER	LENOX	Nursing Facility	Weekly, 90%	11/05 - 11/12	98%	In Compliance
KNOLLWOOD NURSING CENTER	WORCESTER	Nursing Facility	In Progress	In Progress	NULL	In Progress
LABELLE'S REST HOME	SHELBURNE	Rest Home	Biweekly, 50%	10/29 - 11/12	100%	In Compliance
LAFAYETTE REHABILITATION & SKILLED NURSING FACILITY	MARBLEHEAD	Nursing Facility	Biweekly, 50%	10/29 - 11/12	60%	In Compliance
LAKEVIEW HOUSE SKLD NRSG AND RESIDENTIAL CARE FAC	HAVERHILL	Nursing Facility and Rest Home	In Progress	In Progress	NULL	In Progress
LANESSA EXTENDED CARE	WEBSTER	Nursing Facility	Weekly, 90%	11/05 - 11/12	100%	In Compliance
LATHROP HOME	NORTHAMPTON	Rest Home	Biweekly, 50%	10/29 - 11/12	52%	In Compliance
LAUREL RIDGE REHAB AND SKILLED CARE CENTER	BOSTON	Nursing Facility	Weekly, 90%	11/05 - 11/12	89%	Not In Compliance
LEDGEWOOD REHABILITATION & SKILLED NURSING CENTER	BEVERLY	Nursing Facility	Weekly, 90%	11/05 - 11/12	100%	In Compliance
LEE HEALTHCARE	LEE	Nursing Facility	Weekly, 90%	11/05 - 11/12	100%	In Compliance
LELAND HOME	WALTHAM	Rest Home	Not In Compliance (Incomplete Reporting)	Not In Compliance (Incomplete Reporting)	N/A	Not In Compliance (Incomplete Reporting)
LEONARD FLORENCE CENTER FOR LIVING	CHELSEA	Nursing Facility	Weekly, 90%	11/5 - 11/12	100%	In Compliance
LIBERTY COMMONS	CHATHAM	Nursing Facility	Weekly, 90%	11/05 - 11/12	100%	In Compliance
LIFE CARE CENTER OF ACTON	ACTON	Nursing Facility	Biweekly, 50%	10/29 - 11/12	100%	In Compliance
LIFE CARE CENTER OF ATTLEBORO	ATTLEBORO	Nursing Facility	Weekly, 90%	11/05 - 11/12	98%	In Compliance
LIFE CARE CENTER OF AUBURN	AUBURN	Nursing Facility	Not In Compliance (Incomplete Reporting)	Not In Compliance (Incomplete Reporting)	N/A	Not In Compliance (Incomplete Reporting)
LIFE CARE CENTER OF LEOMINSTER	LEOMINSTER	Nursing Facility	Biweekly, 50%	10/29 - 11/12	53%	In Compliance



Facility Name	City/Town	Facility Type	Test Regimen	Testing Period	Percent of Staff Tested	Current Staff Testing Compliance
LIFE CARE CENTER OF MERRIMACK VALLEY	BILLERICA	Nursing Facility	Weekly, 90%	11/05 - 11/12	100%	In Compliance
LIFE CARE CENTER OF NASHOBA VALLEY	LITTLETON	Nursing Facility	Not In Compliance (Incomplete Reporting)	Not In Compliance (Incomplete Reporting)	N/A	Not In Compliance (Incomplete Reporting)
LIFE CARE CENTER OF PLYMOUTH	PLYMOUTH	Nursing Facility	Weekly, 90%	11/05 - 11/12	96%	In Compliance
LIFE CARE CENTER OF RAYNHAM	RAYNHAM	Nursing Facility	Biweekly, 50%	10/29 - 11/12	57%	In Compliance
LIFE CARE CENTER OF STONEHAM	STONEHAM	Nursing Facility	In Progress	In Progress	NULL	In Progress
LIFE CARE CENTER OF THE NORTH SHORE	LYNN	Nursing Facility	Biweekly, 50%	10/29 - 11/12	71%	In Compliance
LIFE CARE CENTER OF THE SOUTH SHORE	SCITUATE	Nursing Facility	Not In Compliance (Incomplete Reporting)	Not In Compliance (Incomplete Reporting)	N/A	Not In Compliance (Incomplete Reporting)
LIFE CARE CENTER OF WEST BRIDGEWATER	WEST BRIDGEWATER	Nursing Facility	Weekly, 90%	11/05 - 11/12	98%	In Compliance
LIFE CARE CENTER OF WILBRAHAM	WILBRAHAM	Nursing Facility	Biweekly, 50%	10/29 - 11/12	51%	In Compliance
LIGHTHOUSE NURSING CARE CENTER	REVERE	Nursing Facility	Biweekly, 50%	10/29 - 11/12	72%	In Compliance
LINCOLN HILL MANOR	SPENCER	Rest Home	Not In Compliance (Incomplete Reporting)	Not In Compliance (Incomplete Reporting)	N/A	Not In Compliance (Incomplete Reporting)
LINDA MANOR EXTENDED CARE FACILITY	NORTHAMPTION	Nursing Facility	Biweekly, 50%	10/29 - 11/12	100%	In Compliance
LINDEN PONDS	HINGHAM	Nursing Facility and Rest Home	Weekly, 90%	10/29 - 11/12	100%	In Compliance
LONGMEADOW OF TAUNTON	TAUNTON	Nursing Facility	In Progress	In Progress	NULL	In Progress
LOOMIS LAKESIDE AT REEDS LANDING	SPRINGFIELD	Nursing Facility	Weekly, 90%	11/05 - 11/12	100%	In Compliance
LUTHERAN REHABILITATION & SKILLED CARE CENTER	WORCESTER	Nursing Facility and Rest Home	Weekly, 90%	11/05 - 11/12	98%	In Compliance
LYDIA TAFT HOUSE	UXBRIDGE	Nursing Facility	Weekly, 90%	11/05 - 11/12	100%	In Compliance
LYNN HOME FOR ELDERLY PERSONS	LYNN	Rest Home	Biweekly, 50%	10/29 - 11/12	83%	In Compliance
LYNN SHORE REST HOME	LYNN	Rest Home	Not In Compliance (Incomplete Reporting)	Not In Compliance (Incomplete Reporting)	N/A	Not In Compliance (Incomplete Reporting)
M I NURSING & RESTORATIVE CENTER	LAWRENCE	Nursing Facility	Biweekly, 50%	10/29 - 11/12	100%	In Compliance
MADONNA MANOR NURSING HOME	NORTH ATTLEBORO	Nursing Facility	In Progress	In Progress	NULL	In Progress



Facility Name	City/Town	Facility Type	Test Regimen	Testing Period	Percent of Staff Tested	Current Staff Testing Compliance
MAPLES REHABILITATION & NURSING CENTER	WRENTHAM	Nursing Facility	Biweekly, 50%	10/29 - 11/12	90%	In Compliance
MAPLEWOOD REHAB AND NURSING	AMESBURY	Nursing Facility	Weekly, 90%	11/05 - 11/12	100%	In Compliance
MARIAN MANOR	BOSTON	Nursing Facility and Rest Home	Weekly, 90%	11/05 - 11/12	100%	In Compliance
MARIAN MANOR OF TAUNTON	TAUNTON	Nursing Facility	In Progress	In Progress	NULL	In Progress
MARILLAC RESIDENCE	WELLESLEY	Rest Home	Biweekly, 50%	10/29 - 11/12	89%	In Compliance
MARISTHILL NURSING & REHABILITATION CENTER	WALTHAM	Nursing Facility	Not In Compliance (Incomplete Reporting)	Not In Compliance (Incomplete Reporting)	N/A	Not In Compliance (Incomplete Reporting)
MARLBOROUGH HILLS REHABILITATION & HITH CARE CTR	MARLBOROUGH	Nursing Facility	Weekly, 90%	11/05 - 11/12	100%	In Compliance
MARY ANN MORSE NURSING & REHABILITATION	NATICK	Nursing Facility	Biweekly, 50%	10/29 - 11/12	51%	In Compliance
MARY'S MEADOW AT PROVIDENCE PLACE	HOLYOKE	Nursing Facility	Weekly, 90%	11/05 - 11/12	100%	In Compliance
MASCONOMET HEALTHCARE CENTER	TOPSFIELD	Nursing Facility	In Progress	In Progress	85%	In Progress
MATTAPAN HEALTH & REHABILITATION CENTER	BOSTON	Nursing Facility	Biweekly, 50%	10/29 - 11/12	58%	In Compliance
MAYFLOWER PLACE NURSING & REHABILITATION CENTER	YARMOUTH	Nursing Facility	Biweekly, 50%	10/29 - 11/12	86%	In Compliance
MEADOW GREEN NURSING AND REHABILITATION CENTER	WALTHAM	Nursing Facility	Biweekly, 50%	10/29 - 11/12	95%	In Compliance
MEADOWS OF CENTRAL MASSACHUSETTS (THE)	LEICESTER	Nursing Facility	Biweekly, 50%	10/29 - 11/12	62%	In Compliance
MEDFORD REHABILITATION AND NURSING CENTER	MEDFORD	Nursing Facility	In Progress	In Progress	NULL	In Progress
MEDWAY COUNTRY MANOR SKILLED NURSING & REHABILITATION	MEDWAY	Nursing Facility	Biweekly, 50%	10/29 - 11/12	100%	In Compliance
MELROSE HEALTHCARE	MELROSE	Nursing Facility	Biweekly, 50%	10/29 - 11/12	80%	In Compliance
MERRIMACK VALLEY HEALTH CENTER	AMESBURY	Nursing Facility	Biweekly, 50%	10/29 - 11/12	67%	In Compliance
MILFORD CENTER	MILFORD	Nursing Facility	Biweekly, 50%	10/29 - 11/12	85%	In Compliance



Facility Name	City/Town	Facility Type	Test Regimen	Testing Period	Percent of Staff Tested	Current Staff Testing Compliance
MILL POND REST HOME	ASHLAND	Rest Home	Biweekly, 50%	10/29 - 11/12	46%	Not In Compliance
MONT MARIE REHABILITATION & HEALTHCARE CENTER	HOLYOKE	Nursing Facility	Biweekly, 50%	10/29 - 11/12	84%	In Compliance
MOUNT CARMEL CARE CENTER	LENOX	Nursing Facility	Biweekly, 50%	10/29 - 11/12	70%	In Compliance
MOUNT IDA REST HOME	NEWTON	Rest Home	Biweekly, 50%	10/29 - 11/12	67%	In Compliance
MOUNT SAINT VINCENT CARE CENTER	HOLYOKE	Nursing Facility	Biweekly, 50%	10/29 - 11/12	90%	In Compliance
MT GREYLOCK EXTENDED CARE FACILITY	PITTSFIELD	Nursing Facility	Biweekly, 50%	10/29 - 11/12	100%	In Compliance
MT. PLEASANT HOME	BOSTON	Rest Home	Biweekly, 50%	10/29 - 11/12	100%	In Compliance
NEMASKET HEALTHCARE CENTER	MIDDLEBOROUGH	Nursing Facility	Weekly, 90%	11/05 - 11/12	100%	In Compliance
NEVILLE CENTER AT FRESH POND FOR NURSING & REHAB	CAMBRIDGE	Nursing Facility	Biweekly, 50%	10/29 - 11/12	100%	In Compliance
NEVINS NURSING & REHABILITATION CENTER	METHUEN	Nursing Facility	Weekly, 90%	11/05 - 11/12	99%	In Compliance
NEW BEDFORD JEWISH CONVALESCENT HOME, INC	NEW BEDFORD	Nursing Facility	Biweekly, 50%	10/29 - 11/12	63%	In Compliance
NEW ENGLAND HOMES FOR THE DEAF, INC	DANVERS	Nursing Facility and Rest Home	Weekly, 90%	11/05 - 11/12	92%	In Compliance
NEW ENGLAND PEDIATRIC CARE	BILLERICA	Nursing Facility	Weekly, 90%	11/05 - 11/12	100%	In Compliance
NEWBURYPORT SOCIETY - OF AGED MEN	NEWBURYPORT	Rest Home	Not In Compliance (Incomplete Reporting)	Not In Compliance (Incomplete Reporting)	N/A	Not In Compliance (Incomplete Reporting)
NEWTON WELLESLEY CENTER FOR ALZHEIMER'S CARE	WELLESLEY	Nursing Facility	Weekly, 90%	11/05 - 11/12	99%	In Compliance
NORTH ADAMS COMMONS NURSING & REHABILITATION CENTER	NORTH ADAMS	Nursing Facility	Biweekly, 50%	10/29 - 11/12	81%	In Compliance
NORTH END REHABILITATION AND HEALTHCARE CENTER	BOSTON	Nursing Facility	Weekly, 90%	11/05 - 11/12	100%	In Compliance
NORTHWOOD REHABILITATION & HEALTHCARE CENTER	LOWELL	Nursing Facility	Weekly, 90%	11/05 - 11/12	98%	In Compliance
NORWOOD HEALTHCARE	NORWOOD	Nursing Facility	Weekly, 90%	11/05 - 11/12	97%	In Compliance
NOTRE DAME LONG TERM CARE CENTER	WORCESTER	Nursing Facility	Biweekly, 50%	10/29 - 11/12	100%	In Compliance
OAK KNOLL HEALTHCARE CENTER	FRAMINGHAM	Nursing Facility	Weekly, 90%	11/05 - 11/12	100%	In Compliance



Facility Name	City/Town	Facility Type	Test Regimen	Testing Period	Percent of Staff Tested	Current Staff Testing Compliance
OAKDALE REHABILITATION & SKILLED NURSING CENTER	WEST BOYLSTON	Nursing Facility	Weekly, 90%	11/05 - 11/12	96%	In Compliance
OAKHILL HEALTHCARE	MIDDLEBOROUGH	Nursing Facility	Biweekly, 50%	10/29 - 11/12	60%	In Compliance
OAKS, THE	NEW BEDFORD	Nursing Facility	In Progress	In Progress	NULL	In Progress
OASIS AT DODGE PARK	WORCESTER	Rest Home	Weekly, 90%	11/05 - 11/12	100%	In Compliance
ODD FELLOWS HOME OF MASSACHUSETTS	WORCESTER	Nursing Facility	In Progress	In Progress	NULL	In Progress
OOSTERMAN'S MELROSE REST HOME, INC	MELROSE	Rest Home	Not In Compliance (Incomplete Reporting)	Not In Compliance (Incomplete Reporting)	N/A	Not In Compliance (Incomplete Reporting)
OUR ISLAND HOME	NANTUCKET	Nursing Facility	In Progress	In Progress	NULL	In Progress
OUR LADYS HAVEN OF FAIRHAVEN INC	FAIRHAVEN	Nursing Facility	Weekly, 90%	11/05 - 11/12	98%	In Compliance
OVERLOOK MASONIC HEALTH CENTER	CHARLTON	Nursing Facility and Rest Home	Biweekly, 50%	10/29 - 11/12	59%	In Compliance
OXFORD REHABILITATION & HEALTH CARE CENTER, THE	HAVERHILL	Nursing Facility	Weekly, 90%	11/05 - 11/12	97%	In Compliance
PALM SKILLED NRSING CR & CTR FOR REHAB EXCELLENCE	CHELMSFORD	Nursing Facility	Biweekly, 50%	10/29 - 11/12	100%	In Compliance
PALMER HEALTHCARE CENTER	PALMER	Nursing Facility	Biweekly, 50%	10/29 - 11/12	56%	In Compliance
PARK AVENUE HEALTH CENTER	ARLINGTON	Nursing Facility	Biweekly, 50%	10/29 - 11/12	80%	In Compliance
PARK PLACE REHABILITATION & SKILLED CARE CENTER	BOSTON	Nursing Facility	Biweekly, 50%	10/29 - 11/12	72%	In Compliance
PARKWAY HEALTH AND REHABILITATION CENTER	BOSTON	Nursing Facility	In Progress	In Progress	NULL	In Progress
PARSONS HILL REHABILITATION & HEALTH CARE CENTER	WORCESTER	Nursing Facility	Biweekly, 50%	10/29 - 11/12	39%	Not In Compliance
PAVILION , THE	BARNSTABLE	Nursing Facility	Biweekly, 50%	10/29 - 11/12	69%	In Compliance
PENACOOK PLACE, INC	HAVERHILL	Nursing Facility	Weekly, 90%	11/05 - 11/12	100%	In Compliance
PENNY LANE	FITCHBURG	Rest Home	Weekly, 90%	11/05 - 11/12	100%	In Compliance
PETTEE HOUSE	NEWTON	Rest Home	Biweekly, 50%	10/29 - 11/12	100%	In Compliance
PHILLIPS MANOR NURSING HOME	LYNN	Nursing Facility	Not In Compliance (Incomplete Reporting)	Not In Compliance (Incomplete Reporting)	N/A	Not In Compliance (Incomplete Reporting)



Facility Name	City/Town	Facility Type	Test Regimen	Testing Period	Percent of Staff Tested	Current Staff Testing Compliance
PILGRIM REHABILITATION & SKILLED NURSING CENTER	PEABODY	Nursing Facility	Weekly, 90%	11/05 - 11/12	99%	In Compliance
PINE KNOLL NURSING CENTER	LEXINGTON	Nursing Facility	Not In Compliance (Incomplete Reporting)	Not In Compliance (Incomplete Reporting)	N/A	Not In Compliance (Incomplete Reporting)
PLEASANT ACRES REST HOME LLC	WORCESTER	Rest Home	Biweekly, 50%	10/29 - 11/12	56%	In Compliance
PLEASANT BAY OF BREWSTER REHAB CENTER	BREWSTER	Nursing Facility	Biweekly, 50%	10/29 - 11/12	80%	In Compliance
PLEASANT STREET REST HOME	ATTLEBORO	Rest Home	Not In Compliance (Incomplete Reporting)	Not In Compliance (Incomplete Reporting)	N/A	Not In Compliance (Incomplete Reporting)
PLYMOUTH HARBORSIDE HEALTHCARE	PLYMOUTH	Nursing Facility	Biweekly, 50%	10/29 - 11/12	100%	In Compliance
PLYMOUTH REHABILITATION & HEALTH CARE CENTER	PLYMOUTH	Nursing Facility	In Progress	In Progress	NULL	In Progress
POET'S SEAT HEALTH CARE CENTER	GREENFIELD	Nursing Facility	Biweekly, 50%	10/29 - 11/12	59%	In Compliance
POND HOME	WRENTHAM	Nursing Facility and Rest Home	Biweekly, 50%	10/29 - 11/12	63%	In Compliance
POPE NURSING HOME	WEYMOUTH	Nursing Facility	In Progress	In Progress	NULL	In Progress
PORT HEALTHCARE CENTER	NEWBURYPORT	Nursing Facility	Weekly, 90%	11/05 - 11/12	100%	In Compliance
PRESCOTT HOUSE	NORTH ANDOVER	Nursing Facility	Weekly, 90%	11/05 - 11/12	97%	In Compliance
PRESENTATION REHAB AND SKILLED CARE CENTER	BOSTON	Nursing Facility	Weekly, 90%	11/05 - 11/12	94%	In Compliance
PROVIDENCE HOUSE	KINGSTON	Rest Home	Not In Compliance (Incomplete Reporting)	Not In Compliance (Incomplete Reporting)	N/A	Not In Compliance (Incomplete Reporting)
QUABBIN VALLEY HEALTHCARE	ATHOL	Nursing Facility	Weekly, 90%	11/05 - 11/12	100%	In Compliance
QUABOAG REHABILITATION & SKILLED CARE FACILITY	WEST BROOKFIELD	Nursing Facility	In Progress	In Progress	NULL	In Progress
QUEEN ANNE NURSING HOME, INC	HINGHAM	Nursing Facility	In Progress	In Progress	64%	In Progress
QUINCY HEALTH AND REHABILITATION CENTER LLC	QUINCY	Nursing Facility	Weekly, 90%	11/05 - 11/12	98%	In Compliance
REHABILITATION & NURSING CENTER AT EVERETT (THE)	EVERETT	Nursing Facility	Biweekly, 50%	10/29 - 11/12	98%	In Compliance



Facility Name	City/Town	Facility Type	Test Regimen	Testing Period	Percent of Staff Tested	Current Staff Testing Compliance
RESERVOIR CENTER FOR HEALTH & REHABILITATION, THE	MARLBOROUGH	Nursing Facility	Weekly, 90%	11/05 - 11/12	97%	In Compliance
REVOLUTION CHARLWELL	NORWOOD	Nursing Facility	Not In Compliance (Incomplete Reporting)	Not In Compliance (Incomplete Reporting)	N/A	Not In Compliance (Incomplete Reporting)
REVOLUTION KIMWELL	FALL RIVER	Nursing Facility	Weekly, 90%	11/05 - 11/12	98%	In Compliance
RIVER TERRACE REHABILITATION AND HEALTHCARE CTR	LANCASTER	Nursing Facility	Weekly, 90%	11/05 - 11/12	100%	In Compliance
RIVER VALLEY REST HOME	NORTHAMPTON	Rest Home	Weekly, 90%	11/05 - 11/12	100%	In Compliance
RIVERBEND OF SOUTH NATICK	NATICK	Nursing Facility	Biweekly, 50%	10/29 - 11/12	67%	In Compliance
RIVERCREST LONG TERM CARE	CONCORD	Nursing Facility and Rest Home	Weekly, 90%	11/05 - 11/12	100%	In Compliance
ROCKRIDGE/LAUREL PARK	NORTHAMPTON	Rest Home	Weekly, 90%	11/05 - 11/12	100%	In Compliance
ROSEWOOD MANOR REST HOME	HARWICH	Rest Home	Biweekly, 50%	10/29 - 11/12	56%	In Compliance
ROYAL AT WAYLAND REHABILITATION & NURSING CENTER	WAYLAND	Nursing Facility	Weekly, 90%	10/29 - 11/12	100%	In Compliance
ROYAL BRAINTREE NURSING AND REHABILITATION CENTER	BRAINTREE	Nursing Facility	Weekly, 90%	11/05 - 11/12	100%	In Compliance
ROYAL CAPE COD NURSING & REHABILITATION CENTER	BOURNE	Nursing Facility	Biweekly, 50%	10/29 - 11/12	100%	In Compliance
ROYAL MEADOW VIEW CENTER	NORTH READING	Nursing Facility	Weekly, 90%	11/05 - 11/12	100%	In Compliance
ROYAL MEGANSETT NURSING & REHABILITATION	FALMOUTH	Nursing Facility and Rest Home	Biweekly, 50%	10/29 - 11/12	100%	In Compliance
ROYAL NORWELL NURSING & REHABILITATION CENTER LLC	NORWELL	Nursing Facility	Biweekly, 50%	10/29 - 11/12	99%	In Compliance
ROYAL NURSING CENTER, LLC	FALMOUTH	Nursing Facility	Weekly, 90%	11/05 - 11/12	100%	In Compliance
ROYAL OF COTUIT	MASHPEE	Nursing Facility	Biweekly, 50%	10/29 - 11/12	98%	In Compliance
ROYAL OF FAIRHAVEN NURSING CENTER	FAIRHAVEN	Nursing Facility and Rest Home	Weekly, 90%	11/05 - 11/12	100%	In Compliance
ROYAL WOOD MILL CENTER	LAWRENCE	Nursing Facility	Biweekly, 50%	10/29 - 11/12	71%	In Compliance



Facility Name	City/Town	Facility Type	Test Regimen	Testing Period	Percent of Staff Tested	Current Staff Testing Compliance
SACHEM CENTER FOR HEALTH & REHABILITATION	EAST BRIDGEWATER	Nursing Facility	Biweekly, 50%	10/29 - 11/12	47%	Not In Compliance
SACRED HEART NURSING HOME	NEW BEDFORD	Nursing Facility	In Progress	In Progress	NULL	In Progress
SAINT LUKE'S HOME	SPRINGFIELD	Rest Home	Biweekly, 50%	10/29 - 11/12	100%	In Compliance
SALEM REHAB CENTER	SALEM	Nursing Facility	Biweekly, 50%	10/29 - 11/12	100%	In Compliance
SANCTA MARIA NURSING FACILITY	CAMBRIDGE	Nursing Facility	Biweekly, 50%	10/29 - 11/12	100%	In Compliance
SARAH BRAYTON NURSING CARE CTR	FALL RIVER	Nursing Facility	Weekly, 90%	11/05 - 11/12	94%	In Compliance
SAUGUS REHAB AND NURSING	SAUGUS	Nursing Facility	Weekly, 90%	11/05 - 11/12	85%	Not In Compliance
SAVOY NURSING & REHAB CTR	NEW BEDFORD	Nursing Facility	In Progress	In Progress	58%	In Progress
SEA VIEW CONVALESCENT AND NURSING HOME	ROWLEY	Nursing Facility	Biweekly, 50%	10/29 - 11/12	100%	In Compliance
SEACOAST NURSING & REHABILITATION CENTER INC	GLOUCESTER	Nursing Facility	Biweekly, 50%	10/29 - 11/12	59%	In Compliance
SERENITY HILL NURSING CENTER	WRENTHAM	Nursing Facility	In Progress	In Progress	29%	In Progress
SERENITY REST HOME, LLC	MIDDLEBOROUGH	Rest Home	Not In Compliance (Incomplete Reporting)	Not In Compliance (Incomplete Reporting)	N/A	Not In Compliance (Incomplete Reporting)
SETH MANN 2ND HME FOR AGED/INFI WOM	RANDOLPH	Rest Home	Not In Compliance (Incomplete Reporting)	Not In Compliance (Incomplete Reporting)	N/A	Not In Compliance (Incomplete Reporting)
SEVEN HILLS PEDIATRIC CENTER	GROTON	Nursing Facility	Biweekly, 50%	10/29 - 11/12	63%	In Compliance
SHERRILL HOUSE	BOSTON	Nursing Facility	Weekly, 90%	11/05 - 11/12	86%	Not In Compliance
SHREWSBURY NURSING & REHABILITATION CENTER	SHREWSBURY	Nursing Facility	Weekly, 90%	11/05 - 11/12	92%	In Compliance
SIPPICAN HEALTHCARE CENTER	MARION	Nursing Facility	Weekly, 90%	11/05 - 11/12	98%	In Compliance
SIXTEEN ACRES HEALTHCARE CENTER	SPRINGFIELD	Nursing Facility	Weekly, 90%	11/05 - 11/12	95%	In Compliance
SKILLED NURSING FACILITY AT NORTH HILL (THE)	NEEDHAM	Nursing Facility	Biweekly, 50%	10/29 - 11/12	60%	In Compliance
SOMERSET RIDGE CENTER	SOMERSET	Nursing Facility	Weekly, 90%	11/05 - 11/12	97%	In Compliance
SOPHIA SNOW HOUSE, INC.	BOSTON	Rest Home	Weekly, 90%	11/05 - 11/12	100%	In Compliance



Facility Name	City/Town	Facility Type	Test Regimen	Testing Period	Percent of Staff Tested	Current Staff Testing Compliance
SOUTH COVE MANOR NURSING & REHABILITATION CENTER	QUINCY	Nursing Facility	Biweekly, 50%	10/29 - 11/12	100%	In Compliance
SOUTH DENNIS HEALTHCARE	DENNIS	Nursing Facility	Weekly, 90%	11/05 - 11/12	100%	In Compliance
SOUTHBRIDGE REHABILITATION & HEALTH CARE CENTER	SOUTHBRIDGE	Nursing Facility	Biweekly, 50%	10/29 - 11/12	65%	In Compliance
SOUTHEAST HEALTH CARE CENTER	EASTON	Nursing Facility	Weekly, 90%	11/05 - 11/12	100%	In Compliance
SOUTHPOINTE REHAB CENTER	FALL RIVER	Nursing Facility	Weekly, 90%	11/05 - 11/12	100%	In Compliance
SOUTHSHORE HEALTH CARE CENTER	ROCKLAND	Nursing Facility	Weekly, 90%	11/05 - 11/12	100%	In Compliance
SOUTHWOOD AT NORWELL NURSING CTR	NORWELL	Nursing Facility	Weekly, 90%	11/05 - 11/12	100%	In Compliance
SPAULDING NURSING & THERAPY CENTER - BRIGHTON	BOSTON	Nursing Facility	In Progress	In Progress	NULL	In Progress
SPRINGSIDE REHABILITATION AND SKILLED CARE CENTER	PITTSFIELD	Nursing Facility	Biweekly, 50%	10/29 - 11/12	59%	In Compliance
ST CAMILLUS HEALTH CENTER	NORTHBRIDGE	Nursing Facility	Weekly, 90%	11/05 - 11/12	100%	In Compliance
ST FRANCIS REHABILITATION & NURSING CENTER	WORCESTER	Nursing Facility	Weekly, 90%	11/05 - 11/12	100%	In Compliance
ST JOSEPH MANOR HEALTH CARE INC	BROCKTON	Nursing Facility	Biweekly, 50%	10/29 - 11/12	100%	In Compliance
ST JOSEPH REHAB & NURSING CARE CENTER	BOSTON	Nursing Facility	Biweekly, 50%	10/29 - 11/12	69%	In Compliance
ST MARY HEALTH CARE CENTER	WORCESTER	Nursing Facility	Weekly, 90%	11/05 - 11/12	94%	In Compliance
ST PATRICK'S MANOR	FRAMINGHAM	Nursing Facility	Weekly, 90%	11/05 - 11/12	95%	In Compliance
ST. CHRETIENNE RETIREMENT RES.	MARLBOROUGH	Rest Home	Biweekly, 50%	10/29 - 11/12	63%	In Compliance
ST. JOSEPH'S ABBEY RES.CARE FAC INC.	SPENCER	Rest Home	Biweekly, 50%	10/29 - 11/12	54%	In Compliance
ST. JULIE BILLIART RES. CARE CTR.	IPSWICH	Rest Home	Biweekly, 50%	10/29 - 11/12	53%	In Compliance
STERLING VILLAGE	STERLING	Nursing Facility	Weekly, 90%	11/05 - 11/12	97%	In Compliance
STONE REHABILITATION AND SENIOR LIVING	NEWTON	Nursing Facility	Weekly, 90%	11/05 - 11/12	100%	In Compliance
STONEHEDGE HEALTH CARE CENTER	BOSTON	Nursing Facility	Biweekly, 50%	10/29 - 11/12	70%	In Compliance
SUDBURY PINES EXTENDED CARE	SUDBURY	Nursing Facility	Biweekly, 50%	10/29 - 11/12	51%	In Compliance
SUNNY ACRES NURSING HOME	CHELMSFORD	Nursing Facility	Weekly, 90%	11/05 - 11/12	93%	In Compliance
SUTTON HILL CENTER	NORTH ANDOVER	Nursing Facility	Biweekly, 50%	10/29 - 11/12	100%	In Compliance



Facility Name	City/Town	Facility Type	Test Regimen	Testing Period	Percent of Staff Tested	Current Staff Testing Compliance
SWEET BROOK OF WILLIAMSTOWN REHABILITATION & N CTR*	WILLIAMSTOWN	Nursing Facility	N/A	N/A	N/A	N/A
THE GERMAN HOME	LAWRENCE	Rest Home	Not In Compliance (Incomplete Reporting)	Not In Compliance (Incomplete Reporting)	N/A	Not In Compliance (Incomplete Reporting)
THE WILLOWS AT WORCESTER	WORCESTER	Rest Home	Weekly, 90%	11/05 - 11/12	92%	In Compliance
THOMAS UPHAM HOUSE	MEDFIELD	Nursing Facility	Biweekly, 50%	10/29 - 11/12	99%	In Compliance
TIMBERLYN HEIGHTS NURSING AND REHABILITATION	GREAT BARRINGTON	Nursing Facility	Weekly, 90%	10/29 - 11/12	100%	In Compliance
TIMOTHY DANIELS HOUSE	HOLLISTON	Nursing Facility	Weekly, 90%	11/05 - 11/12	100%	In Compliance
TOWN AND COUNTRY HEALTH CARE CENTER	LOWELL	Nursing Facility	Biweekly, 50%	10/29 - 11/12	91%	In Compliance
TREMONT HEALTH CARE CENTER	WAREHAM	Nursing Facility	In Progress	In Progress	NULL	In Progress
TWIN OAKS REHAB AND NURSING	DANVERS	Nursing Facility	Not In Compliance (Incomplete Reporting)	Not In Compliance (Incomplete Reporting)	N/A	Not In Compliance (Incomplete Reporting)
VERO HEALTH & REHAB OF HAMPDEN	HAMPDEN	Nursing Facility	Biweekly, 50%	10/29 - 11/12	58%	In Compliance
VERO HEALTH & REHAB OF SOUTH HADLEY	SOUTH HADLEY	Nursing Facility	Weekly, 90%	11/05 - 11/12	100%	In Compliance
VERO HEALTH & REHAB OF WILBRAHAM	WILBRAHAM	Nursing Facility	Biweekly, 50%	10/29 - 11/12	66%	In Compliance
VICTORIA HAVEN NURSING FACILITY	NORWOOD	Nursing Facility	Biweekly, 50%	10/29 - 11/12	100%	In Compliance
VILLAGE R.H. 2 OF BROCKTON	BROCKTON	Rest Home	Biweekly, 50%	10/29 - 11/12	100%	In Compliance
VILLAGE REST HOME OF EASTON	EASTON	Rest Home	Biweekly, 50%	10/29 - 11/12	100%	In Compliance
VILLAGE REST HOME OF LEOMINSTER	LEOMINSTER	Rest Home	Biweekly, 50%	10/29 - 11/12	50%	In Compliance
WACHUSETT MANOR	GARDNER	Nursing Facility	Biweekly, 50%	10/29 - 11/12	43%	Not In Compliance
WAKEFIELD CENTER	WAKEFIELD	Nursing Facility	Weekly, 90%	11/05 - 11/12	100%	In Compliance
WALPOLE HEALTHCARE	WALPOLE	Nursing Facility	Biweekly, 50%	10/29 - 11/12	67%	In Compliance
WAREHAM HEALTHCARE	WAREHAM	Nursing Facility	Biweekly, 50%	10/29 - 11/12	66%	In Compliance
WATERTOWN HEALTH CENTER	WATERTOWN	Nursing Facility	Biweekly, 50%	10/29 - 11/12	59%	In Compliance
WATERVIEW LODGE LLC, REHABILITATION & HEALTHCARE	ASHLAND	Nursing Facility	Biweekly, 50%	10/29 - 11/12	86%	In Compliance
WEBSTER MANOR REHABILITATION & HEALTH CARE CENTER	WEBSTER	Nursing Facility	Biweekly, 50%	10/29 - 11/12	61%	In Compliance



Facility Name	City/Town	Facility Type	Test Regimen	Testing Period	Percent of Staff Tested	Current Staff Testing Compliance
WEBSTER PARK REHABILITATION AND HEALTHCARE CENTER	ROCKLAND	Nursing Facility	Not In Compliance (Incomplete Reporting)	Not In Compliance (Incomplete Reporting)	N/A	Not In Compliance (Incomplete Reporting)
WEDGEMERE HEALTHCARE	TAUNTON	Nursing Facility	Biweekly, 50%	10/29 - 11/12	50%	In Compliance
WEST NEWTON HEALTHCARE	NEWTON	Nursing Facility	Biweekly, 50%	10/29 - 11/12	100%	In Compliance
WEST REVERE HEALTH CENTER	REVERE	Nursing Facility	Biweekly, 50%	10/29 - 11/12	100%	In Compliance
WEST ROXBURY HEALTH & REHABILITATION CENTER	BOSTON	Nursing Facility	Biweekly, 50%	10/29 - 11/12	73%	In Compliance
WEST SIDE HOUSE LTC FACILITY	WORCESTER	Nursing Facility	Weekly, 90%	11/05 - 11/12	89%	Not In Compliance
WESTBOROUGH HEALTHCARE	WESTBOROUGH	Nursing Facility	Weekly, 90%	11/05 - 11/12	100%	In Compliance
WESTFIELD CENTER	WESTFIELD	Nursing Facility	Biweekly, 50%	10/29 - 11/12	100%	In Compliance
WESTFIELD GARDENS NURSING AND REHAB	WESTFIELD	Nursing Facility	Not In Compliance (Incomplete Reporting)	Not In Compliance (Incomplete Reporting)	N/A	Not In Compliance (Incomplete Reporting)
WESTFORD HOUSE	WESTFORD	Nursing Facility	Weekly, 90%	11/05 - 11/12	85%	Not In Compliance
WESTVIEW REST HOME	EAST BRIDGEWATER	Rest Home	Biweekly, 50%	10/29 - 11/12	46%	Not In Compliance
WHITTIER BRADFORD TRANSITIONAL CARE UNIT	HAVERHILL	Nursing Facility	Not In Compliance (Incomplete Reporting)	Not In Compliance (Incomplete Reporting)	N/A	Not In Compliance (Incomplete Reporting)
WHITTIER WESTBOROUGH TRANSITIONAL CARE UNIT	WESTBOROUGH	Nursing Facility	Biweekly, 50%	10/29 - 11/12	100%	In Compliance
WILLIAMSTOWN COMMONS NURSING & REHAB	WILLIAMSTOWN	Nursing Facility	Not In Compliance (Incomplete Reporting)	Not In Compliance (Incomplete Reporting)	N/A	Not In Compliance (Incomplete Reporting)
WILLIMANSETT CENTER EAST	CHICOPEE	Nursing Facility	Biweekly, 50%	10/29 - 11/12	63%	In Compliance
WILLIMANSETT CENTER WEST	CHICOPEE	Nursing Facility	Biweekly, 50%	10/29 - 11/12	58%	In Compliance
WILLOW MANOR	LOWELL	Nursing Facility	Weekly, 90%	11/05 - 11/12	97%	In Compliance
WILLOWBROOK MANOR REST HOME	MILLIS	Rest Home	Biweekly, 50%	10/29 - 11/12	53%	In Compliance
WILMINGTON REHAB CENTER	WILMINGTON	Nursing Facility	Biweekly, 50%	10/29 - 11/12	100%	In Compliance
WINCHESTER NURSING CENTER, INC	WINCHESTER	Nursing Facility	Weekly, 90%	11/05 - 11/12	94%	In Compliance
WINDEMERE NURSING & REHAB CTR ON MARTHAS VINEYARD	OAK BLUFFS	Nursing Facility and Rest Home	Biweekly, 50%	10/29 - 11/12	61%	In Compliance



Facility Name	City/Town	Facility Type	Test Regimen	Testing Period	Percent of Staff Tested	Current Staff Testing Compliance
WINDSOR NURSING & RETIREMENT HOME	YARMOUTH	Nursing Facility	Weekly, 90%	11/05 - 11/12	100%	In Compliance
WINGATE AT CHESTNUT HILL	BROOKLINE	Nursing Facility	Weekly, 90%	11/05 - 11/12	100%	In Compliance
WINGATE AT HARWICH	HARWICH	Nursing Facility	Weekly, 90%	11/05 - 11/12	100%	In Compliance
WINGATE AT HAVERHILL	HAVERHILL	Nursing Facility	Weekly, 90%	11/05 - 11/12	89%	Not In Compliance
WINGATE AT NEEDHAM	NEEDHAM	Nursing Facility	Weekly, 90%	11/05 - 11/12	100%	In Compliance
WINGATE AT NORTON	NORTON	Nursing Facility	Weekly, 90%	11/05 - 11/12	100%	In Compliance
WINGATE AT SHARON	SHARON	Nursing Facility	Not In Compliance (Incomplete Reporting)	Not In Compliance (Incomplete Reporting)	N/A	Not In Compliance (Incomplete Reporting)
WINGATE AT SILVER LAKE	KINGSTON	Nursing Facility	Weekly, 90%	11/05 - 11/12	100%	In Compliance
WINGATE AT WESTON*	WESTON	Nursing Facility	N/A	N/A	N/A	N/A
WINTER HILL REST HOME	WORCESTER	Rest Home	Not In Compliance (Incomplete Reporting)	Not In Compliance (Incomplete Reporting)	N/A	Not In Compliance (Incomplete Reporting)
WOBURN NURSING CENTER, INC	WOBURN	Nursing Facility	Not In Compliance (Incomplete Reporting)	Not In Compliance (Incomplete Reporting)	N/A	Not In Compliance (Incomplete Reporting)
WORCESTER HEALTH CENTER	WORCESTER	Nursing Facility	Weekly, 90%	11/05 - 11/12	94%	In Compliance
WORCESTER REHABILITATION & HEALTH CARE CENTER	WORCESTER	Nursing Facility	In Progress	In Progress	NULL	In Progress



Massachusetts Department of Public Health COVID-19 Dashboard Infection Control Surveys

DPH serves as the State Survey Agency (SA) that submits COVID-19 nursing home data on behalf of Massachusetts to the Centers for Medicare & Medicaid Services (CMS). As outlined in the <u>June 1st CMS memorandum</u> CMS updated its COVID-19 reporting requirements to ensure 100% of Medicare- and Medicaid-certified nursing homes receive on-site review to mitigate the spread of COVID-19. Reporting requirements apply *only* to Medicare- and Medicaid-certified nursing homes, not *all* facilities in the state.

Multiple Surveys Explained: CMS requires states perform COVID-19 survey activities in addition to completing the required Focused Infection Control surveys of 100% of Medicare- and Medicaid-certified nursing homes by July 31, 2020. Additionally, CMS requires states perform on-site infection control surveys within three-to-five days of identification of any nursing home with three or more new COVID-19 suspected and confirmed cases since their last National Healthcare Safety Network (NHSN) COVID-19 report or any nursing home in which one confirmed resident case is present in a facility that was previously COVID-free. As facilities may require a number of on-site infection control surveys, we show here the results of the five most recent surveys.

Deficiencies Explained:

- The severity level reflects the impact of the deficiency and is categorized by four levels of harm.
- The **scope** level of a deficiency reflects how many residents were affected by the deficiency.
- For each deficiency, the DPH survey team determines the level of harm (**severity**) to the resident or resident(s) involved and then determines the **scope** of the problem within the nursing home.
- The team assigns an alphabetical Severity and Scope value to the deficiency. In the report below, the alphabetical values are A through L. Values closer to A signify lower scope and severity. Values closer to L (i.e. G or higher) signify higher scope and severity.
- The key at the bottom of each page indicates the level of deficiencies reported, which corresponds to dots of different colors:
 Green = Deficiency-free survey; Yellow = D-level deficiency; Pink = E/F-level deficiency; Red = G or higher

372 facilities received a combined total of 1,054 Infection Control Surveys between June 1 and October 30. Between October 26-30, 2020, 42 new surveys were mailed to facilities. Of those 42 new surveys:

New Surveys With 2+ Deficiencies	0 Facilities
New Surveys With 1 Deficiencies	8 Facilities
New Surveys With 0 Deficiencies	34 Facilities

The Centers for Medicare and Medicaid Services (CMS) requires infection control surveys to be conducted at all Medicare- and Medicaid-certified nursing homes as defined in the following link: https://www.cms.gov/files/document/qso-20-31-all.pdf. DPH conducts these surveys on behalf of CMS.

Some facilities that meet certain CMS requirements have been surveyed more than once. Follow-up infection control surveys must be conducted within three-to-five days when: (1) one confirmed COVID-19 case is reported in a nursing home that previously did not have any COVID-19 cases, and (2) three or more new suspected and confirmed cases are reported in nursing homes in one week that had previously reported a case.

Reflects surveys processed between June 1, 2020 ar	nd October 30, 2020	KEY: Green =	Deficiency-free survey	; Yellow = D-level de	eficiency; Pink = E/F-le	evel deficiency; Red = G o		
1,054 Surveys completed and mailed as of Oct	ober 30, 2020			higher				
Survey		Most Recent Survey First						
Facility Name	Town	1	2	3	4	5		
ABERJONA NURSING CENTER, INC	WINCHESTER		\bigcirc					
ACADEMY MANOR	ANDOVER							
ADVINIA CARE AT PROVINCETOWN	PROVINCETOWN							
ADVOCATE HEALTHCARE OF EAST BOSTON, LLC	BOSTON							
AGAWAM HEALTHCARE	AGAWAM	\bigcirc						
ALDEN COURT NURSING CARE & REHABILITATION CENTER	FAIRHAVEN							
ALLIANCE HEALTH AT ABBOTT	LYNN							
ALLIANCE HEALTH AT BALDWINVILLE	TEMPLETON							
ALLIANCE HEALTH AT BRAINTREE	BRAINTREE							
ALLIANCE HEALTH AT DEVEREUX	MARBLEHEAD							
ALLIANCE HEALTH AT MARIE ESTHER	MARLBOROUGH							
ALLIANCE HEALTH AT MARINA BAY	QUINCY							
ALLIANCE HEALTH AT ROSEWOOD	PEABODY							
ALLIANCE HEALTH AT WEST ACRES	BROCKTON							
APPLE VALLEY CENTER	AYER							
ARMENIAN NURSING & REHABILITATION CENTER	BOSTON							
ATTLEBORO HEALTHCARE	ATTLEBORO							
BAKER-KATZ SKILLED NURSING AND REHABILITATION CTR	HAVERHILL							
BAYPATH AT DUXBURY NURSING & REHABILITATION CTR	DUXBURY							
BAYPOINTE REHAB CENTER	BROCKTON							
BEAR HILL HEALTHCARE AND REHABILITATION CENTER	STONEHAM		\bigcirc					
BEAR MOUNTAIN AT ANDOVER	ANDOVER							
BEAR MOUNTAIN AT READING	READING							
BEAR MOUNTAIN AT SUDBURY	SUDBURY							
BEAR MOUNTAIN AT WEST SPRINGFIELD	WEST SPRINGFIELD							
BEAR MOUNTAIN AT WORCESTER	WORCESTER							
BEAUMONT AT UNIVERSITY CAMPUS	WORCESTER							
BEAUMONT REHAB & SKILLED NURSING CTR - NATICK	NATICK		\bigcirc					
BEAUMONT REHAB & SKILLED NURSING CTR - NORTHBORO	NORTHBOROUGH							

BEAUMONT REHAB & SKILLED NURSING CTR - NORTHBRIDGE	NORTHBRIDGE				
BEAUMONT REHAB & SKILLED NURSING CTR - WESTBORO	WESTBOROUGH				
BELMONT MANOR NURSING HOME, IN	BELMONT				
BELVIDERE HEALTHCARE CENTER	LOWELL	Ŏ			
BENCHMARK SNR LIVING AT THE COMMONS IN LINCOLN SNF	LINCOLN	Ŏ			
BENJAMIN HEALTHCARE CENTER	BOSTON	Ŏ	0		
BERKELEY RETIREMENT HOME, THE	LAWRENCE		Ŏ		
BERKSHIRE PLACE	PITTSFIELD				
BERKSHIRE REHABILITATION & SKILLED CARE CENTER	SANDISFIELD	<u> </u>			
BETHANY SKILLED NURSING FACILITY	FRAMINGHAM	Ŏ			
BLAIRE HOUSE OF MILFORD	MILFORD	Ŏ			
BLAIRE HOUSE OF TEWKSBURY	TEWKSBURY		0		
BLAIRE HOUSE OF WORCESTER	WORCESTER				
BLUE HILLS HEALTH AND REHABILITATION CENTER	STOUGHTON	Ŏ	Ŏ	Ŏ	
BLUEBERRY HILL REHABILITATION AND HEALTHCARE CTR	BEVERLY				
BOSTON HOME, INC (THE)	BOSTON				
BOSTONIAN NURSING CARE & REHABILITATION CTR, THE	BOSTON				
BOURNE MANOR EXTENDED CARE FACILITY	BOURNE	\bigcirc			
BRAINTREE MANOR HEALTHCARE	BRAINTREE				
BRANDON WOODS OF DARTMOUTH	DARTMOUTH				
BRANDON WOODS OF NEW BEDFORD	NEW BEDFORD				
BRENTWOOD REHABILITATION AND HEALTHCARE CTR (THE)	DANVERS				
BRIARWOOD REHABILITATION & HEALTHCARE CENTER	NEEDHAM		\bigcirc		
BRIDGEWATER NURSING HOME	BRIDGEWATER				
BRIGHAM HEALTH AND REHABILITATION CENTER	NEWBURYPORT	\bigcirc	\bigcirc		
BRIGHTON HOUSE REHABILITATION & NURSING CENTER	BOSTON	\bigcirc	\bigcirc		
BROCKTON HEALTH CENTER	BROCKTON				
BROOKHAVEN AT LEXINGTON	LEXINGTON	\bigcirc			
BROOKSIDE REHABILITATION AND HEALTHCARE CENTER	WEBSTER				
BRUSH HILL CARE CENTER	MILTON				
BUCKLEY-GREENFIELD HEALTHCARE CENTER	GREENFIELD				
CAMBRIDGE REHABILITATION & NURSING CENTER	CAMBRIDGE				
CAMPION HEALTH & WELLNESS, INC	WESTON				
CAPE HERITAGE REHABILITATION & HEALTH CARE CENTER	SANDWICH	\bigcirc	\bigcirc		
CAPE REGENCY REHABILITATION & HEALTH CARE CENTER	BARNSTABLE				
CARDIGAN NURSING & REHABILITATION CENTER	SCITUATE				
CARE ONE AT BROOKLINE	BROOKLINE				
CARE ONE AT CONCORD	CONCORD				
CARE ONE AT ESSEX PARK	BEVERLY				
CARE ONE AT HOLYOKE	HOLYOKE		\bigcirc		
CARE ONE AT LEXINGTON	LEXINGTON				

CARE ONE AT LOWELL	LOWELL					
CARE ONE AT MILLBURY	MILLBURY					
CARE ONE AT NEW BEDFORD	NEW BEDFORD					
CARE ONE AT NEWTON	NEWTON	Ŏ				
CARE ONE AT NORTHAMPTON	NORTHAMPTON					
CARE ONE AT PEABODY	PEABODY					
CARE ONE AT RANDOLPH	RANDOLPH					
CARE ONE AT REDSTONE	EAST LONGMEADOW	Ŏ	Ŏ			
CARE ONE AT WEYMOUTH	WEYMOUTH	Ŏ				
CARE ONE AT WILMINGTON	WILMINGTON	Ŏ				
CARLETON-WILLARD VILLAGE RETIREMENT & NURSING CTR	BEDFORD	ŏ	ŏ			
CARLYLE HOUSE	FRAMINGHAM	Ŏ	Ŏ			
CARVALHO GROVE HEALTH AND REHABILITATION CENTER	FALL RIVER		Ŏ	Ŏ	Ŏ	
CASA DE RAMANA REHABILITATION CENTER	FRAMINGHAM		Ŏ	Ŏ	Õ	
CATHOLIC MEMORIAL HOME	FALL RIVER	Õ	Ŏ	Ó	Õ	
CEDAR VIEW REHABILITATION AND HEALTHCARE CENTER	METHUEN	0	Ŏ			
CEDARWOOD GARDENS	FRANKLIN	Ŏ	Ŏ			
CENTER FOR EXTENDED CARE AT AMHERST	AMHERST	Ŏ				
CHAPIN CENTER	SPRINGFIELD	Ŏ				
CHARLENE MANOR EXTENDED CARE FACILITY	GREENFIELD					
CHESTNUT HILL OF EAST LONGMEADOW	EAST LONGMEADOW					
CHESTNUT WOODS REHABILITATION AND HEALTHCARE CTR	SAUGUS					
CHETWYNDE HEALTHCARE	NEWTON					
CHICOPEE REHABILITATION AND NURSING	CHICOPEE		\bigcirc	\bigcirc		
CHRISTOPHER HOUSE OF WORCESTER	WORCESTER	\bigcirc				\bigcirc
CLIFTON REHABILITATION NURSING CENTER	SOMERSET	\bigcirc				
COLEMAN HOUSE	NORTHBOROUGH	\bigcirc				
COLONY CENTER FOR HEALTH & REHABILITATION	ABINGTON	\bigcirc				
COMMONS RESIDENCE AT ORCHARD COVE	CANTON					\bigcirc
CONTINUING CARE AT BROOKSBY VILLAGE	PEABODY					
COPLEY AT STOUGHTON - BAYSTATE CONSOLIDATED PROPER	STOUGHTON		\bigcirc			
COUNTRY CENTER FOR HEALTH & REHABILITATION	NEWBURYPORT		\bigcirc			
COUNTRY GARDENS HEALTH AND REHABILITATION CENTER	SWANSEA					
COUNTRYSIDE HEALTH CARE OF MILFORD	MILFORD	\bigcirc				
COURTYARD NURSING CARE CENTER	MEDFORD					
CRANEVILLE PLACE REHABILITATION & SKILLED CARE CT	DALTON					
DAY BROOK VILLAGE SENIOR LIVING	HOLYOKE					
DEDHAM HEALTHCARE	DEDHAM					
DEN-MAR HEALTH AND REHABILITATION CENTER	ROCKPORT					
DEXTER HOUSE HEALTHCARE	MALDEN	\bigcirc				
DWYER HOME	WEYMOUTH					

D'YOUVILLE CARE FOR ADVANCED THERAPY	LOWELL					
D'YOUVILLE SENIOR CARE	LOWELL	Ŏ	Ŏ			
EAST LONGMEADOW SKILLED NURSING CENTER	EAST LONGMEADOW	Ĭ	Ŏ	Ŏ	0	\bigcirc
EASTPOINTE REHAB CENTER	CHELSEA					
ELAINE CENTER AT HADLEY	HADLEY					
ELIOT CENTER FOR HEALTH & REHABILITATION	NATICK					
ELIZABETH SETON	WELLESLEY					
ELLIS NURSING HOME (THE)	NORWOOD					
ELMHURST HEALTHCARE (THE)	MELROSE					
EMERSON REHABILITATION & TRANSITIONAL CARE UNIT	CONCORD					
FAIRHAVEN HEALTHCARE CENTER	LOWELL					
FAIRVIEW COMMONS NURSING & REHABILITATION CENTER	GREAT BARRINGTON	\bigcirc				
FALL RIVER HEALTHCARE	FALL RIVER					
FALL RIVER JEWISH HOME, INC	FALL RIVER	\bigcirc	\bigcirc			
FARREN CARE CENTER	MONTAGUE					
FITCHBURG HEALTHCARE	FITCHBURG					
FITCHBURG REHABILITATION AND NURSING CENTER	FITCHBURG					
FOREMOST AT SHARON LLC	SHARON					
GARDEN PLACE HEALTHCARE	ATTLEBORO					
GARDNER REHABILITATION AND NURSING CENTER	GARDNER					
GERMAN CENTER FOR EXTENDED CARE	BOSTON					
GLEN RIDGE NURSING CARE CENTER	MEDFORD					
GLOUCESTER HEALTHCARE	GLOUCESTER					
GOVERNORS CENTER	WESTFIELD		\bigcirc	\bigcirc	\bigcirc	
GREENWOOD NURSING & REHABILITATION CENTER	WAKEFIELD					
GUARDIAN CENTER (THE)	BROCKTON					
HANCOCK PARK REHABILITATION AND NURSING CENTER	QUINCY		\bigcirc			
HANNAH B G SHAW HOME	MIDDLEBOROUGH					
HANNAH DUSTON HEALTHCARE CENTER	HAVERHILL		\bigcirc		\bigcirc	
HARBOR HOUSE NURSING & REHABILITATION CENTER	HINGHAM					
HATHAWAY MANOR EXTENDED CARE	NEW BEDFORD					
HATHORNE HILL	DANVERS					
HEATHWOOD HEALTHCARE	NEWTON					
HELLENIC NURSING & REHABILITATION CENTER	CANTON					
HERITAGE HALL NORTH	AGAWAM					
HERITAGE HALL SOUTH	AGAWAM					
HERITAGE HALL WEST	AGAWAM					
HERMITAGE HEALTHCARE (THE)	WORCESTER					
HIGHLANDS, THE	FITCHBURG					
HIGHVIEW OF NORTHAMPTON	NORTHAMPTON					
HILLCREST COMMONS NURSING & REHABILITATION CENTER	PITTSFIELD					

HOLDEN REHABILITATION & NURSING CENTER	HOLDEN					
HOLY TRINITY EASTERN ORTHODOX N & R CENTER	WORCESTER	Ŏ	Ŏ			
HOLYOKE HEALTHCARE CENTER	HOLYOKE	Ŏ	Ŏ	Ŏ	Ŏ	
HUNT NURSING & REHAB CENTER	DANVERS		Ŏ			
JEFFREY & SUSAN BRUDNICK CENTER FOR LIVING	PEABODY	Ŏ	Ŏ			
JESMOND NURSING HOME	NAHANT		Ŏ			
JEWISH HEALTHCARE CENTER	WORCESTER		Ŏ			
JML CARE CENTER INC	FALMOUTH	<u> </u>		<u> </u>		
JOHN ADAMS HEALTHCARE CENTER	QUINCY		Ō			
JOHN SCOTT HOUSE NURSING & REHABILITATION CENTER	BRAINTREE	Ŏ	Ŏ			
JULIAN J LEVITT FAMILY NURSING HOME	LONGMEADOW	Ŏ	Ĭ	<u> </u>		
KATZMAN FAMILY CENTER FOR LIVING	CHELSEA					
KEYSTONE CENTER	LEOMINSTER					
KIMBALL FARMS NURSING CARE CENTER	LENOX		Ō			
KNOLLWOOD NURSING CENTER	WORCESTER		Ō			
LAFAYETTE REHABILITATION & SKILLED NURSING FACILIT	MARBLEHEAD					
LAKEVIEW HOUSE SKLD NRSG AND RESIDENTIAL CARE FAC	HAVERHILL		Ō		\bigcirc	
LANESSA EXTENDED CARE	WEBSTER					
LASELL HOUSE	NEWTON	\bigcirc				
LAUREL RIDGE REHAB AND SKILLED CARE CENTER	BOSTON	\bigcirc				
LEDGEWOOD REHABILITATION & SKILLED NURSING CENTER	BEVERLY	\bigcirc				
LEE HEALTHCARE	LEE	\bigcirc				
LEONARD FLORENCE CENTER FOR LIVING	CHELSEA	\bigcirc				
LIBERTY COMMONS	СНАТНАМ					
LIFE CARE CENTER OF ACTON	ACTON	\bigcirc				
LIFE CARE CENTER OF ATTLEBORO	ATTLEBORO	\bigcirc				
LIFE CARE CENTER OF AUBURN	AUBURN					
LIFE CARE CENTER OF LEOMINSTER	LEOMINSTER	\bigcirc				
LIFE CARE CENTER OF MERRIMACK VALLEY	BILLERICA					
LIFE CARE CENTER OF NASHOBA VALLEY	LITTLETON	\bigcirc	\bigcirc			
LIFE CARE CENTER OF PLYMOUTH	PLYMOUTH		\bigcirc			
LIFE CARE CENTER OF RAYNHAM	RAYNHAM					
LIFE CARE CENTER OF STONEHAM	STONEHAM					
LIFE CARE CENTER OF THE NORTH SHORE	LYNN		\bigcirc	\bigcirc		
LIFE CARE CENTER OF THE SOUTH SHORE	SCITUATE					
LIFE CARE CENTER OF WEST BRIDGEWATER	WEST BRIDGEWATER					
LIFE CARE CENTER OF WILBRAHAM	WILBRAHAM					
LIGHTHOUSE NURSING CARE CENTER	REVERE					
LINDA MANOR EXTENDED CARE FACILITY	NORTHAMPTON					
LINDEN PONDS	HINGHAM		\bigcirc			
LONGMEADOW OF TAUNTON	TAUNTON					

LOOMIS LAKESIDE AT REEDS LANDING	SPRINGFIELD			
LUTHERAN REHABILITATION & SKILLED CARE CENTER	WORCESTER			
LYDIA TAFT HOUSE	UXBRIDGE			
M I NURSING & RESTORATIVE CENTER	LAWRENCE			
MADONNA MANOR NURSING HOME	NORTH ATTLEBORO			
MAPLES REHABILITATION & NURSING CENTER	WRENTHAM			
MAPLEWOOD REHABILITATION & NORSING CENTER	AMESBURY			
MARIAN MANOR	BOSTON		 	
MARIAN MANOR MARIAN MANOR OF TAUNTON	TAUNTON			
MARISTHILL NURSING & REHABILITATION CENTER	WALTHAM			
MARLBOROUGH HILLS REHABILITATION & HLTH CARE CTR	MARLBOROUGH			
MAREBOROUGH HILLS REHABILITATION & HETH CARE CTR	NATICK			
MARY'S MEADOW AT PROVIDENCE PLACE	HOLYOKE		 	
MARTS MEADOW AT PROVIDENCE PLACE	TOPSFIELD		 	
MATTAPAN HEALTH & REHABILITATION CENTER	BOSTON		 	
MAYELOWER PLACE NURSING & REHABILITATION CENTER	YARMOUTH			
MEADOW GREEN NURSING AND REHABILITATION CENTER	WALTHAM			
MEADOW GREEN NORSING AND REHABILITATION CENTER	LEICESTER			
MEADOWS OF CENTRAL MASSACHOSETTS (THE)	NORTH ANDOVER			
MEADOWS, THE MEDFORD REHABILITATION AND NURSING CENTER	MEDFORD	 		
MEDIORD REHABILITATION AND NORSING CENTER	MEDWAY			
MELROSE HEALTHCARE	MELROSE		 	
MEMORY SUPPORT OF HERITAGE HALL	AGAWAM			
MILFORD CENTER	MILFORD			
MONT MARIE REHABILITATION & HEALTHCARE CENTER	HOLYOKE			
MOUNT CARMEL CARE CENTER	LENOX			
	HOLYOKE			
MT GREYLOCK EXTENDED CARE FACILITY	PITTSFIELD			
NEMASKET HEALTHCARE CENTER	MIDDLEBOROUGH			
NEVILLE CENTER AT FRESH POND FOR NURSING & REHAB	CAMBRIDGE			
NEVICE CERTER AT TRESH FORD FOR NORSING & RELIAB	METHUEN			
NEW BEDFORD JEWISH CONVALESCENT HOME, INC	NEW BEDFORD			
NEW ENGLAND HOMES FOR THE DEAF, INC	DANVERS			
NEW ENGLAND PEDIATRIC CARE	BILLERICA			
NEW ENGLAND FLOIDTING CARE	STOUGHTON		 	
NEW ENGLAND SHALLOSPITAL TRANSITIONAL CARE ONT	DEDHAM			
NEWTON WELLESLEY CENTER FOR ALZHEIMER'S CARE	WELLESLEY			
NORTH ADAMS COMMONS NURSING & REHABILITATION CENTE	NORTH ADAMS			
NORTH ADAMS COMMONS NORSING & REHABILITATION CENTE	BOSTON		 	
NORTH END REHABILITATION AND HEALTHCARE CENTER	LOWELL		 	
NORWOOD HEALTHCARE	NORWOOD		 	

NOTRE DAME LONG TERM CARE CENTER	WORCESTER					
OAK KNOLL HEALTHCARE CENTER	FRAMINGHAM		0			
OAKDALE REHABILITATION & SKILLED NURSING CENTER	WEST BOYLSTON	Ŏ	Ŏ	Ŏ		
OAKHILL HEALTHCARE	MIDDLEBOROUGH					
OAKS, THE	NEW BEDFORD					
ODD FELLOWS HOME OF MASSACHUSETTS	WORCESTER					
OUR LADYS HAVEN OF FAIRHAVEN INC	FAIRHAVEN					
OVERLOOK MASONIC HEALTH CENTER	CHARLTON					
OXFORD REHABILITATION & HEALTH CARE CENTER, THE	HAVERHILL	\bigcirc				
PALM SKILLED NRSING CR & CTR FOR REHAB EXCELLENCE	CHELMSFORD					
PALMER HEALTHCARE CENTER	PALMER					
PARK AVENUE HEALTH CENTER	ARLINGTON					
PARK PLACE REHABILITATION & SKILLED CARE CENTER	BOSTON	\bigcirc				
PARKWAY HEALTH AND REHABILITATION CENTER	BOSTON			0		
PARSONS HILL REHABILITATION & HEALTH CARE CENTER	WORCESTER					
PAVILION , THE	BARNSTABLE					
PENACOOK PLACE, INC	HAVERHILL	\bigcirc	\bigcirc			
PHILLIPS MANOR NURSING HOME	LYNN					
PILGRIM REHABILITATION & SKILLED NURSING CENTER	PEABODY					
PINE KNOLL NURSING CENTER	LEXINGTON					
PLEASANT BAY OF BREWSTER REHAB CENTER	BREWSTER		\bigcirc			
PLYMOUTH HARBORSIDE HEALTHCARE	PLYMOUTH					
PLYMOUTH REHABILITATION & HEALTH CARE CENTER	PLYMOUTH		\bigcirc		\bigcirc	\bigcirc
POET'S SEAT HEALTH CARE CENTER	GREENFIELD					
POPE NURSING HOME	WEYMOUTH					
PORT HEALTHCARE CENTER	NEWBURYPORT		\bigcirc	\bigcirc	\bigcirc	
PRESCOTT HOUSE	NORTH ANDOVER				\bigcirc	\bigcirc
PRESENTATION REHAB AND SKILLED CARE CENTER	BOSTON	\bigcirc	\bigcirc		\bigcirc	
QUABBIN VALLEY HEALTHCARE	ATHOL					
QUABOAG REHABILITATION & SKILLED CARE FACILITY	WEST BROOKFIELD					
QUEEN ANNE NURSING HOME, INC	HINGHAM	\bigcirc	\bigcirc			
QUINCY HEALTH AND REHABILITATION CENTER LLC	QUINCY					
RECUPERATIVE SERVICES UNIT-HEBREW REHAB CENTER	BOSTON		\bigcirc			
REHABILITATION & NURSING CENTER AT EVERETT (THE)	EVERETT					
RENAISSANCE MANOR ON CABOT	HOLYOKE					
RESERVOIR CENTER FOR HEALTH & REHABILITATION, THE	MARLBOROUGH					
REVOLUTION CHARLWELL	NORWOOD					
REVOLUTION KIMWELL	FALL RIVER					
RIVER TERRACE REHABILITATION AND HEALTHCARE CTR	LANCASTER					
RIVERBEND OF SOUTH NATICK	NATICK					
RIVERCREST LONG TERM CARE	CONCORD					

ROYAL AT WAYLAND REHABILITATION AND NURSING CENTER	WAYLAND					
ROYAL BRAINTREE NURSING AND REHABILITATION CENTER	BRAINTREE					
ROYAL CAPE COD NURSING & REHABILITATION CENTER	BOURNE					
ROYAL MEADOW VIEW CENTER	NORTH READING					
ROYAL MEGANSETT NURSING & REHABILITATION	FALMOUTH	Ŏ				
ROYAL NORWELL NURSING & REHABILITATION CENTER LLC	NORWELL		Ŏ			
ROYAL NURSING CENTER, LLC	FALMOUTH		Ŏ			
ROYAL OF COTUIT	MASHPEE					
ROYAL OF FAIRHAVEN NURSING CENTER	FAIRHAVEN					
ROYAL WOOD MILL CENTER	LAWRENCE	Ŏ				
SACHEM CENTER FOR HEALTH & REHABILITATION	EAST BRIDGEWATER	Ŏ				
SACRED HEART NURSING HOME	NEW BEDFORD	Ŏ				
SALEM REHAB CENTER	SALEM	Ŏ	\bigcirc			
SANCTA MARIA NURSING FACILITY	CAMBRIDGE	0	Ŏ	Ŏ		
SARAH BRAYTON NURSING CARE CTR	FALL RIVER		Ō			
SAUGUS REHAB AND NURSING	SAUGUS					
SAVOY NURSING & REHAB CTR	NEW BEDFORD	\bigcirc	Ó			
SEA VIEW CONVALESCENT AND NURSING HOME	ROWLEY					
SEACOAST NURSING & REHABILITATION CENTER INC	GLOUCESTER	\bigcirc				
SERENITY HILL NURSING CENTER	WRENTHAM					
SEVEN HILLS PEDIATRIC CENTER	GROTON					
SHERRILL HOUSE	BOSTON					
SHREWSBURY NURSING & REHABILITATION CENTER	SHREWSBURY		\bigcirc	\bigcirc	\bigcirc	
SIPPICAN HEALTHCARE CENTER	MARION					
SIXTEEN ACRES HEALTHCARE CENTER	SPRINGFIELD					
SKILLED NURSING FACILITY AT NORTH HILL (THE)	NEEDHAM		\bigcirc	\bigcirc		
SOLDIERS HOME IN MASSACHUSETTS	CHELSEA			\bigcirc	\bigcirc	
SOMERSET RIDGE CENTER	SOMERSET	\bigcirc	\bigcirc	\bigcirc		
SOUTH COVE MANOR NURSING & REHABILITATION CENTER	QUINCY					
SOUTH DENNIS HEALTHCARE	DENNIS					
SOUTHBRIDGE REHABILITATION & HEALTH CARE CENTER	SOUTHBRIDGE	\bigcirc	\bigcirc	\bigcirc		
SOUTHEAST HEALTH CARE CENTER	EASTON					
SOUTHPOINTE REHAB CENTER	FALL RIVER					
SOUTHSHORE HEALTH CARE CENTER	ROCKLAND					
SOUTHWOOD AT NORWELL NURSING CTR	NORWELL	\bigcirc				
SPAULDING NURSING & THERAPY CENTER - BRIGHTON	BOSTON					
SPRINGSIDE REHABILITATION AND SKILLED CARE CENTER	PITTSFIELD					
ST CAMILLUS HEALTH CENTER	NORTHBRIDGE					
ST FRANCIS REHABILITATION & NURSING CENTER	WORCESTER					
ST JOSEPH MANOR HEALTH CARE INC	BROCKTON	\bigcirc				
ST JOSEPH REHAB & NURSING CARE CENTER	BOSTON	\bigcirc				

ST MARY HEALTH CARE CENTER	WORCESTER					
ST PATRICK'S MANOR	FRAMINGHAM	Ŏ	Ŏ			
STERLING VILLAGE	STERLING	<u> </u>	Ŏ			Ŏ
STONE REHABILITATION AND SENIOR LIVING	NEWTON					
STONEHEDGE HEALTH CARE CENTER	BOSTON					
SUDBURY PINES EXTENDED CARE	SUDBURY					
SUNNY ACRES NURSING HOME	CHELMSFORD		0			
SUTTON HILL CENTER	NORTH ANDOVER					
THOMAS UPHAM HOUSE	MEDFIELD					
TIMBERLYN HEIGHTS NURSING AND REHABILITATION	GREAT BARRINGTON					
TIMOTHY DANIELS HOUSE	HOLLISTON	0				
TOWN AND COUNTRY HEALTH CARE CENTER	LOWELL		\bigcirc	0	0	
TREMONT HEALTH CARE CENTER	WAREHAM	\bigcirc				
TWIN OAKS REHAB AND NURSING	DANVERS					
VERO HEALTH & REHAB OF AMESBURY	AMESBURY	\bigcirc				
VERO HEALTH & REHAB OF HAMPDEN	HAMPDEN			0		
VERO HEALTH & REHAB OF REVERE	REVERE	\bigcirc				
VERO HEALTH & REHAB OF SOUTH HADLEY	SOUTH HADLEY	\bigcirc				
VERO HEALTH & REHAB OF WATERTOWN	WATERTOWN					
VERO HEALTH & REHAB OF WILBRAHAM	WILBRAHAM					
VERO HEALTH & REHAB OF WORCESTER	WORCESTER	\bigcirc				
VICTORIA HAVEN NURSING FACILITY	NORWOOD					
VNA SENIOR LIVING - HIGHLAND AVENUE CAMPUS	SOMERVILLE					
WACHUSETT MANOR	GARDNER	\bigcirc				
WAKEFIELD CENTER	WAKEFIELD					
WALPOLE HEALTHCARE	WALPOLE					
WAREHAM HEALTHCARE	WAREHAM					
WATERVIEW LODGE LLC, REHABILITATION & HEALTHCARE	ASHLAND					
WEBSTER MANOR REHABILITATION & HEALTH CARE CENTER	WEBSTER		\bigcirc		0	
WEBSTER PARK REHABILITATION AND HEALTHCARE CENTER	ROCKLAND		\bigcirc			
WEDGEMERE HEALTHCARE	TAUNTON	\bigcirc				
WEST NEWTON HEALTHCARE	NEWTON	\bigcirc	\bigcirc			
WEST ROXBURY HEALTH & REHABILITATION CENTER	BOSTON					
WEST SIDE HOUSE LTC FACILITY	WORCESTER	\bigcirc	\bigcirc			
WESTBOROUGH HEALTHCARE	WESTBOROUGH	\bigcirc	\bigcirc			
WESTFIELD CENTER	WESTFIELD	\bigcirc	\bigcirc			
WESTFIELD GARDENS NURSING AND REHAB	WESTFIELD	\bigcirc				
WESTFORD HOUSE	WESTFORD	\bigcirc				
WHITTIER BRADFORD TRANSITIONAL CARE UNIT	HAVERHILL	\bigcirc				
WHITTIER WESTBOROUGH TRANSITIONAL CARE UNIT	WESTBOROUGH	\bigcirc	\bigcirc			
WILLIAMSTOWN COMMONS NURSING & REHAB	WILLIAMSTOWN					

WILLIMANSETT CENTER EAST	CHICOPEE	\bigcirc				
WILLIMANSETT CENTER WEST	CHICOPEE			\bigcirc		
WILLOW MANOR	LOWELL			\bigcirc		
WILMINGTON REHAB CENTER	WILMINGTON					
WINCHESTER NURSING CENTER, INC	WINCHESTER		\bigcirc			
WINDEMERE NURSING & REHAB CTR ON MARTHAS VINEYARD	OAK BLUFFS					
WINDSOR NURSING & RETIREMENT HOME	YARMOUTH					
WINGATE AT CHESTNUT HILL	BROOKLINE					
WINGATE AT HARWICH	HARWICH					
WINGATE AT HAVERHILL	HAVERHILL			\bigcirc	\bigcirc	
WINGATE AT NEEDHAM	NEEDHAM				\bigcirc	
WINGATE AT NORTON	NORTON					
WINGATE AT SILVER LAKE	KINGSTON	\bigcirc		\bigcirc		
WOBURN NURSING CENTER, INC	WOBURN	\bigcirc				
WORCESTER REHABILITATION & HEALTH CARE CENTER	WORCESTER					



Massachusetts Department of Public Health COVID-19 Dashboard - Thursday, November 19, 2020 **COVID** Cases in Assisted Living Residences (1/5)

Cumulative data collected as of 11	1/18/2020 8:00am
------------------------------------	------------------

Facility	County	Maximum Capacity	Number of Confirmed Cases*
Adelaide of Newton Centre	Middlesex County	61	11-30
All American Assisted Living at Hanson	Plymouth County	96	> 30
All American Assisted Living at Raynham	Bristol County	112	11-30
All American Assisted Living at Wareham	Plymouth County	112	1-10
All American Assisted Living at Wrentham	Norfolk County	122	11-30
Allerton House at Central Park	Norfolk County	109	1-10
Allerton House at Harbor Park	Plymouth County	78	1-10
Allerton House at Proprietors Green	Plymouth County	110	1-10
Allerton House at The Village at Duxbury	Plymouth County	36	11-30
American Inn at Sawmill Park	Hampden County	18	0
Armbrook Assisted Living	Hampden County	84	> 30
Artis Senior Living of Lexington	Middlesex County	72	0
Artis Senior Living of Reading	Middlesex County	64	1-10
Artisan at Hudson	Middlesex County	100	0
Ashland Farms at North Andover	Essex County	101	1-10
Assisted Living Center of Salisbury	Essex County	30	0
Atria Draper Place	Worcester County	70	1-10
Atria Fairhaven	Bristol County	91	11-30
Atria Longmeadow Place	Middlesex County	114	11-30
Atria Maplewood Place	Middlesex County	105	1-10
Atria Marina Place	Norfolk County	130	1-10
Atria Marland Place	Essex County	136	> 30
Atria Merrimack Place	Essex County	139	11-30
Atria Woodbriar Park	Barnstable County	108	0
Atria Woodbriar Place	Barnstable County	149	1-10
Atrium at Cardinal Drive	Hampden County	56	1-10
Atrium at Drum Hill	Middlesex County	56	0
Atrium at Faxon Woods	Norfolk County	60	11-30
Atrium at Veronica Drive	Essex County	62	11-30
Autumn Glen at Dartmouth	Bristol County	87	11-30

Facility	County	Maximum Capacity	Number of Confirmed Cases*
Avita of Needham	Norfolk County	70	11-30
Avita of Newburyport	Essex County	76	0
Bayberry at Emerald Court	Middlesex County	119	1-10
Benchmark Senior Living at Clapboardtree	Norfolk County	115	11-30
Benchmark Senior Living at Forge Hill	Norfolk County	109	> 30
Benchmark Senior Living at Robbins Brook	Middlesex County	89	11-30
Benchmark Senior Living at The Commons in Lincoln	Middlesex County	81	11-30
Benchmark Senior Living at Woburn	Middlesex County	97	11-30
Bertram House of Swampscott	Essex County	70	1-10
Bethany Homes - Merrivista	Essex County	33	0
Billerica Crossings	Middlesex County	78	1-10
Blaire House at Tewksbury Assisted Living	Middlesex County	35	1-10
Blaire House of Milford	Worcester County	50	11-30
Bridges by EPOCH at Andover	Essex County	72	1-10
Bridges by EPOCH at Hingham	Plymouth County	54	1-10
Bridges by EPOCH at Mashpee	Barnstable County	60	0
Bridges by EPOCH at Pembroke	Plymouth County	54	11-30
Bridges by EPOCH at Sudbury	Middlesex County	54	> 30
Bridges by EPOCH at Westford	Middlesex County	56	11-30
Bridges by EPOCH at Westwood	Norfolk County	72	11-30
Brigham House	Middlesex County	62	1-10
Brightview Arlington	Middlesex County	93	11-30
Brightview Canton	Norfolk County	69	11-30
Brightview Concord River	Middlesex County	93	11-30
Brightview Danvers	Essex County	84	11-30
Brightview of North Andover	Essex County	123	> 30
Brightview Wakefield	Middlesex County	117	> 30
Broadview	Worcester County	63	11-30
Brookdale Attleboro	Bristol County	151	1-10
Brookdale Cape Cod	Barnstable County	118	11-30

Data Source: Self-Reported Data from ALRs to Office of Elder Affairs; * Includes staff and residents; Note: This list includes all Assisted Living Residences and their reported COVID-19 cases to date (staff and residents). The number of cases for a facility relies on the amount of testing conducted; facilities not included on this may have COVID-19 cases that have not yet been identified. Some facilities have tested some or all residents only; some have also tested staff. A low number of cases may reflect that not all residents and staff have not been tested, not necessarily low prevalence 90



Massachusetts Department of Public Health COVID-19 Dashboard -COVID Cases in Assisted Living Residences (2/5)

Thursday, November 19, 2020

Cumulative data collected as of 11/18/2020 8:00am

Facility	County	Maximum Capacity	Number of Confirmed Cases*	Facility
Brookdale Cushing Park	Middlesex County	116	11-30	Davis Manor
Brookdale Eddy Pond East	Worcester County	80	1-10	Decatur House
Brookdale Eddy Pond West	Worcester County	111	11-30	Du Charme Estates Ltd.
Brookdale Quincy Bay	Norfolk County	150	1-10	Duxbury House at The Villa
Brookside at Regency	Barnstable County	31	0	East Village Place
Cadbury Commons	Middlesex County	80	> 30	Edelweiss Village
Cambridge Homes	Middlesex County	44	1-10	Elizabeth Calsey House
Cape Cod Senior Residences at Pocasset	Barnstable County	60	11-30	Elizabeth Calsey House at L
Carmel Terrace	Middlesex County	76	1-10	Evans Park at Newton Corn
Carriage House at Lee's Farm	Middlesex County	63	11-30	Fenno House
Cedarbrook Village	Hampshire County	97	1-10	Fieldstone at The Overlook
Chelmsford Crossings	Middlesex County	74	1-10	Florence & Chafetz Home for
Chestnut Knoll at Glenmeadow	Hampden County	34	1-10	Forestdale Park Assisted Liv
Chestnut Park at Cleveland Circle	Suffolk County	88	11-30	Gabriel House of Fall River
Christopher Heights of Attleboro	Bristol County	81	11-30	Gardens at Newbury Court
Christopher Heights of Belchertown	Hampshire County	95	1-10	Gery & Emil Eisenberg Resid
Christopher Heights of Marlborough	Middlesex County	95	1-10	Giving Tree Senior Living LL
Christopher Heights of Northampton	Hampshire County	97	0	Glen at Grove Manor
Christopher Heights of Webster	Worcester County	83	0	Goddard House
Christopher Heights of Worcester	Worcester County	80	11-30	Golden Pond Assisted Livin
Clifton Assisted Living Community	Bristol County	66	1-10	Grace Morgan House
Cohen Florence Levine Estates	Suffolk County	69	1-10	Grove Manor Estates
Coleman House	Worcester County	22	11-30	Hampton Suites at Southga
Compass on the Bay	Suffolk County	55	> 30	Harbor Point at Centerville
Concord Park	Middlesex County	86	1-10	Harriett and Ralph Kaplan E
Connemara Senior Living Campello	Plymouth County	109	1-10	Haverhill Crossings
Corcoran House	Worcester County	42	0	Hearthstone at Choate
Cornerstone at Canton	Norfolk County	92	11-30	Hearthstone at New Horizo
Cornerstone at Milford	Worcester County	90	11-30	Heights Crossing
Country Club Heights	Middlesex County	107	> 30	Henrietta Brewer House

Facility	County	Maximum Capacity	Number of Confirmed Cases*
Davis Manor	Worcester County	11	0
Decatur House	Barnstable County	28	0
Du Charme Estates Ltd.	Worcester County	18	1-10
Duxbury House at The Village Memory Care Residence	Plymouth County	24	0
East Village Place	Hampden County	77	11-30
Edelweiss Village	Suffolk County	65	1-10
Elizabeth Calsey House	Essex County	14	1-10
Elizabeth Calsey House at Lions Mouth Road	Essex County	26	11-30
Evans Park at Newton Corner	Middlesex County	115	1-10
Fenno House	Norfolk County	53	0
Fieldstone at The Overlook	Worcester County	17	0
Florence & Chafetz Home for Specialized Care	Suffolk County	36	1-10
Forestdale Park Assisted Living	Middlesex County	59	11-30
Gabriel House of Fall River	Bristol County	110	1-10
Gardens at Newbury Court	Middlesex County	29	1-10
Gery & Emil Eisenberg Residence	Worcester County	80	> 30
Giving Tree Senior Living LLC	Middlesex County	54	0
Glen at Grove Manor	Norfolk County	20	1-10
Goddard House	Norfolk County	119	11-30
Golden Pond Assisted Living	Middlesex County	209	> 30
Grace Morgan House	Essex County	26	0
Grove Manor Estates	Norfolk County	70	> 30
Hampton Suites at Southgate	Worcester County	117	1-10
Harbor Point at Centerville	Barnstable County	68	11-30
Harriett and Ralph Kaplan Estates	Essex County	133	> 30
Haverhill Crossings	Essex County	109	11-30
Hearthstone at Choate	Middlesex County	25	11-30
Hearthstone at New Horizons	Middlesex County	45	> 30
Heights Crossing	Plymouth County	107	> 30
Henrietta Brewer House	Dukes County	14	0

Data Source: Self-Reported Data from ALRs to Office of Elder Affairs; * Includes staff and residents; Note: This list includes all Assisted Living Residences and their reported COVID-19 cases to date (staff and residents). The number of cases for a facility relies on the amount of testing conducted; facilities not included on this may have COVID-19 cases that have not yet been identified. Some facilities have tested some or all residents only; some have also tested staff. A low number of cases may reflect that not all residents and staff have not been tested, not necessarily low prevalence



Massachusetts Department of Public Health COVID-19 Dashboard -**COVID** Cases in Assisted Living Residences (3/5)

Thursday, November 19, 2020

Cumulative data collected as of 11/18/2020 8:00am

Facility	County	Maximum Capacity	Number of Confirmed Cases*	Facility	County	Maximum Capacity
Heritage at Falmouth	Barnstable County	56	1-10	New Horizons at Choate	Middlesex County	40
Heritage at Framingham	Middlesex County	102	11-30	New Horizons at Marlborough	Middlesex County	200
Heritage Woods	Hampden County	1115	1-10	New Pond Village	Norfolk County	34
Herrick House	Essex County	90	11-30	NewBridge on the Charles	Norfolk County	94
Heywood Wakefield Commons	Worcester County	80	1-10	Notre Dame du Lac	Worcester County	166
John Bertram House	Essex County	27	11-30	Orchard Hill	Middlesex County	80
Keystone Commons	Hampden County	65	11-30	Orchard Valley of Wilbraham	Hampden County	66
Keystone Place at Buzzards Bay	Barnstable County	102	1-10	Pine Hill at Kimball Farms	Berkshire County	74
Landmark at Fall River	Bristol County	91	0	Plymouth Crossings	Plymouth County	70
Landmark at Longwood	Suffolk County	107	11-30	Prospect House	Suffolk County	116
Landmark at Monastery Heights	Hampden County	120	11-30	Providence House	Suffolk County	139
Landmark at Ocean View	Essex County	91	> 30	Putnam Farm at Danvers	Essex County	84
Laurel Ridge	Berkshire County	11	0	River Mills Assisted Living at Chicopee Falls	Hampden County	109
Laurelwood at The Pinehills	Plymouth County	83	1-10	RiverCourt Residences	Middlesex County	66
Laurentide at Mashpee Commons	Barnstable County	82	0	Robbie's Place	Middlesex County	22
Leominster Crossings	Worcester County	82	1-10	Rockridge Retirement Community	Hampshire County	68
Life Care Center of Stoneham	Middlesex County	18	1-10	Rogerson House	Suffolk County	68
Linda Manor Assisted Living	Hampshire County	92	1-10	Rosewood Homestyle Assisted Living	Berkshire County	28
Loomis Lakeside at Reeds Landing	Hampden County	15	11-30	Ruggles Assisted Living	Suffolk County	43
Loomis Village	Hampshire County	21	0	Ruth's House	Hampden County	82
Manor on the Hill	Worcester County	92	1-10	Sarawood	Hampden County	28
Maplewood at Brewster	Barnstable County	153	11-30	Scandinavian Living Center	Middlesex County	40
Maplewood at Mayflower Place	Barnstable County	45	1-10	Seasons of Danvers	Essex County	55
Maplewood at Weston	Middlesex County	130	11-30	Shrewsbury Crossings	Worcester County	74
Marguerite's House	Essex County	106	1-10	Side By Side	Berkshire County	45
Mason Wright Assisted Living	Hampden County	99	> 30	Side by Side Assisted Living Residence Veterans Annex	Berkshire County	20
Methuen Village at Riverwalk Park	Essex County	95	11-30	Springhouse	Suffolk County	85
Mill Hill Residence	Barnstable County	79	1-10	Stafford Hill Assisted Living	Plymouth County	89
Nashoba Park	Middlesex County	73	0	Standish Village at Lower Mills	Suffolk County	108
Neville Place	Middlesex County	73	1-10	Stone Hill at Andover	Essex County	109

Data Source: Self-Reported Data from ALRs to Office of Elder Affairs; * Includes staff and residents; Note: This list includes all Assisted Living Residences and their reported COVID-19 cases to date (staff and residents). The number of cases for a facility relies on the amount of testing conducted; facilities not included on this may have COVID-19 cases that have not yet been identified. Some facilities have tested some or all residents only; some have also tested staff. A low number of cases may reflect that not all residents and staff have not been tested, not necessarily low prevalence

1-10

Number of

Confirmed Cases*

> 1-10 1-10 1-10 1-10 >30 11-30 1-10 1-10 >30 1-10 >30 >30 0 11-30 1-10 1-10 1-10 0 1-10 11-30 0 1-10 1-10 1-10 0 0 11-30 11-30 >30



Massachusetts Department of Public Health COVID-19 Dashboard -COVID Cases in Assisted Living Residences (4/5)

Thursday, November 19, 2020

Cumulative data collected as of 11/18/2020 8:00am

Facility	County	Maximum Capacity	Number of Confirmed Cases*	Facility	County	Maximum Capacity	Number of Confirmed Cases*
Stonebridge at Burlington	Middlesex County	119	1-10	The Elms at Briarwood	Worcester County	34	0
Sugar Hill	Berkshire County	49	0	The Enclave of Franklin	Norfolk County	96	1-10
Sunny Acres - Legacy Care	Middlesex County	12	1-10	The Evergreens	Worcester County	12	1-10
Sunrise at Gardner Park	Essex County	62	1-10	The Falls at Cordingly Dam	Middlesex County	93	> 30
Sunrise of Arlington	Middlesex County	95	> 30	The Gables at Winchester	Middlesex County	141	1-10
Sunrise of Braintree	Norfolk County	79	11-30	The Gables of Fitchburg	Worcester County	70	1-10
Sunrise of Burlington	Middlesex County	126	11-30	The Inn at Silver Lake	Plymouth County	93	11-30
Sunrise of Cohasset	Norfolk County	79	11-30	The Landing at Laurel Lake	Berkshire County	80	0
Sunrise of Leominster	Worcester County	85	11-30	The Linden at Danvers	Essex County	116	1-10
Sunrise of Lynnfield	Essex County	94	11-30	The Linden at Dedham	Norfolk County	113	1-10
Sunrise of Norwood	Norfolk County	88	11-30	The Parc at Harbor View Senior Living	Suffolk County	73	1-10
Sunrise of Plymouth Beach	Plymouth County	102	1-10	The Reserve at East Longmeadow	Hampden County	126	1-10
Sunrise of Wayland	Middlesex County	74	11-30	The Residence at Cedar Dell	Bristol County	80	1-10
Sunrise of Weston	Middlesex County	34	1-10	The Residence at Five Corners	Bristol County	90	11-30
Susan Bailis Assisted Living Community	Suffolk County	136	1-10	The Residence at Freeman Lake	Middlesex County	85	1-10
Swan Brook	Bristol County	29	1-10	The Residence at Melrose Station	Middlesex County	92	1-10
Tatnuck Park at Worcester	Worcester County	83	1-10	The Residence at Orchard Grove	Worcester County	60	1-10
The Arbors at Amherst	Hampshire County	86	1-10	The Residence at Pearl Street	Middlesex County	89	> 30
The Arbors at Chicopee	Hampden County	92	0	The Residence at Penniman Hill	Plymouth County	92	1-10
The Arbors at Dracut	Middlesex County	84	11-30	The Residence at Riverbend	Essex County	83	1-10
The Arbors at Greenfield	Franklin County	76	0	The Residence at Valley Farm	Middlesex County	82	11-30
The Arbors at Stoneham	Middlesex County	89	11-30	The Residence at Vinnin Square	Essex County	88	11-30
The Arbors at Stoughton	Norfolk County	91	> 30	The Residence at Watertown Square	Middlesex County	95	1-10
The Arbors at Taunton	Bristol County	87	> 30	The Residences at Sherburne Commons	Nantucket County	54	0
The Arbors at Westfield	Hampden County	90	11-30	The Rubin Home Assisted Living	Essex County	16	1-10
The Assisted Living Residences at Hancock Park	Norfolk County	42	0	The Saab Residence	Middlesex County	62	11-30
The Branches of Framingham	Middlesex County	104	1-10	The Wellington at Springfield	Hampden County	108	1-10
The Branches of Marlboro	Middlesex County	104	11-30	The Woodlands Inn at Edgewood	Essex County	40	1-10
The Branches of North Attleboro	Bristol County	104	11-30	Thirwood Place	Barnstable County	95	0
The Cottages at Dartmouth Village	Bristol County	94	11-30	Traditions of Dedham	Norfolk County	96	0

Data Source: Self-Reported Data from ALRs to Office of Elder Affairs; * Includes staff and residents; Note: This list includes all Assisted Living Residences and their reported COVID-19 cases to date (staff and residents). The number of cases for a facility relies on the amount of testing conducted; facilities not included on this may have COVID-19 cases that have not yet been identified. Some facilities have tested some or all residents only; some have also tested staff. A low number of cases may reflect that not all residents and staff have not been tested, not necessarily low prevalence



Massachusetts Department of Public Health COVID-19 Dashboard - Thursday, November 19, 2020 COVID Cases in Assisted Living Residences (5/5) Cumulative data collected as of 11/18/2020 8:00am

Facility	County	Maximum Capacity	Number of Confirmed Cases*
Traditions of Wayland	Middlesex County	81	11-30
Victorian Health of Chatham	Barnstable County	40	0
Village at Willow Crossings	Bristol County	118	> 30
Visiting Nurse Assisted Living	Middlesex County	97	1-10
Waltham Crossings	Middlesex County	112	> 30
Waterstone at Wellesley	Norfolk County	52	1-10
Whaler's Cove	Bristol County	130	1-10
Whitcomb House	Worcester County	87	0
White Oak Cottages	Norfolk County	24	1-10
Whitney Place at Natick	Middlesex County	106	11-30
Whitney Place at Northborough	Worcester County	83	11-30
Whitney Place at Northbridge	Worcester County	30	1-10
Whitney Place at Sharon	Norfolk County	91	11-30
Whitney Place at Westborough	Worcester County	85	1-10
Whitney Suites at Westborough	Worcester County	43	1-10
Winchester Mount Vernon House	Middlesex County	17	0
Windrose at Weymouth	Norfolk County	53	11-30
Windrose at Woburn	Middlesex County	33	11-30
Windsor Place of Wilmington	Middlesex County	101	11-30
Wingate Residences at Boylston Place	Norfolk County	48	1-10
Wingate Residences at Haverhill	Essex County	69	11-30
Wingate Residences at Melbourne	Berkshire County	124	0
Wingate Residences at Needham	Norfolk County	101	> 30
Wingate Residences at Norton	Bristol County	82	1-10
Winter Valley Residences	Norfolk County	17	0
Wood Haven Senior Living	Middlesex County	58	11-30
Woodlands at Pleasant Bay	Barnstable County	59	0
Youville House Assisted Living Residence, Inc.	Middlesex County	143	11-30
Youville Place	Middlesex County	101	> 30
Zelma Lacey House	Suffolk County	83	1-10

Data Source: Self-Reported Data from ALRs to Office of Elder Affairs; * Includes staff and residents; Note: This list includes all Assisted Living Residences and their reported COVID-19 cases to date (staff and residents). The number of cases for a facility relies on the amount of testing conducted; facilities not included on this may have COVID-19 cases that have not yet been identified. Some facilities have tested some or all residents only; some have also tested staff. A low number of cases may reflect that not all residents and staff have not been tested, not necessarily low prevalence



Massachusetts Department of Public Health COVID-19 Dashboard - Thursday, November 19, 2020 **PPE Distribution by Recipient Type and Geography**

Cumulative PPE distribution as of 11/17/2020 at 3:00pm

	Entity	N95s/KN95s	Masks	Gloves	Gowns	Ventilators
	Community health center	75,090	107,450	103,600	21,249	0
	EMS (Private)	38,500	47,900	65,600	3,548	0
PPE Distribution	Hospital	253,020	234,400	331,600	58,446	679
Summary - By	Local BOH	17,085	60,700	96,000	2,436	0
••••	Local Municipalities (e.g. Fire, Police, Public EMS)	1,179,233	474,646	1,696,635	165,522	0
Entity Type	Nursing home/Senior living	414,430	963,050	1,381,800	199,374	0
	Other (e.g. home and pediatric care)	9,015,152	9,973,573	3,983,209	218,261	0
	Public safety (30-day supply)	167,325	0	0	0	0
	State agency	2,745,815	1,485,236	3,707,797	122,756	0
	Total distributions	13,905,650	13,346,955	11,366,241	791,592	679
	Central Massachusetts	1,488,929	1,393,867	1,132,102	98,459	83
	Metro Boston	472,251	502,400	873,490	54,111	204
PPE Distribution	Metro West	2,699,645	2,171,332	1,618,902	203,331	136
	Northeastern Massachusetts	1,777,026	1,692,213	885,532	60,970	117
Summary - By	Southeastern Massachusetts	1,818,575	1,938,635	1,878,556	161,474	79
Region	State agency	4,139,492	3,962,891	4,313,330	111,648	0
	Western Massachusetts	1,509,732	1,685,617	664,329	101,599	60
	Total distributions	13,905,650	13,346,955	11,366,241	791,592	679

Note: Total distributions include those from DPH and MEMA. Those state agencies which are not linked to specific geographies are tagged as state agencies. The "other" category includes all entities that cannot be classified as one of the 8 entity types.



Massachusetts Department of Public Health COVID-19 Dashboard - Thursday, November 19, 2020 PPE Distribution by Recipient Type and Geography

Cumulative PPE distribution as of 11/17/2020 at 3:00pm

Region	Entity	N95s/KN95s	Masks	Gloves	Gowns	Ventilators	Region	Entity	N95s/KN95s	Masks	Gloves	Gowns	Ventilators
Central	Community health center	10,900	30,350	16,800	3,198	0	Northeastern	Community health center	2,760	3,300	9,000	546	0
Massachusetts	EMS (Private)	3,800	3,300	5,000	900	0	Massachusetts	EMS (Private)	2,000	6,900	10,200	120	0
	Hospital	23,120	13,600	18,200	5,106	83		Hospital	29,730	32,800	11,600	2,242	117
	Local BOH	2,060	9,000	18,000	490	0		Local BOH	2,720	6,000	9,200	80	0
	Local Municipalities (e.g. Fire, Police, Public EMS)	214,290	58,134	261,678	30,254	0		Local Municipalities (e.g. Fire, Police, Public EMS)	155,136	56,708	281,180	15,356	0
	Nursing home/Senior living	57,880	141,000	143,400	26,469	0		Nursing home/Senior living	53,325	128,900	212,600	19,236	0
	Other (e.g. home and pediatric care)	1,160,429	1,134,183	668,624	31,242	0		Other (e.g. home and pediatric care)	1,498,535	1,457,605	351,752	22,990	0
	Public safety (30-day supply)	14,450	0	0	0	0		Public safety (30-day supply)	32,820	0	0	0	0
	State agency	2,000	4,300	400	800	0		State agency	0	0	0	400	0
	Total	1,488,929	1,393,867	1,132,102	98,459	83		Total	1,777,026	1,692,213	885,532	60,970	117
Metro Boston	Community health center	9,960	19,200	22,900	4,230	0	Southeastern	Community health center	12,110	17,400	12,400	735	0
	EMS (Private)	5,000	0	0	0	0	Massachusetts	EMS (Private)	3,860	6,600	12,000	186	0
	Hospital	39,110	45,500	90,900	9,580	204		Hospital	61,240	44,800	71,300	12,240	79
	Local BOH	3,720	1,000	6,000	300	0	-	Local BOH	3,860	15,600	43,600	1,106	0
	Local Municipalities (e.g. Fire, Police, Public EMS)	125,551	29,200	309,336	13,670	0		Local Municipalities (e.g. Fire, Police, Public EMS)	186,732	122,005	431,900	41,652	0
	Nursing home/Senior living	25,890	82,950	74,700	10,666	0		Nursing home/Senior living	99,485	211,850	381,400	38,856	0
	Other (e.g. home and pediatric care)	255,365	323,500	345,254	14,997	0		Other (e.g. home and pediatric care)	1,409,618	1,513,580	894,556	62,959	0
	Public safety (30-day supply)	6,455	0	0	0	0		Public safety (30-day supply)	37,800	0	0	0	0
	State agency	1,200	1,050	24,400	668	0		State agency	3,870	6,800	31,400	3,740	0
	Total	472,251	502,400	873,490	54,111	204		Total	1,818,575	1,938,635	1,878,556	161,474	79
Metro West	Community health center	31,160	18,350	21,500	10,314	0	Western	Community health center	8,200	18,850	21,000	2,226	0
	EMS (Private)	14,440	16,600	4,000	1,240	0	Massachusetts	EMS (Private)	9,400	14,500	34,400	1,102	0
	Hospital	63,420	33,400	139,600	19,274	136		Hospital	36,400	64,300	0	10,004	60
	Local BOH	1,920	17,500	14,200	160	0		Local BOH	2,805	11,600	5,000	300	0
	Local Municipalities (e.g. Fire, Police, Public EMS)	283,641	102,902	225,420	29,608	0		Local Municipalities (e.g. Fire, Police, Public EMS)	213,883	105,697	187,121	34,982	0
	Nursing home/Senior living	120,910	225,200	419,100	68,295	0		Nursing home/Senior living	56,940	173,150	150,600	35,852	0
	Other (e.g. home and pediatric care)	2,137,656	1,749,780	751,082	69,050	0		Other (e.g. home and pediatric care)	1,148,309	1,293,020	261,808	16,783	0
	Public safety (30-day supply)	42,785	0	0	0	0		Public safety (30-day supply)	33,015	0	0	0	0
	State agency	3,713	7,600	44,000	5,390	0		State agency	780	4,500	4,400	350	0
	Total	2,699,645	2,171,332	1,618,902	203,331	136		Total	1,509,732	1,685,617	664,329	101,599	60

Note: Total distributions include those from DPH and MEMA. Those state agencies which are not linked to specific geographies are tagged as state agencies. The "other" category includes all entities that cannot be classified as one of the 8 entity types.



Massachusetts Department of Public Health COVID-19 Dashboard - Thursday, November 19, 2020 PPE Distribution by Recipient Type and Geography

Cumulative PPE distribution as of 11/17/2020 at 3:00pm

Region	Entity	N95s/KN95s	Masks	Gloves	Gowns	Ventilators
State agency	Community health center	0	0	0	0	0
	EMS (Private)	0	0	0	0	0
	Hospital	0	0	0	0	0
	Local BOH	0	0	0	0	0
	Local Municipalities (e.g. Fire, Police, Public EMS)	0	0	0	0	0
	Nursing home/Senior living	0	0	0	0	0
	Other (e.g. home and pediatric care)	1,405,240	2,501,905	710,133	240	0
	Public safety (30-day supply)	0	0	0	0	0
	State agency	2,734,252	1,460,986	3,603,197	111,408	0
	Total	4,139,492	3,962,891	4,313,330	111,648	0
Massachusetts	Community health center	75,090	107,450	103,600	21,249	0
	EMS (Private)	38,500	47,900	65,600	3,548	0
	Hospital	253,020	234,400	331,600	58,446	679
	Local BOH	17,085	60,700	96,000	2,436	0
	Local Municipalities (e.g. Fire, Police, Public EMS)	1,179,233	474,646	1,696,635	165,522	0
	Nursing home/Senior living	414,430	963,050	1,381,800	199,374	0
	Other (e.g. home and pediatric care)	9,015,152	9,973,573	3,983,209	218,261	0
	Public safety (30-day supply)	167,325	0	0	0	0
	State agency	2,745,815	1,485,236	3,707,797	122,756	0
	Total	13,905,650	13,346,955	11,366,241	791,592	679

Note: Total distributions include those from DPH and MEMA. Those state agencies which are not linked to specific geographies are tagged as state agencies. The "other" category includes all entities that cannot be classified as one of the 8 entity types.